

Columbia Tap Trail at Blodgett Period Analyzed: Sunday, December 01, 2019 to Tuesday, December 31, 2019

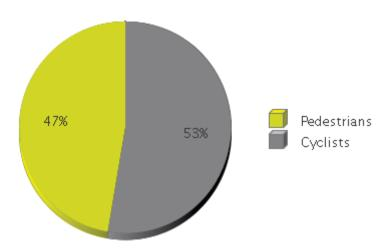






	Total Traffic for the Analyzed	Daily Average	Busiest Day of the Week	Distribution	
	Period			IN	OUT
Pedestrians	1,164	73	Friday	49	51
Cyclists	1,295	81	Sunday	51	49

IN: Northbound **OUT:** Southbound



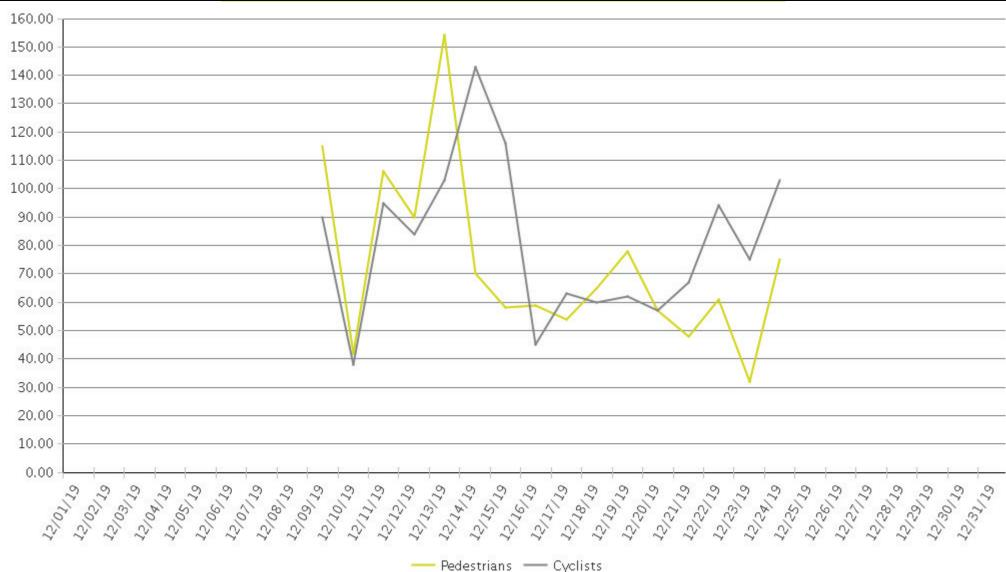
04/30/2020 1 / 4



Columbia Tap Trail at Blodgett



Period Analyzed: Sunday, December 01, 2019 to Tuesday, December 31, 2019

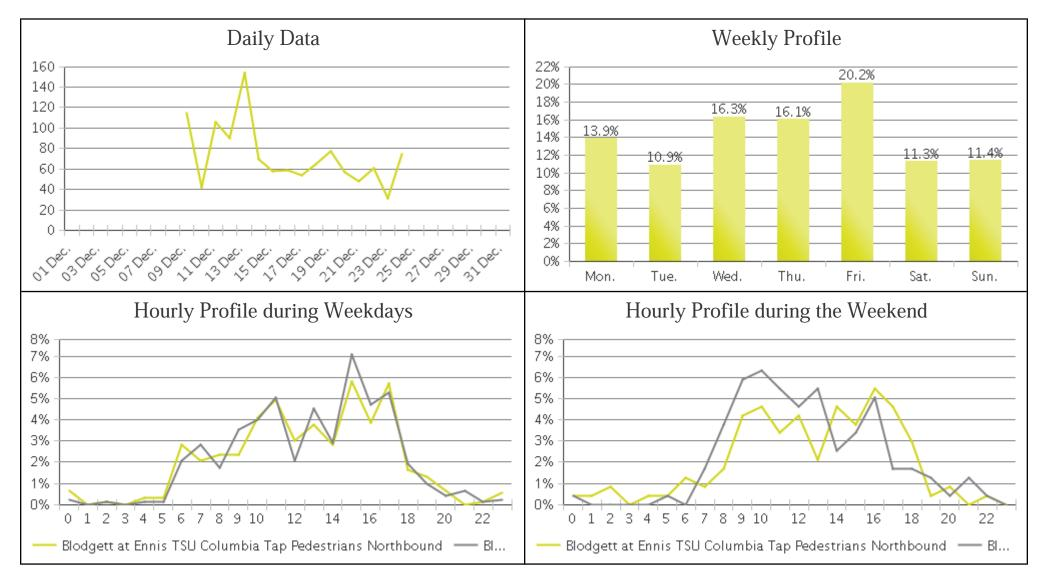




Columbia Tap Trail at Blodgett (Pedestri...

Period Analyzed: Sunday, December 01, 2019 to Tuesday, December 31, 2019







Columbia Tap Trail at Blodgett (Cyclists...

Period Analyzed: Sunday, December 01, 2019 to Tuesday, December 31, 2019



