

White Oak Trail at 34th St

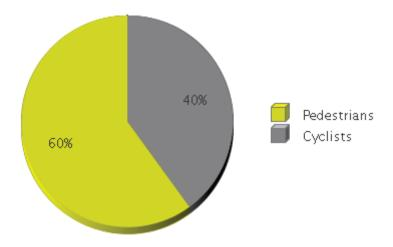
Period Analyzed: Tuesday, October 01, 2019 to Thursday, October 31, 2019







	Total Traffic for the Analyzed Period	Daily Average	Busiest Day of the Week	Distribution	
				IN	OUT
Pedestrians	9,153	295	Sunday	32	68
Cyclists	6,099	197	Sunday	86	14



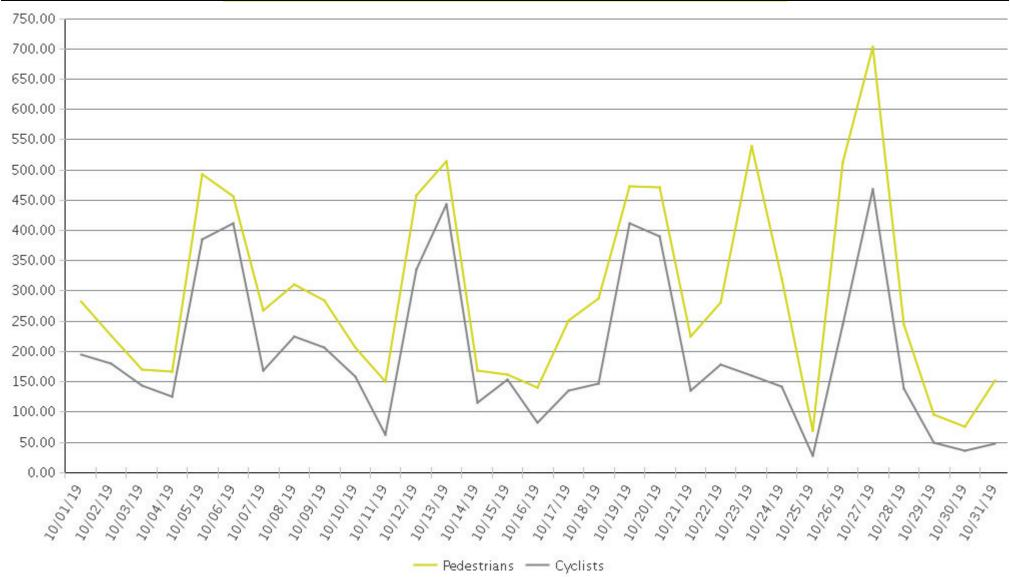
04/30/2020



White Oak Trail at 34th St



Period Analyzed: Tuesday, October 01, 2019 to Thursday, October 31, 2019

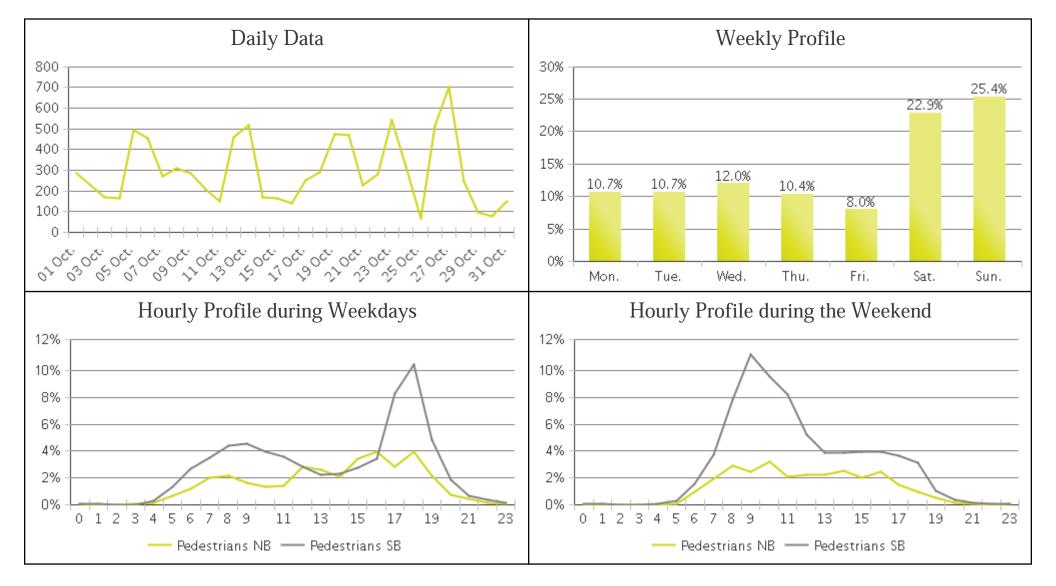




White Oak Trail at 34th St (Pedestrians)



Period Analyzed: Tuesday, October 01, 2019 to Thursday, October 31, 2019





White Oak Trail at 34th St (Cyclists)

Period Analyzed: Tuesday, October 01, 2019 to Thursday, October 31, 2019



