

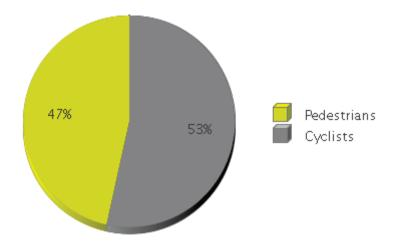
MKT Trail at 5th St (Heights) Period Analyzed: Wednesday, May 01, 2019 to Friday, May 31, 2019







	Total Traffic for the Analyzed Period	Daily Average	Busiest Day of the Week	Distribution	
				IN	OUT
Pedestrians	7,684	512	Sunday	100	0
Cyclists	8,828	589	Sunday	90	10



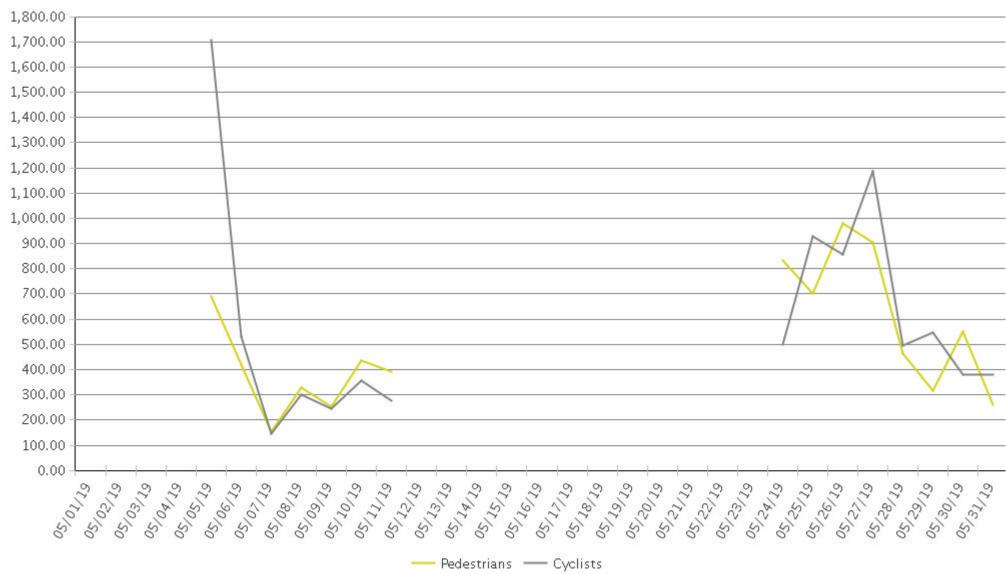
04/30/2020 1 / 4



MKT Trail at 5th St (Heights)



Period Analyzed: Wednesday, May 01, 2019 to Friday, May 31, 2019

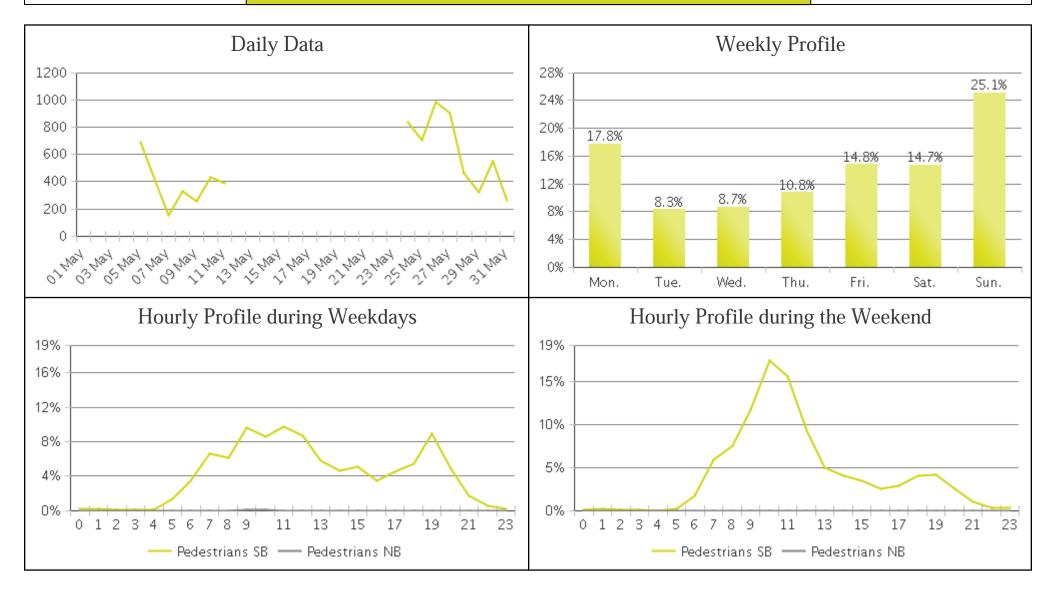




MKT Trail at 5th St (Heights) (Pedestria...

COUNTER PEOPLE. ANALYSING DATA

Period Analyzed: Wednesday, May 01, 2019 to Friday, May 31, 2019





MKT Trail at 5th St (Heights) (Cyclists)

Period Analyzed: Wednesday, May 01, 2019 to Friday, May 31, 2019



