

### BACTERIA IMPLEMENTATION GROUP (BIG)

#### Spring Meeting May 24, 2022





Houston-Galve Area Counc

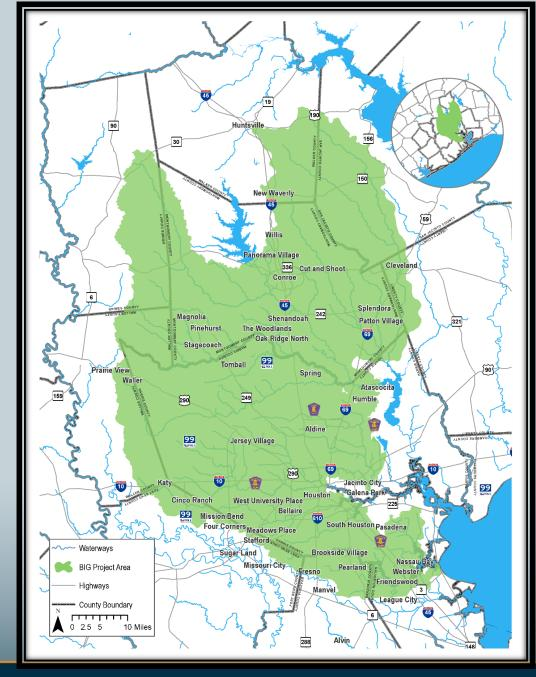


Serving Today • Planning for Tomorrow

### AGENDA

- Call to Order/Introductions
- Quorum Certification
- Review and Approve Changes to the BIG Roster
- Review and Approve Minutes
- Public Comment
- Item One: I-Plan Update
- Item Two: 2021 Annual Report
- Item Three: 2022 Annual Report
- Item Four: TMDL Program Update
- Item Five: Implementation Project Presentations
- Item Six: Other Business

Adjourn

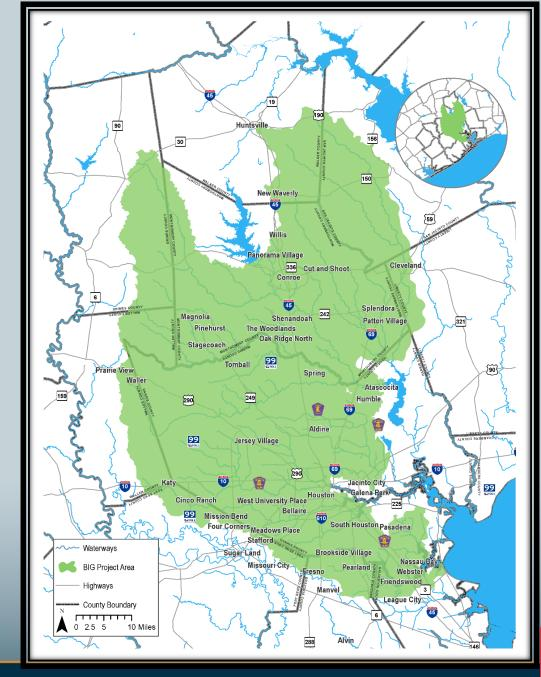




### AGENDA

- Call to Order/Introductions
- Quorum Certification
- Review and Approve Changes to the BIG Roster
- Review and Approve Minutes
- Public Comment
- Item One: I-Plan Update
- Item Two: 2021 Annual Report
- Item Three: 2022 Annual Report
- Item Four: TMDL Program Update
- Item Five: Implementation Project Presentations
- Item Six: Other Business

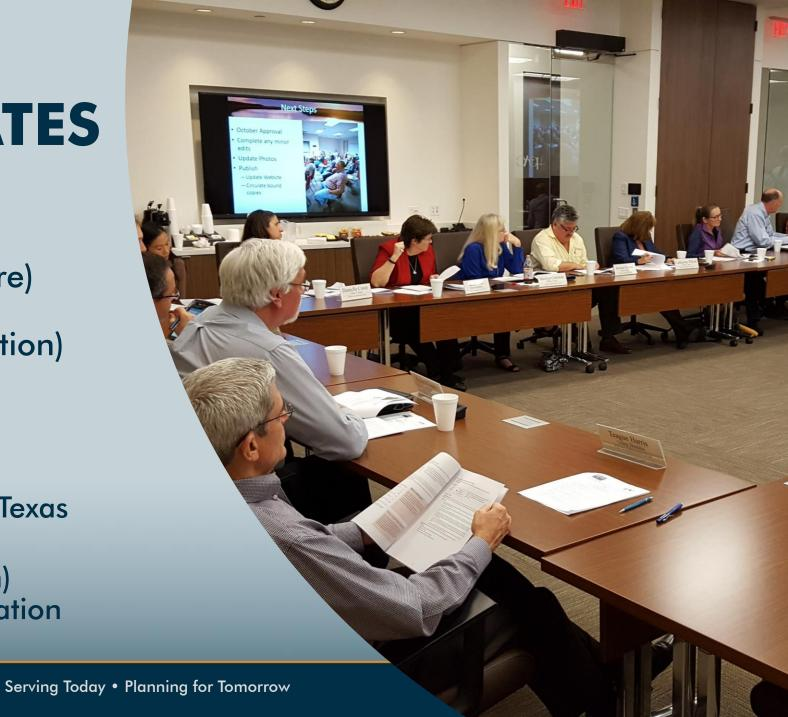
Adjourn



Houston-Galvestor Area Council

# **ROSTER UPDATES**

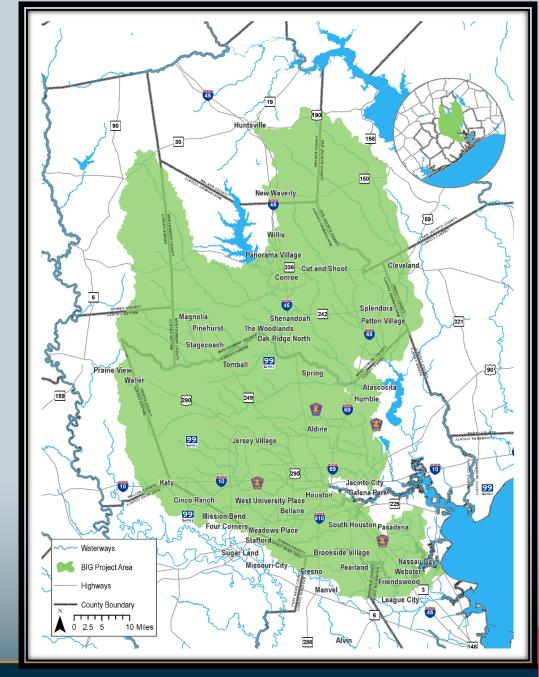
- BIG Membership
  - **Cassidy Ince** (Agriculture) Texas Forest Service
  - Paul Nelson (Conservation) Bayou Preservation Association
- Alternates
  - Mac Martin (Agriculture) Texas Forest Service
  - Rose Sobel (Conservation)
    Bayou Preservation Association



## AGENDA

- Call to Order/Introductions
- Quorum Certification
- Review and Approve Changes to the BIG Roster
- Review and Approve Minutes
- Public Comment
- Item One: I-Plan Update
- Item Two: 2021 Annual Report
- Item Three: 2022 Annual Report
- Item Four: TMDL Program Update
- Item Five: Implementation Project Presentations
- Item Six: Other Business

Adjourn

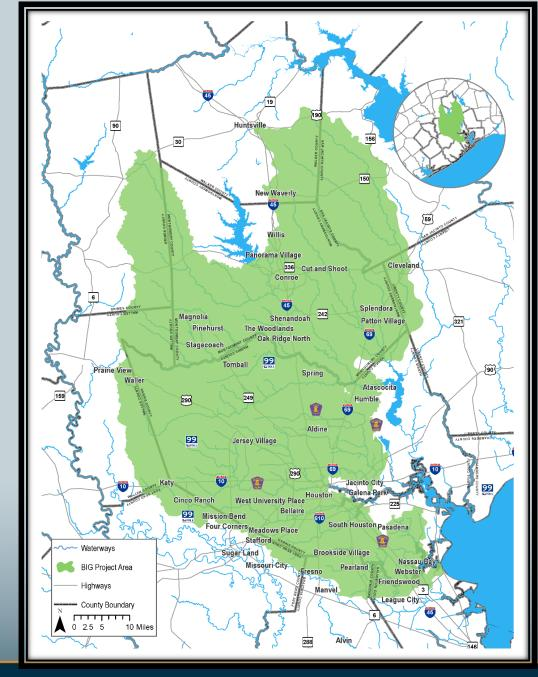


Houston-Galvestor Area Council

## AGENDA

- Call to Order/Introductions
- Quorum Certification
- Review and Approve Changes to the BIG Roster
- Review and Approve Minutes
- Public Comment
- Item One: I-Plan Update
- Item Two: 2021 Annual Report
- Item Three: 2022 Annual Report
- Item Four: TMDL Program Update
- Item Five: Implementation Project Presentations
- Item Six: Other Business

Adjourn



Houston-Galvestor Area Council

# I-Plan Update

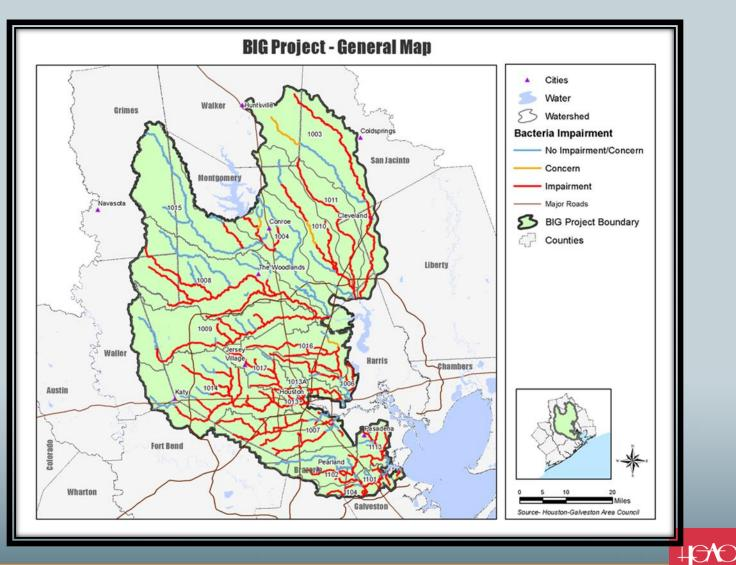
For Total Maximum Daily Loads for Bacteria in the Houston-Galveston Region



h-gac.com

## I-Plan Format

- Essentially the same
- Strategy Summary
- Activity
  - Action
  - Background
  - Metric
  - Milestone
  - Monitoring



Houston-Galves Area Council



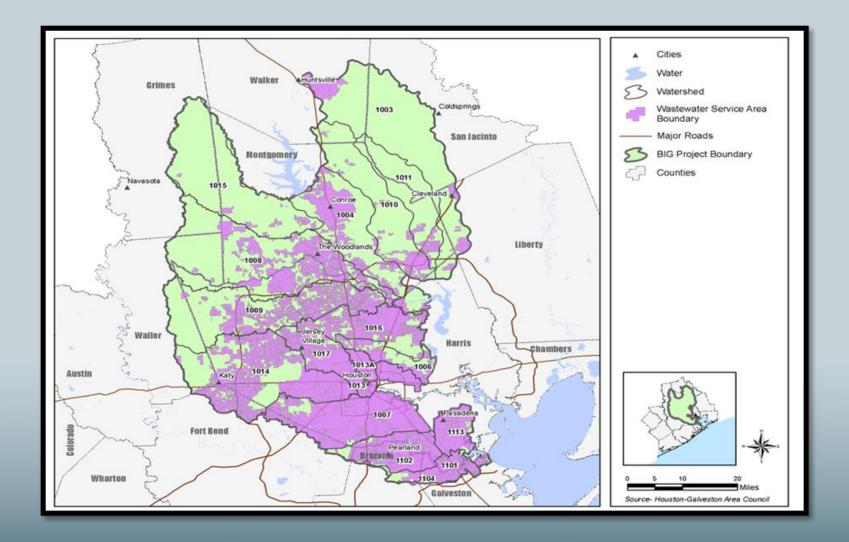
## **1.0 Wastewater Treatment Facilities**

#### Implementation Activities

- 1.1 Encourage More Rigorous Bacteria Monitoring
- 1.2 Continue to Track the Use of More Strict Bacteria Limits within the BIG Project Area
- 1.3 Enhance WWTF Compliance
- 1.4 Track Changes to Improve Design and Operation Criteria for New Plants
- **1.5 Upgrade Facilities**
- 1.6 Consider Regionalization of WWTFs
- 1.7 Use Treated Effluent for Facility Irrigation



### **WWTF Service Area**





h-gac.com

### Discharge Monitoring Report Compliance

	Total Geomean Results Reported from Permittees with Limits in	Samples Exceeding Geomean	Percent Samples Exceeding Geomean	Geomean Percent		Samples Exceeding Grab/ Max	Percent Samples Exceeding Grab/Max	
Year	Permits	Limit	Limit	Compliance	Permits	Limit	Limit	Compliance
2012	2,686	33	1.2	98.8	2,670	166	6.2	93.8
2013	3,905	39	1.0	99.0	3,998	200	5.0	95.0
2014	4,433	38	0.9	99.1	4,594	131	2.9	97.1
2015	4,558	21	0.5	99.5	4,728	182	3.8	96.2
2016	4,636	23	0.5	99.5	4,810	127	2.6	97.4
2017	4,720	31	0.7	99.3	4,904	153	3.1	96.9
2018	4,793	15	0.3	99.7	5,016	115	2.3	97.7
2019	5,060	33	0.7	99.3	5,160	164	3.2	96.8



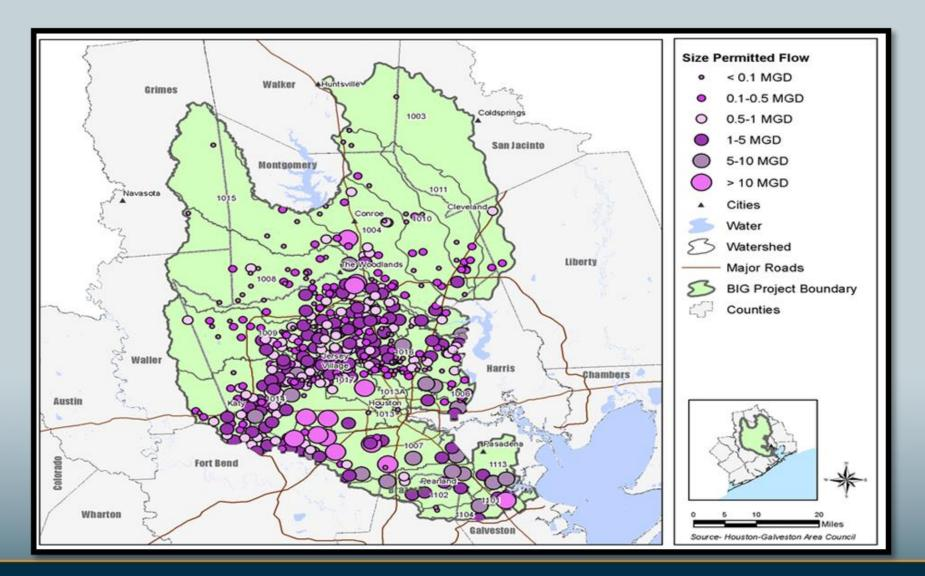
# **WWTFs by Size**

Permitted Flow (MGD)	Number of Domestic WWTF	Percentage of Domestic WWTF	Number of Industrial WWTF	Percentage of Industrial WWTF
0 to less than 0.1	125	24.70%	10	58.82%
0.1 to less than 0.5	136	26.88%	5	29.41%
0.5 to less than 1	113	22.33%	1	5.88%
1 to less than 5	100	19.76%	1	5.88%
5 to less than 10	19	3.75%	_	_
10 or greater	13	2.57%	_	_
Total	506	100.00%	17	100.00%

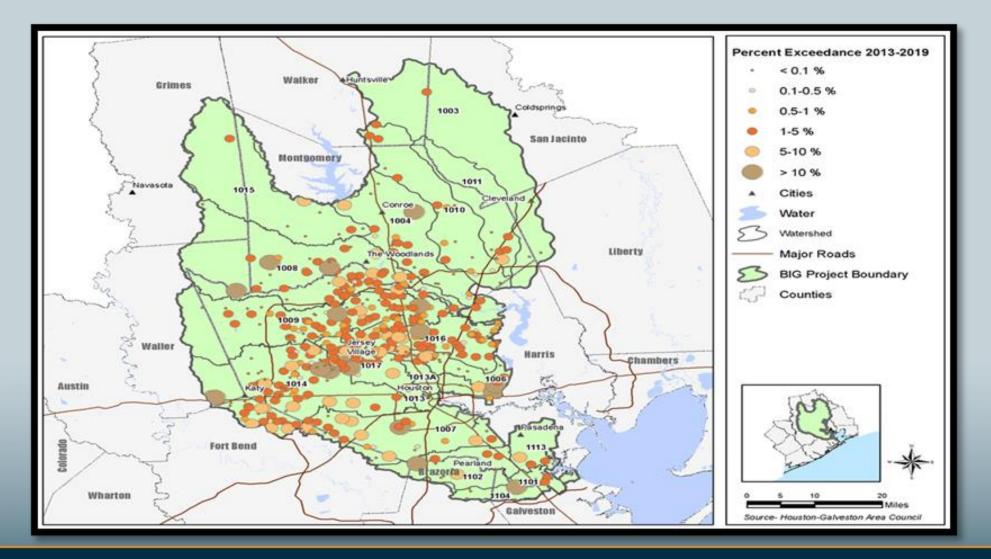


Houston-Galvest Area Council

### **WWTF Permitted Flow**



### **Percent Exceedances**





#### h-gac.com

#### Serving Today • Planning for Tomorrow

### Example 1.3 Enhanced WWTF Compliance

#### Metric

• DMR and Harris County Pollution Control compliance data.

#### Milestone

- Work with WEAT, TRWA, TWUA, and AWBD to identify and work with WWTFs underperforming their peers though targeted education.
- Offer at minimum one WWTF technical workshop per year.

- Programmatic Goal: Number of targeted outreach opportunities.
- Environmental Goal: CRP Analysis, Change in AU impairment status





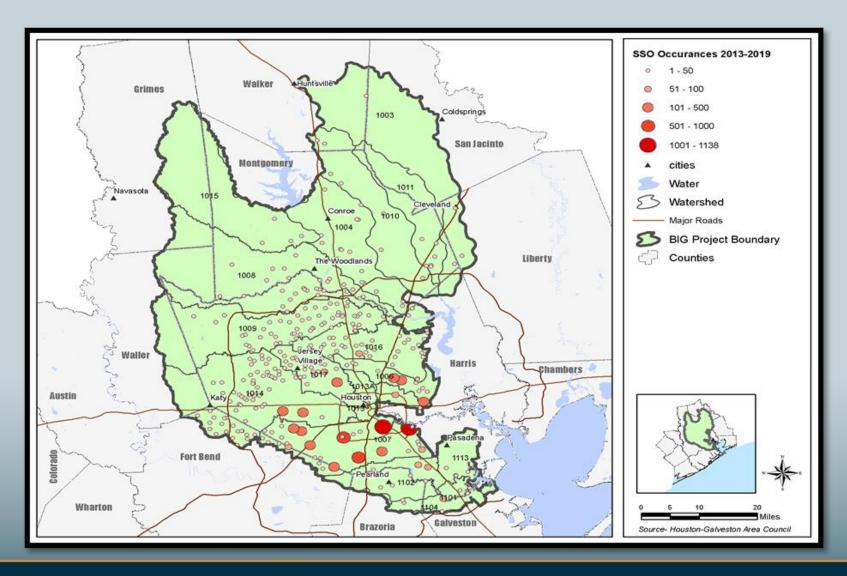
# **2.0 Sanitary Sewer Systems**

#### Implementation Activities

- 2.1 Develop Utility Asset Management Programs for Sanitary Sewer Systems
- 2.2 Address Fats, Oils, Grease and Wipes
- 2.3 Encourage Appropriate Mechanisms to Maintain Function at Lift Stations
- 2.4 Improve Reporting Requirements for Sanitary Sewer Overflows
- 2.5 Strengthen Controls on Subscriber Systems
- 2.6 Penalties for Violations



## **Sanitary Sewer Overflow Occurrences**





#### Serving Today • Planning for Tomorrow

### Example 2.2 Address Fats, Oils, Grease and Wipes

#### Metric

- Assessment of #Fats, Oils, and Grease programs via Municipal Separate Storm Sewer Systems (MS4)
- WWTF technical workshop.

#### Milestone

- # Residents Reach
- #MS4s reporting.
- Offer at minimum one WWTF technical workshop per year.

- Programmatic Goal: Report metric, # workshops provided.
- Environmental Goal: CRP Analysis, Change in AU impairment status





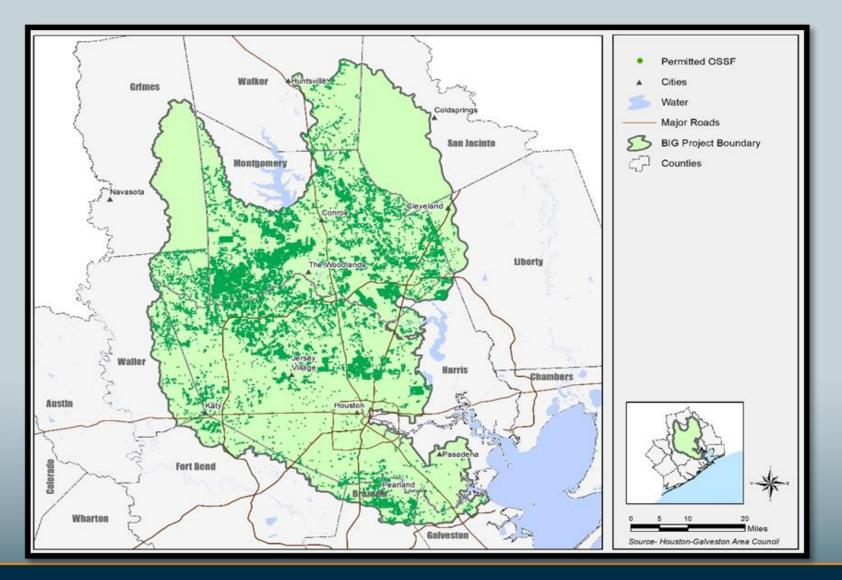
## **3.0 Onsite Sewage Facilities**

#### Implementation Activities:

- 3.1 Identify and Address Failing Systems
- 3.2 Address Inadequate Maintenance of OSSFs
- 3.3 Legislation and Other Regulatory Actions



### **Permitted OSSFs**



Houston-Galvesto Area Council



## Example 3.1 Identify and Address Failing Systems

#### Metric

- Prepare Regional Plan
- Map OSSFs

#### Milestone

- Annual OSSF Map update; San Jacinto and Grimes County data year
  2
- # of OSSFs pumped out, repaired, replaced or abandoned
- Regional Plan in year 3; Implement year 4-10; Reevaluate year 10

- Programmatic Goal: Map revised, #OSSFs pumped out, repaired, replaced or abandoned
- Environmental Goal: CRP Analysis, Change in AU impairment status





### 4.0 Stormwater

Implementation Activities:

- 4.1 Continue Existing Stormwater Programs
- 4.2 Model Best Practices
- 4.3 Encourage Expansion of Stormwater Management Programs

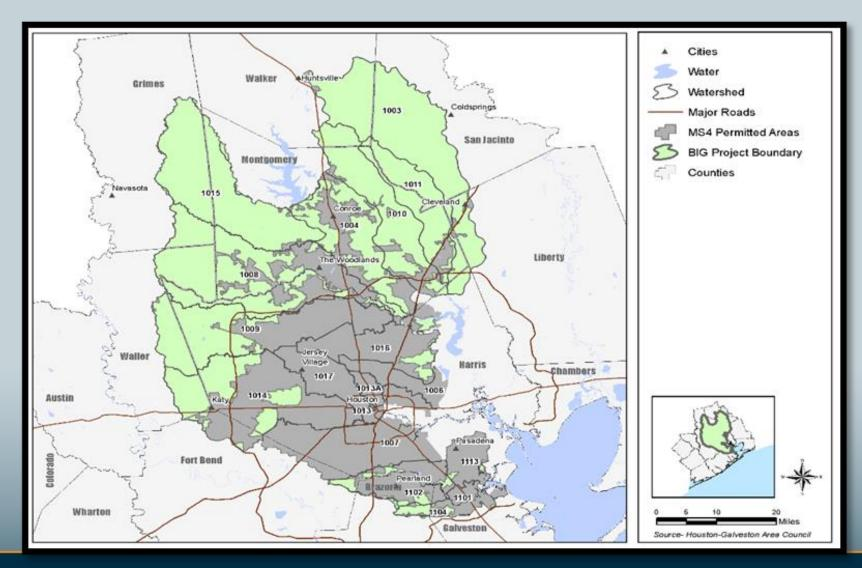
4.4 Promote Recognition Programs for Developments that Voluntarily Incorporate Bacteria Reduction Measures

4.5 Targeted Stormwater Outreach Programs

4.6 Encourage Incentives for Bacteria Reduction Measures



### **Census Designate Urbanized Area**

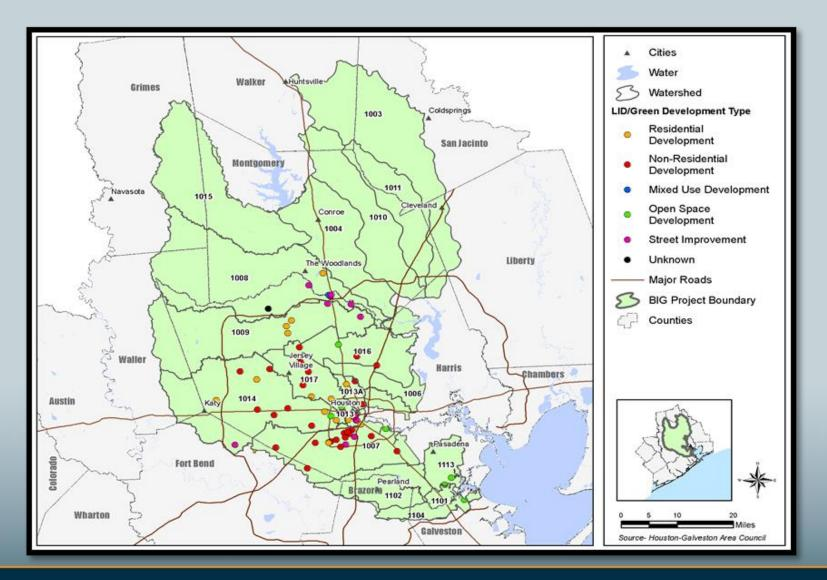


Serving Today • Planning for Tomorrow

Houston-Galvest Area Council



### **Model Practices**





# **Example 4.2 Model Best Practices**

#### Metric

- Update LID/GI tracker
- Water Innovation Strategies of Excellence (WISE) Awards
- Stormwater workshop

#### Milestone

• Annually: Update tracker, WISE awards, Stormwater workshop

- Programmatic Goal: #Attendance at workshops, #WISE award applicants, #LID projects
- Environmental Goal: CRP Analysis, Change in AU impairment status





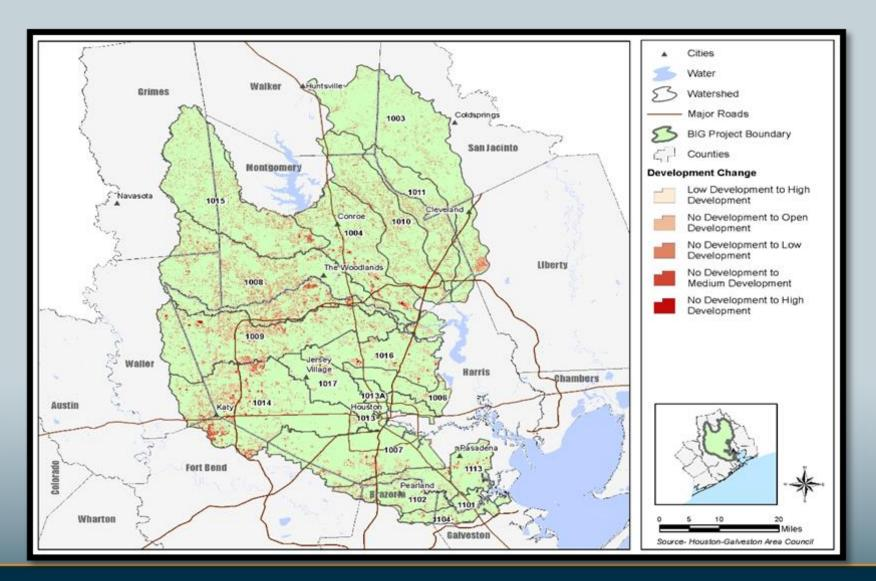
### **5.0 Construction**

#### Implementation Activity:

5.1 Encourage Increased Compliance and Enforcement of Stormwater Management Permits



### **Development Pressure**





#### h-gac.com



### Example 5.1 Encourage Increased Compliance and Enforcement

#### Metric

• Workshops, meetings and events targeting MS4s

#### Milestone

- Offer at minimum one technical workshop per year
- WISE awards once per year

- Programmatic Goal: # attending workshop; #WISE award applicants
- Environmental Goal: CRP Analysis, Change in AU impairment status



# 6.0 Illicit Discharge

#### Implementation Activities:

6.1 Encourage Local Jurisdictions to Detect and Eliminate Illicit Discharges

6.2 Improve Regulation and Enforcement of Illicit Discharges

6.3 Monitor and Control Waste Hauler Activities

6.4 Reduce Boater Wastes (New)





### **Example 6.4 Boater Wastes**


#### Metric

- # Outreach events
- # Pumpout stations

#### Milestone

• Annual report

- Programmatic Goal: # program/actions undertaken, # pumpout facilities, # boaters/marinas
- Environmental Goal: CRP Analysis, Change in AU impairment status





### 7.0 Agriculture, Animal and Silviculture Sources

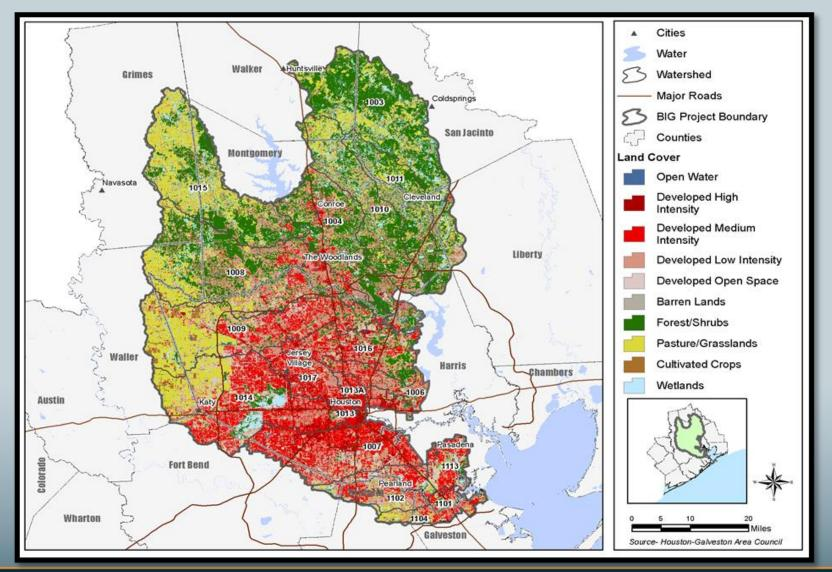
Implementation Activities:

7.1 Promote Increased Participation in Existing Programs for Erosion Control, Nutrient Reduction, and Livestock Management

7.2 Promote the Management of Feral Hog Populations



### Land Cover





h-gac.com

# Feral Hogs by Watershed

Watershed	High Quality	Low Quality	Total
Clear Creek	32,007.07	47,170.61	1,476
Armand Bayou	9,232.50	14,327.57	436
Sims Bayou	5,667.51	29,574.07	556
Brays Bayou	1,675.75	23,677.49	372
Buffalo Bayou	1,754.92	20,993.41	337
Barker Reservoir	34,964.47	26,594.64	1,266
Hunting Bayou	1,775.82	7,019.89	143
White Oak Bayou	1,788.50	27,859.85	433
Addicks Reservoir	32,506.34	31,385.25	1,269
Greens Bayou	31,090.35	57,914.29	1,602



### Example 7.1 Promote Increase Participation in Existing Programs


#### Metric

 Program outreach, BMP projects, Area under program (WQMP, CAP, etc.)

#### Milestone

- Annual workshop
- Annual Report

- Programmatic Goal: Number of outreach/individuals contacted via workshops, events, or one-on-one, Implemented BMPs or area under a program
- Environmental Goal: CRP Analysis, Change in AU impairment status





## 8.0 Residential

#### Implementation Activity:

8.1 Expand Homeowner Education Efforts Throughout the BIG Project Area



### Example 8.1 Expand Homeowner Education

#### Metric

- Track educational programs
- Increase funding

#### Milestone

• Annual Report

- Programmatic Goal: Number of targeted outreach opportunities.
- Environmental Goal: CRP Analysis, Change in AU impairment status



# 9.0 Monitoring and I-Plan Revision

### Implementation Activities:

9.1 Continue to Utilize Ambient Water Quality Monitoring and Data Analysis

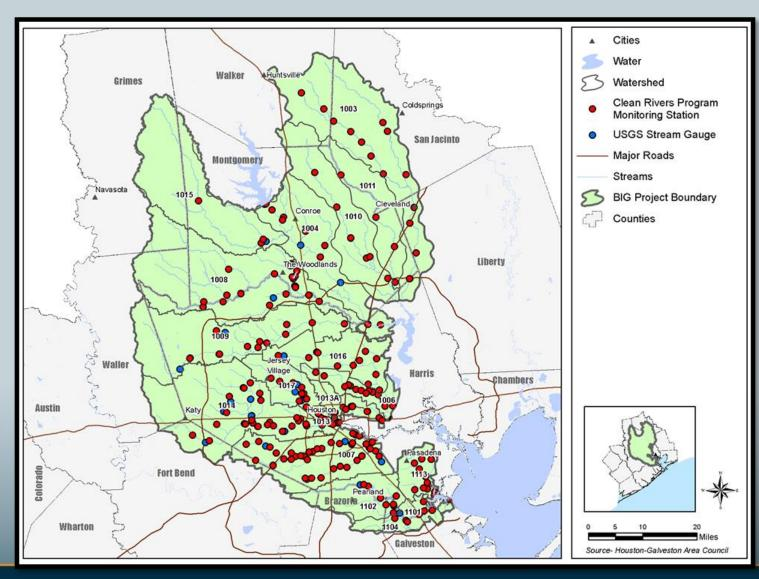
9.2 Conduct and Coordinate Non-Ambient Water Quality Monitoring

9.3 Create and Maintain a Regional Implementation Activity Database

9.4 Assess Monitoring Results and Modify I-Plan



# **Clean Rivers Monitoring Stations**



Serving Today • Planning for Tomorrow

HON

Houston-Galvest Area Council



# Example 9.4 Assess Monitoring Results and Modify I-Plan

#### Metric

 Review of programmatic and environmental data; Review I-Plan for update

### Milestone

• Annual Report

### Monitoring

- Programmatic Goal: Annual report published
- Environmental Goal: CRP Analysis, Change in AU impairment status





# **10.0 Research**

### Implementation Activities:

10.1 Evaluate the Effectiveness of Stormwater Implementation Activities

10.2 Further Evaluate Bacteria Persistence and Regrowth

**10.3 Determine Appropriate Indicators** 

**10.4 Additional Research Topics** 



## Example 10.1 Effectiveness of Stormwater Activities

### Metric

- Completed effectiveness studies
- Milestone
  - Annual report

### Monitoring

- Programmatic Goal: Reported studies
- Environmental Goal: CRP Analysis, Change in AU impairment status





# **11.0 Geographic Priority Framework**

### Implementation Activity:

11.1 Consider recommended criteria when selecting geographic location for projects



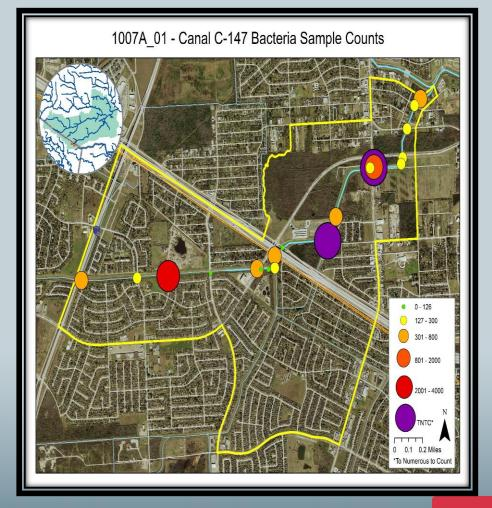
## Example 11.1 Consider Recommended Criteria

### Metric

- Geographic priority criteria in use
- Milestone
  - Annual Report

### Monitoring

- Programmatic Goal: Track use within Annual Report
- Environmental Goal: CRP Analysis, Change in AU impairment status





# **I-Plan Update Timeline**








# AGENDA

- Call to Order/Introductions
- Quorum Certification
- Review and Approve Changes to the BIG Roster
- Review and Approve Minutes
- Public Comment
- Item One: I-Plan Update
- Item Two: 2021 Annual Report
- Item Three: 2022 Annual Report
- Item Four: TMDL Program Update
- Item Five: Implementation Project Presentations
- Item Six: Other Business

Adjourn



Houston-Galveston Area Council

# 2021 Annual Report

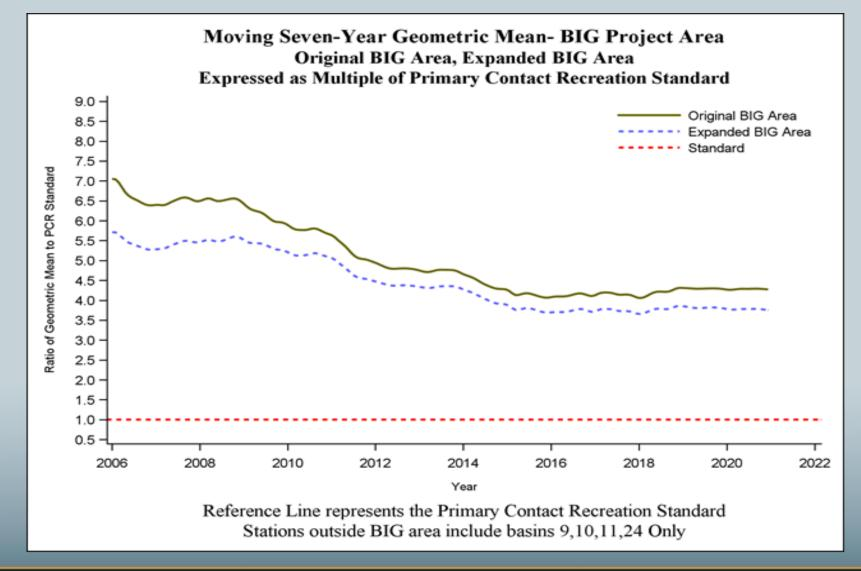
- Calendar Year 2020
- Four Success Stories
- Three BIG Ideas
- Implementation Progress

		14		
h	1		3	
BACTERIA IMP		TATIO	N GROUP	



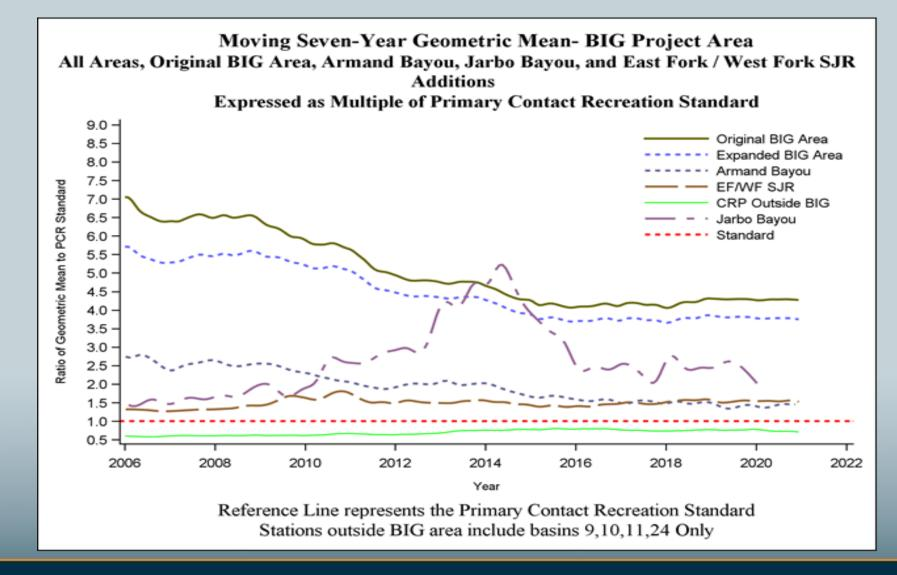


### **Bacteria Trends**





### **Bacteria Trends**



Houston-Galves Area Counci

# **WWTF** in the **BIG** Project Area

WWTF Permittees	Number
Permittees in TCEQ	690
Outfall Layer	
Permittees in EPA	686
Registry	
Permittees Submitting	548
DMR Data (any type)	
Permittees Submitting	528
DMR Bacteria Data	

	Number of
WWTF Type	Permittees
Domestic	510
Industrial	18



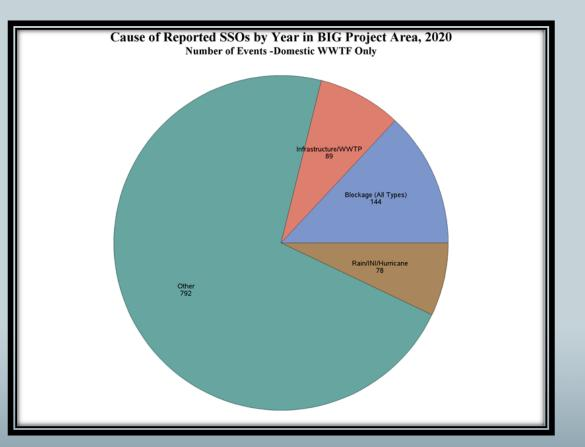
# **Compliance (DMR)**

		Daily
	Geometric	Maximum or
Variable	Mean	<b>Grab Sample</b>
Total Results Reported	3828	3914
Total Exceeding Limit	14	103
Percent Exceedance	0.37	2.63
Compliance	99.63	97.37



# **Sanitary Sewer Overflows**

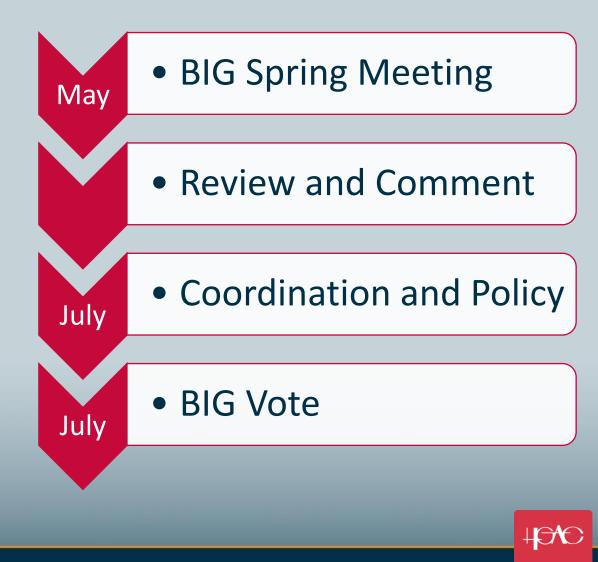
	Number	Estimated Volume
	of	(1000
Reported Cause	Events	<b>Gallons</b> )
Blockage Due To Roots/Rags/Debris	30	184.3
Blockage in Collection System Due To	55	28.3
Fats/Grease		
Blockage in Collection System-Other Cause	59	56.5
Collection System Structural Failure	8	91.9
Human Error	2	0.8
Lift Station Failure	43	171.9
Power Failure	2	16.0
Rain / Inflow / Infiltration	78	390.0
Unknown Cause	790	502.6
WWTP Operation or Equipment Malfunction	36	87.9





# **Annual Report Timeline**



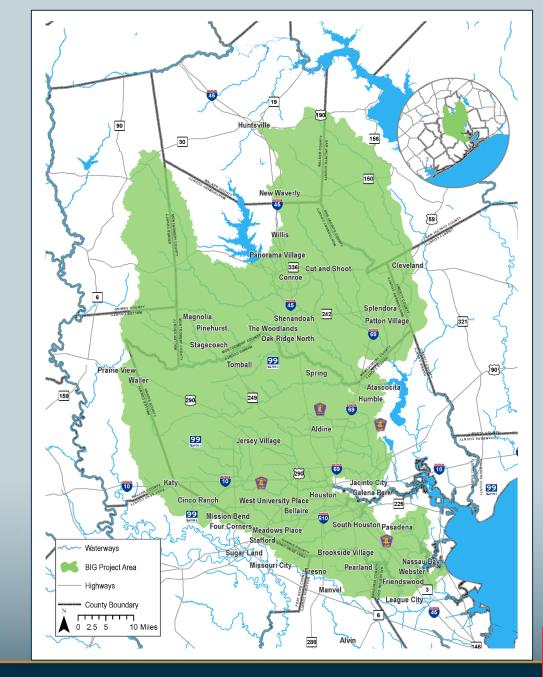


Houston-Galve Area Counc

# AGENDA

- Call to Order/Introductions
- Quorum Certification
- Review and Approve Changes to the BIG Roster
- Review and Approve Minutes
- Public Comment
- Item One: I-Plan Update
- Item Two: 2021 Annual Report
- Item Three: 2022 Annual Report
- Item Four: TMDL Program Update
- Item Five: Implementation Project Presentations
- Item Six: Other Business

Adjourn



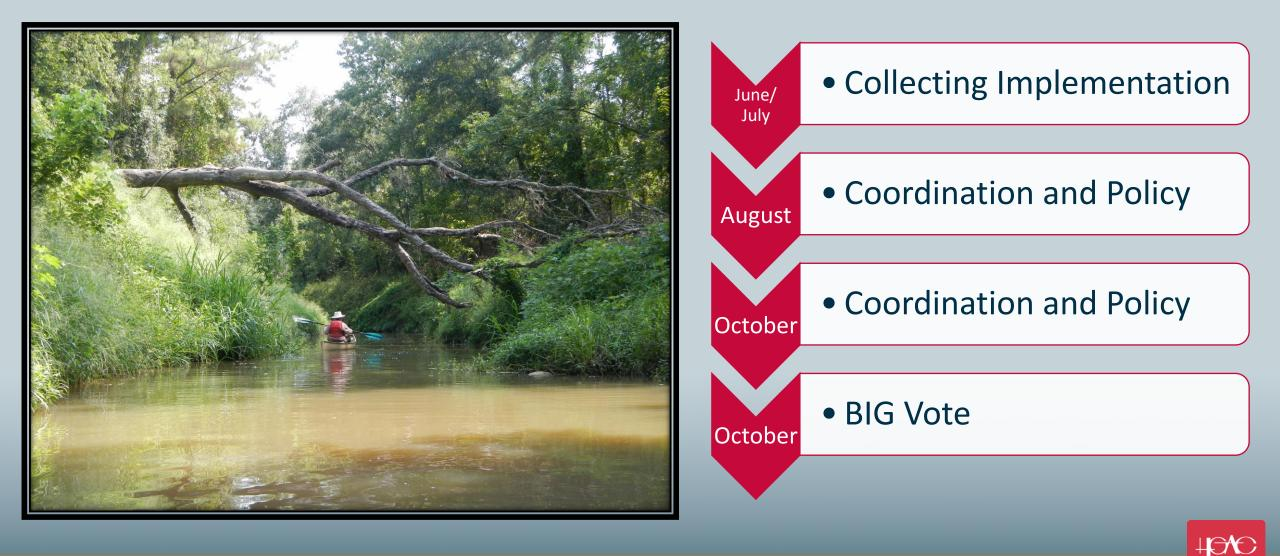


# 2022 Annual Report

- Calendar Year 2021
- Analyzing DMR, SSO, OSSF, etc.
- Collecting Partner Data
  - Imp. Actions
  - Success Stories
- Format



# **Annual Report Timeline**

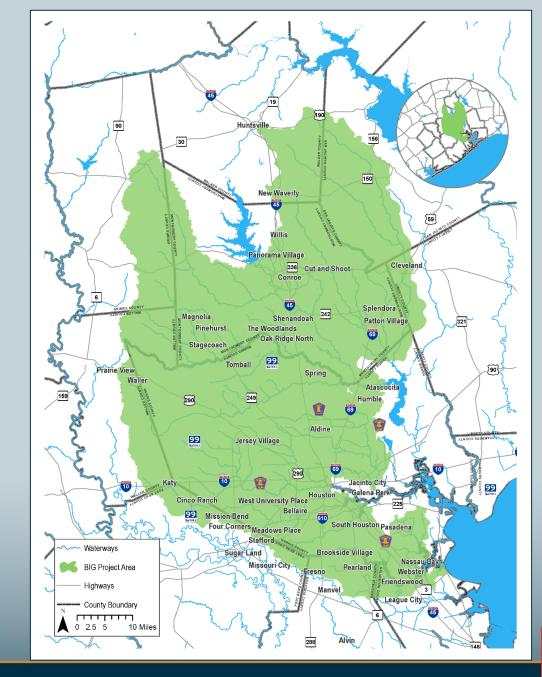


h-gac.com

# AGENDA

- Call to Order/Introductions
- Quorum Certification
- Review and Approve Changes to the BIG Roster
- Review and Approve Minutes
- Public Comment
- Item One: I-Plan Update
- Item Two: 2021 Annual Report
- Item Three: 2022 Annual Report
- Item Four: TMDL Program Update
- Item Five: Implementation Project Presentations
- Item Six: Other Business

Adjourn





touston-Galvestor Area Council

# **TMDL Updates**



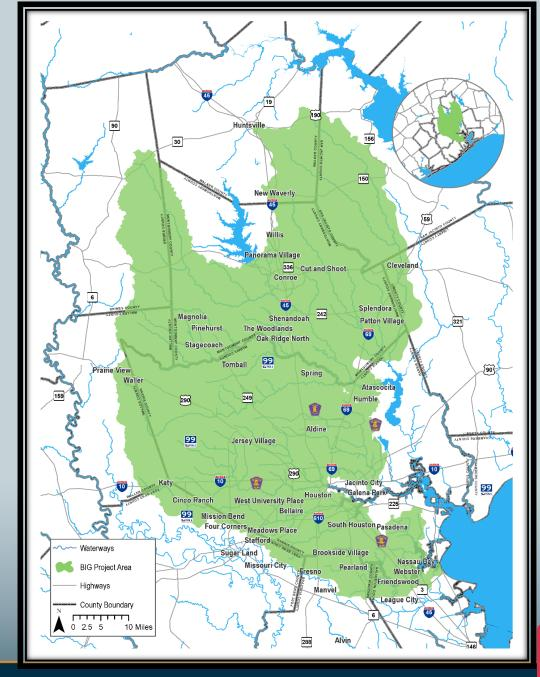
**Mr. Jimmy Millican**, Tarleton State University -

"Status of Addition to Indicator Bacteria TMDLs in the Lake Houston Watershed."



# AGENDA

- Call to Order/Introductions
- Quorum Certification
- Review and Approve Changes to the BIG Roster
- Review and Approve Minutes
- Public Comment
- Item One: I-Plan Update
- Item Two: 2021 Annual Report
- Item Three: 2022 Annual Report
- Item Four: TMDL Program Update
- Item Five: Implementation Project Presentations
- Item Six: Other Business
- Adjourn



Houston-Galvestor Area Council



## Implementation Project Presentations

Demographics within the BIG Project Area – Mr. Pramod Sambidi, H-GAC


### Partner Highlight Texas Forest Service Programs – Ms. Cassidy Ince



# AGENDA

- Call to Order/Introductions
- Quorum Certification
- Review and Approve Changes to the BIG Roster
- Review and Approve Minutes
- Public Comment
- Item One: I-Plan Update
- Item Two: 2021 Annual Report
- Item Three: 2022 Annual Report
- Item Four: TMDL Program Update
- Item Five: Implementation Project Presentations
- Item Six: Other Business

Adjourn



# **Upcoming Meetings and Events**

- June 9, 2022 Big Creek TMDL meeting, Rosenberg, TX
- <u>June 9, 2022</u> Caney Creek TMDL meeting, Sargent, TX
- <u>June 16, 2022</u> Clean Waters Initiative on Outreach
- <u>June 18, 2022</u> Texas Stream Team Training, Pearland, TX
- July 11, 2022 Parks and Natural Areas
- <u>July 26, 2022</u> Bringing Back Main Street
- <u>October 25, 2022</u> BIG Fall Meeting





# **ADJOURN**

#### Steven Johnston

- Steven.johnston@h-gac.com
- **281-681-2579**







