

Columbia Tap Trail at Blodgett

Period Analyzed: Friday, June 01, 2018 to Saturday, June 30, 2018

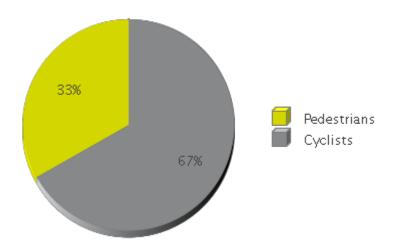






	Total Traffic for the Analyzed Period	Daily Average	Busiest Day of the Week	Distribution	
				IN	OUT
Pedestrians	1,657	55	Tuesday	55	45
Cyclists	3,332	111	Saturday	63	37

IN: Northbound OUT: Southbound

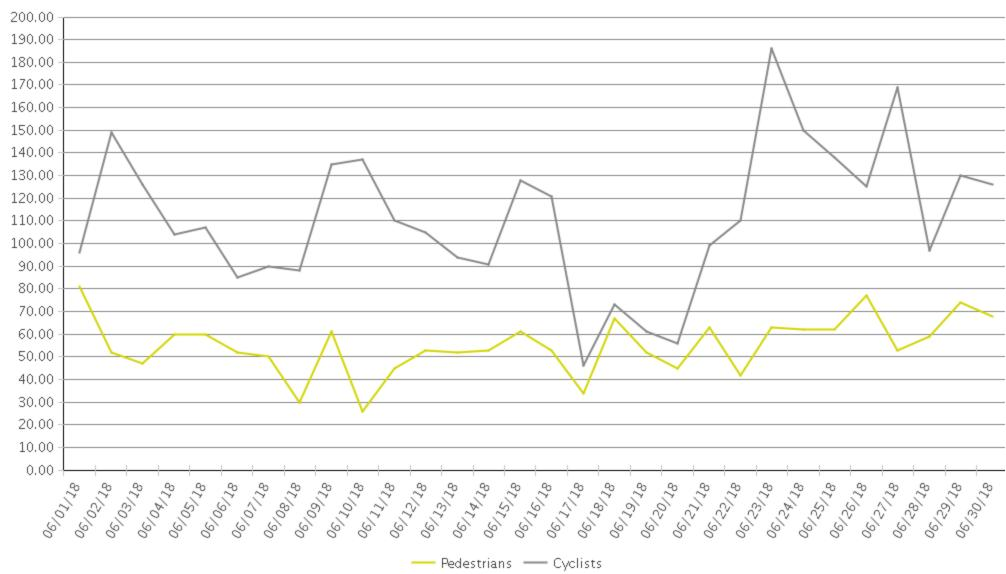




Columbia Tap Trail at Blodgett



Period Analyzed: Friday, June 01, 2018 to Saturday, June 30, 2018

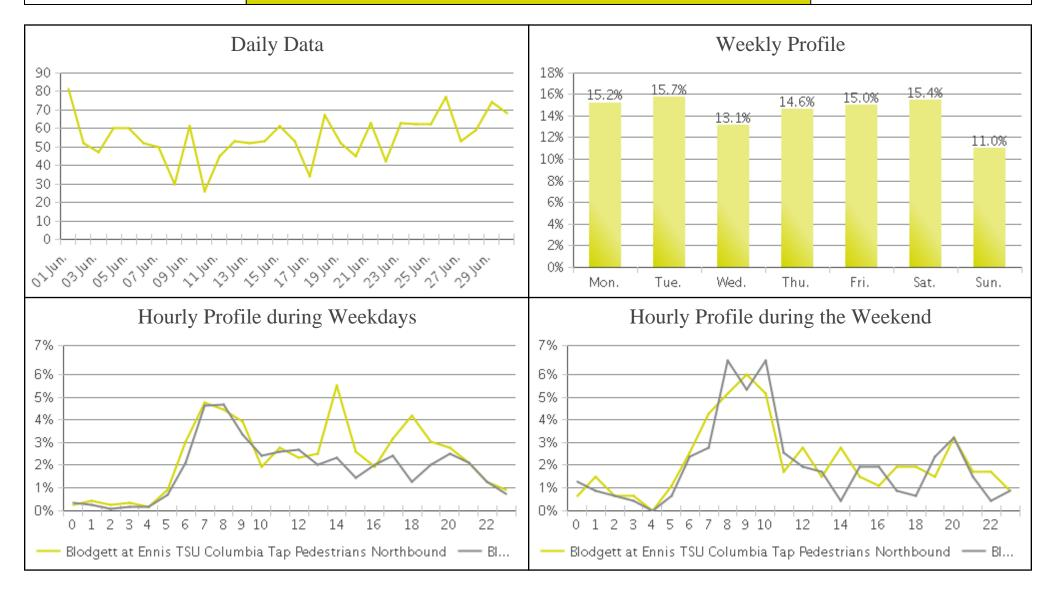




Columbia Tap Trail at Blodgett (Pedestri...

COUNTER SEOPLE, ANALYSING DATA

Period Analyzed: Friday, June 01, 2018 to Saturday, June 30, 2018





Columbia Tap Trail at Blodgett (Cyclists...

Period Analyzed: Friday, June 01, 2018 to Saturday, June 30, 2018



