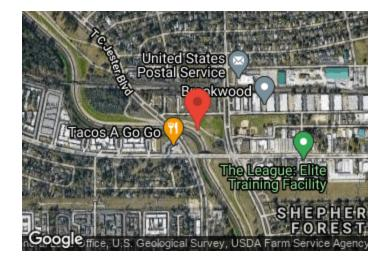


White Oak Trail at 34th St

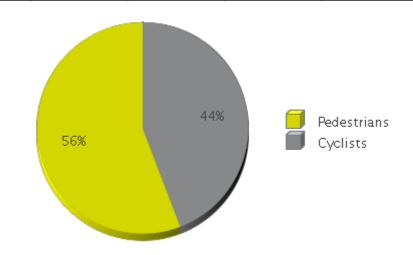
Period Analyzed: Thursday, October 01, 2020 to Saturday, October 31, 2020





	Total Traffic for the Analyzed Period	Daily Average	Busiest Day of the Week	Distribution	
				IN	OUT
Pedestrians	17,400	561	Saturday	26	74
Cyclists	13,777	444	Sunday	85	15



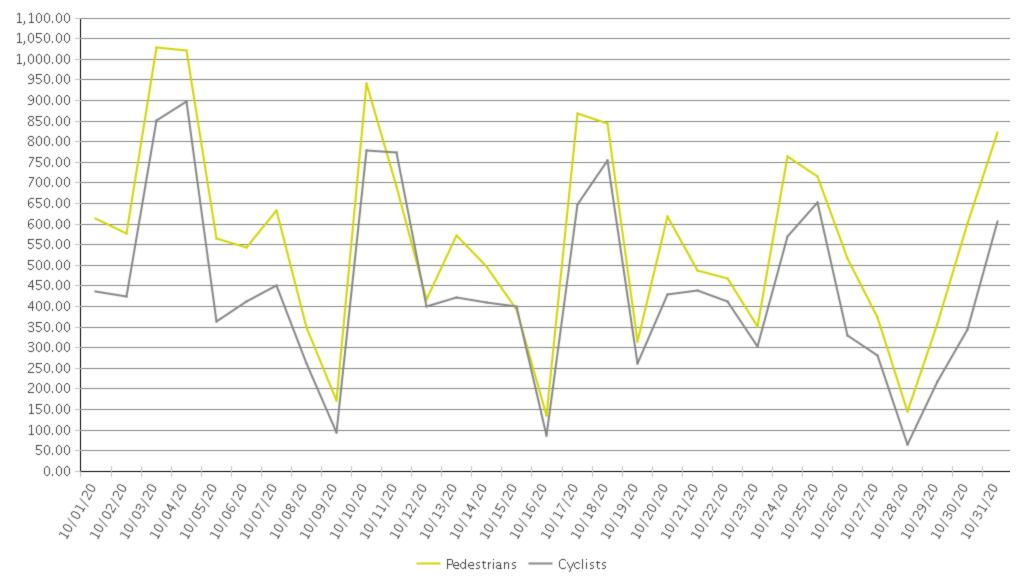




White Oak Trail at 34th St

Period Analyzed: Thursday, October 01, 2020 to Saturday, October 31, 2020





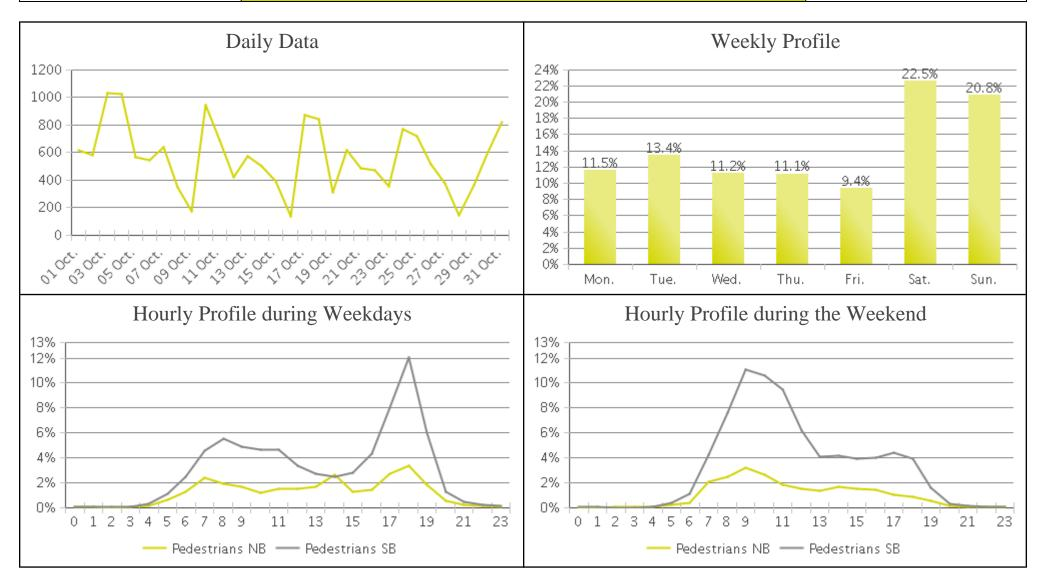
11/04/2020



White Oak Trail at 34th St (Pedestrians)

Period Analyzed: Thursday, October 01, 2020 to Saturday, October 31, 2020







White Oak Trail at 34th St (Cyclists)

Period Analyzed: Thursday, October 01, 2020 to Saturday, October 31, 2020



