# White Oak Trail at 34th St January 2022 Report

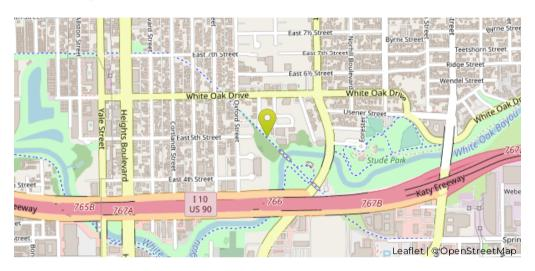





Christopher Whaley, christopher.whaley@hgac.com 02/01/2022

January 1, 2022 → January 31, 2022

#### **Counting Sites Map**





#### **Monthly Updates:**

We are aware that this counter is only recording pedestrian data. While we believe it is an accurate count, we deployed a secondary counter in mid-December to verify this. We will publish this data beginning next month as a companion to the official Eco-Visio data.

January 1, 2022  $\rightarrow$  January 31, 2022

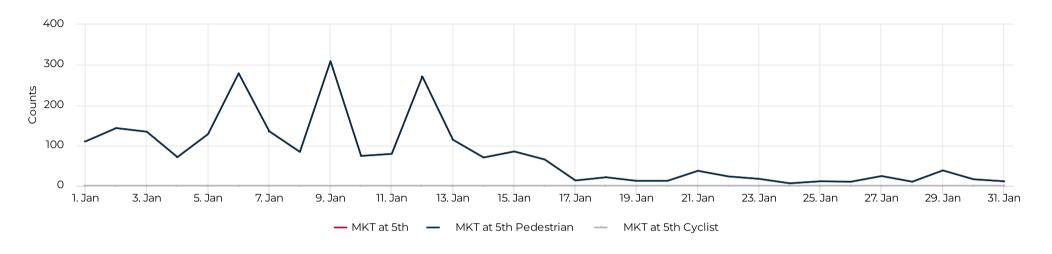
### Key Figures Summary

Site	Total ▼	Daily Average	Peak Day	Peak Count
MKT at 5th	2,412	78	Sun Jan 9, 2022	309
MKT at 5th Pedestrian	2,412	78	Sun Jan 9, 2022	309
Pedestrians SB	1,875	60	Sun Jan 9, 2022	295
Pedestrians NB	537	17	Thu Jan 6, 2022	71
MKT at 5th Cyclist	0	0	Tue Jan 11, 2022	0
Bicycles SB	0	0	Fri Jan 21, 2022	0
Bicycles NB	0	0	Sat Jan 1, 2022	0

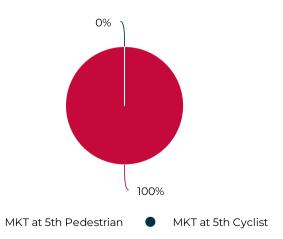


January 1, 2022 → January 31, 2022

#### Daily traffic



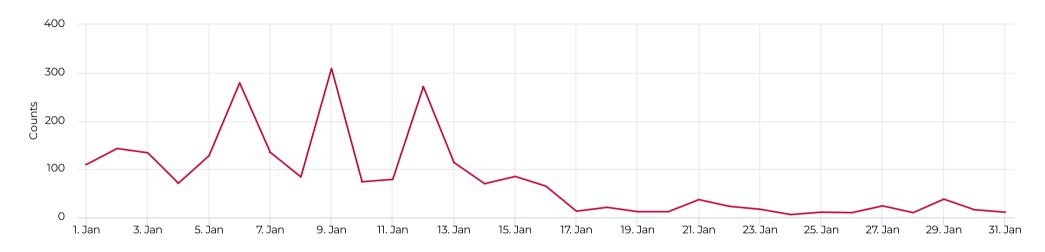
#### Distribution



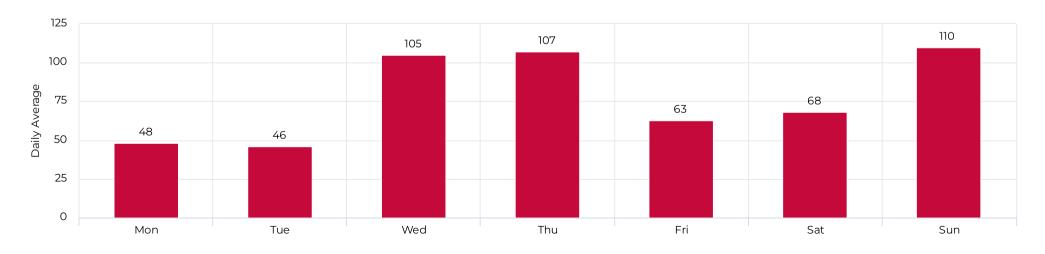


January 1, 2022 → January 31, 2022

#### Daily Data (Pedestrian)



#### Pedestrian Profile (Daily)





January 1, 2022  $\rightarrow$  January 31, 2022

## 

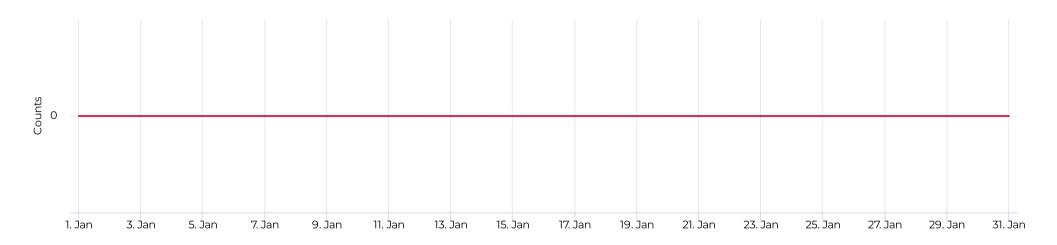
No Data

## 

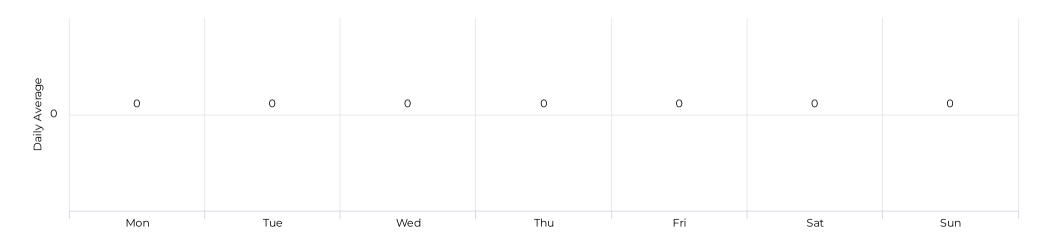
No Data

January 1, 2022  $\rightarrow$  January 31, 2022

#### Cyclist Total (Daily)



#### Cyclist Profile (Daily)



January 1, 2022  $\rightarrow$  January 31, 2022

## 

No Data

## 

No Data