

## **Columbia Tap Trail at Blodgett**

Period Analyzed: Sunday, July 01, 2018 to Tuesday, July 31, 2018

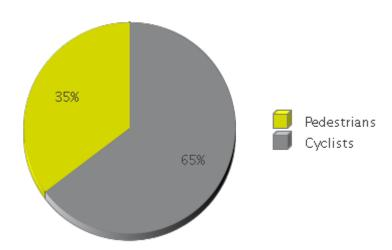




	Total Traffic for the Analyzed Period	Daily Average	Busiest Day of the Week	Distribution	
				IN	OUT
Pedestrians	1,897	61	Saturday	55	45
Cyclists	3,476	112	Saturday	63	37

IN: Northbound

OUT: Southbound



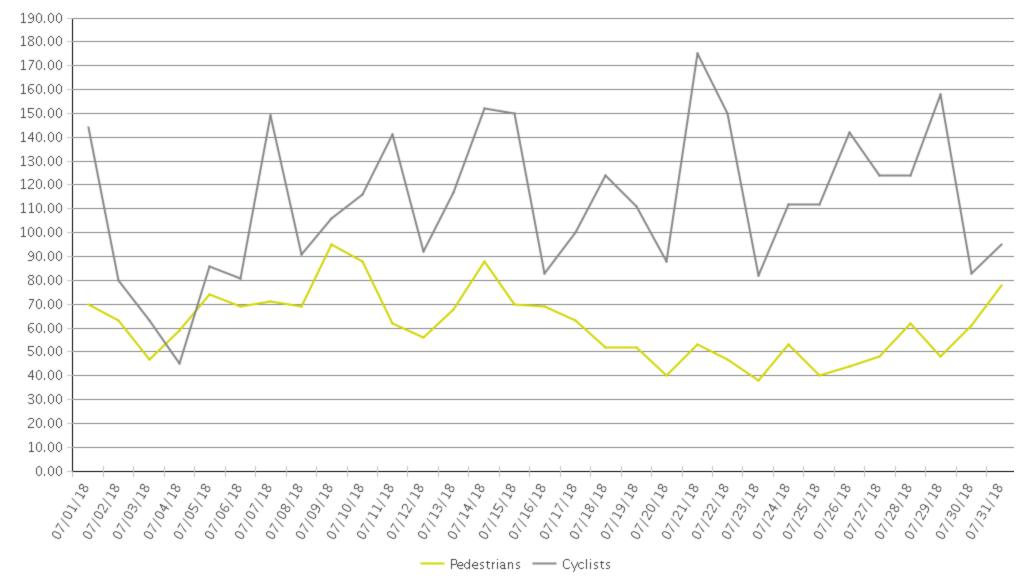




## **Columbia Tap Trail at Blodgett**

Period Analyzed: Sunday, July 01, 2018 to Tuesday, July 31, 2018



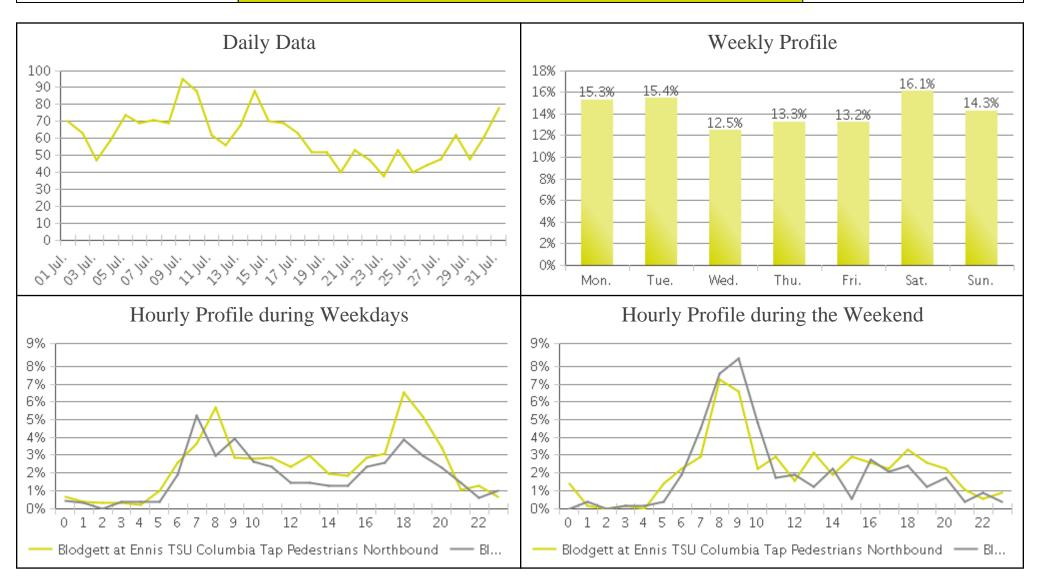


08/08/2018



## **Columbia Tap Trail at Blodgett (Pedestri...**

Period Analyzed: Sunday, July 01, 2018 to Tuesday, July 31, 2018





## **Columbia Tap Trail at Blodgett (Cyclists...**

Period Analyzed: Sunday, July 01, 2018 to Tuesday, July 31, 2018



