

Brays Bayou Trail at Wheeler/Spur 5

Period Analyzed: Thursday, March 01, 2018 to Saturday, March 31, 2018



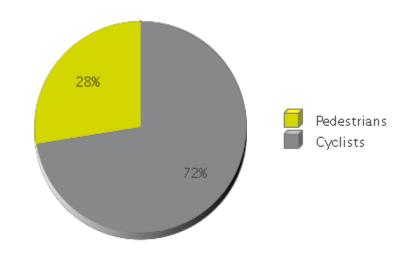
The resource of this report item is not reachable.

	Total Traffic for the Analyzed Period	Daily Average	Busiest Day of the Week	Distribution	
				IN	OUT
Pedestrians	1,063	34	Sunday	50	50
Cyclists	2,793	90	Sunday	49	51

IN: Eastbound

OUT: Westbound





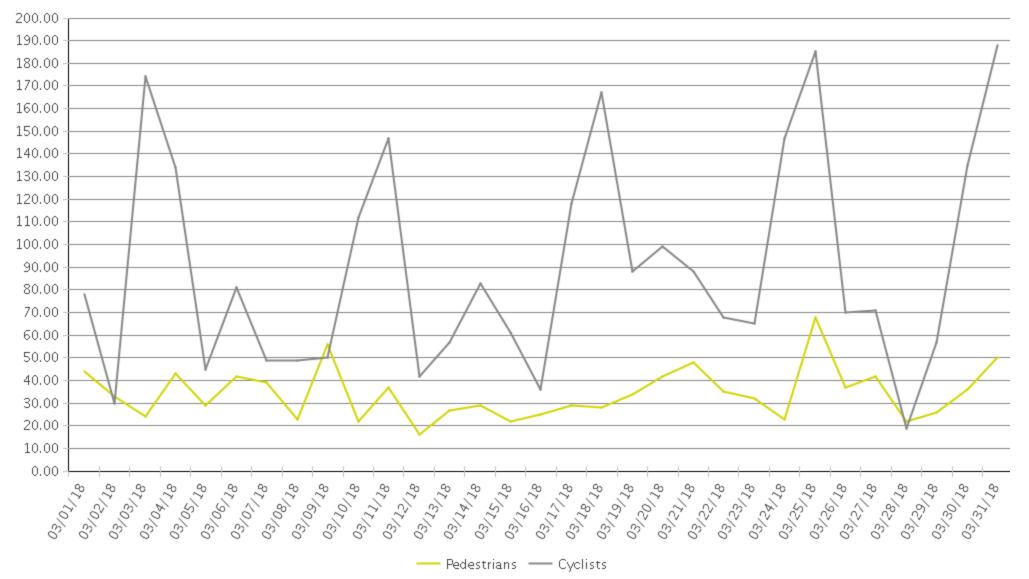
04/06/2018



Brays Bayou Trail at Wheeler/Spur 5

Period Analyzed: Thursday, March 01, 2018 to Saturday, March 31, 2018





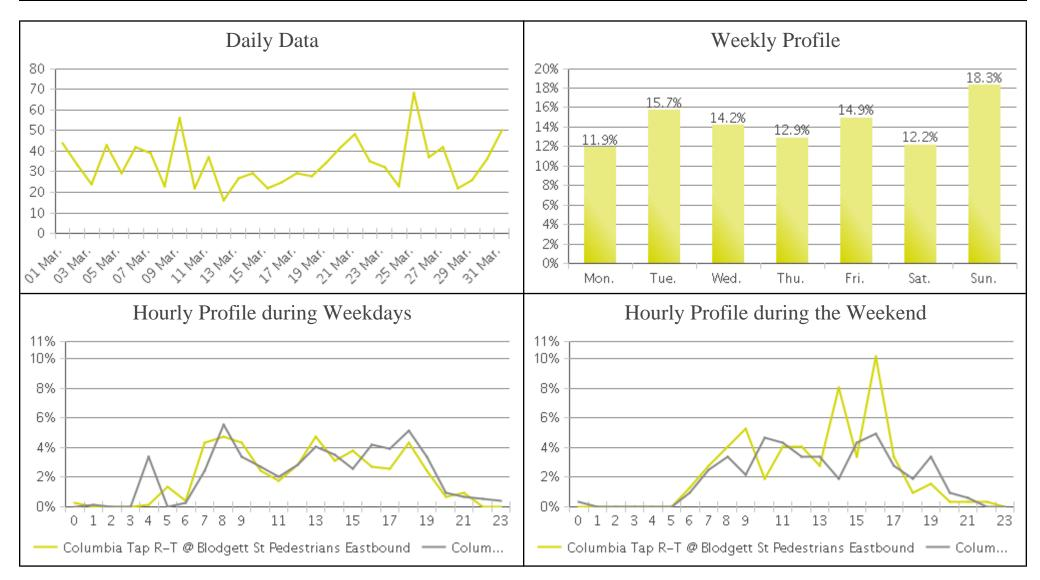
04/06/2018



Brays Bayou Trail at Wheeler/Spur 5 (Ped...

Period Analyzed: Thursday, March 01, 2018 to Saturday, March 31, 2018







Brays Bayou Trail at Wheeler/Spur 5 (Cyc...



Period Analyzed: Thursday, March 01, 2018 to Saturday, March 31, 2018

