

White Oak Trail at 34th St

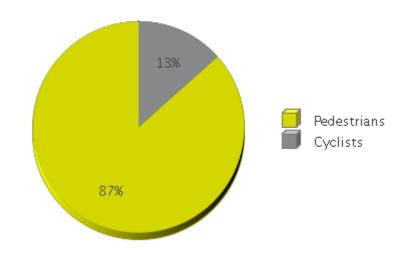
Period Analyzed: Tuesday, May 01, 2018 to Thursday, May 31, 2018





	Total Traffic for the Analyzed Period	Daily Average	Busiest Day of the Week	Distribution	
				IN	OUT
Pedestrians	27,499	1,447	Wednesday	100	0
Cyclists	4,258	224	Sunday	60	40



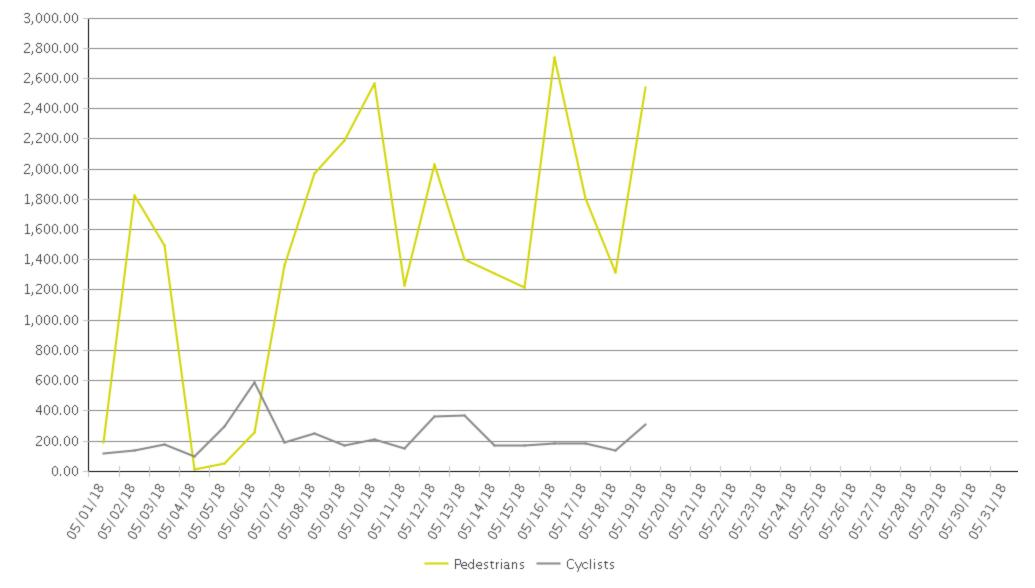




White Oak Trail at 34th St

Period Analyzed: Tuesday, May 01, 2018 to Thursday, May 31, 2018





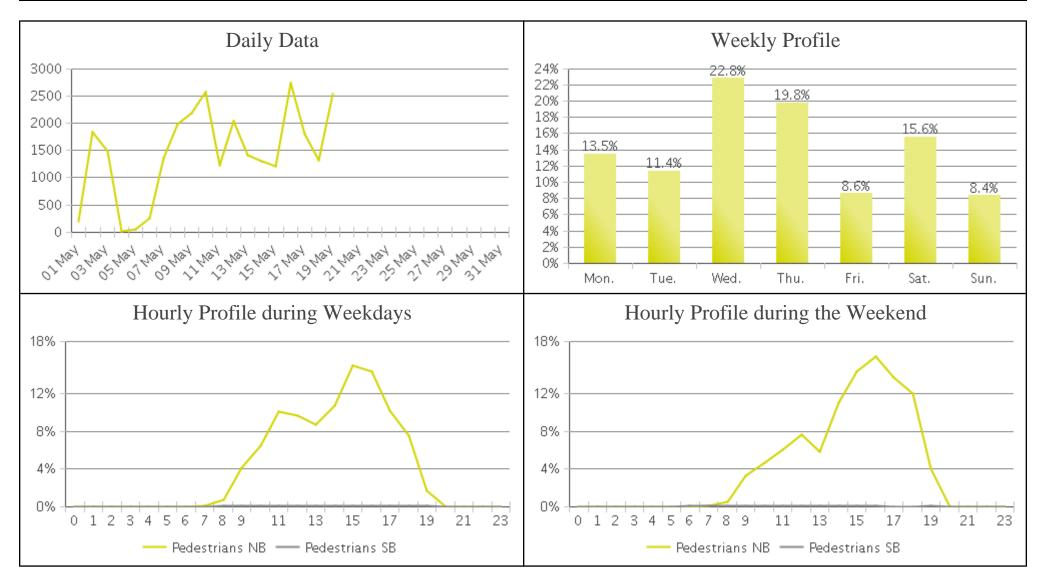
06/05/2018



White Oak Trail at 34th St (Pedestrians)

Period Analyzed: Tuesday, May 01, 2018 to Thursday, May 31, 2018







White Oak Trail at 34th St (Cyclists)

Period Analyzed: Tuesday, May 01, 2018 to Thursday, May 31, 2018



