

## Spur 5 @ Wheeler

Period Analyzed: Thursday, June 01, 2017 to Friday, June 30, 2017

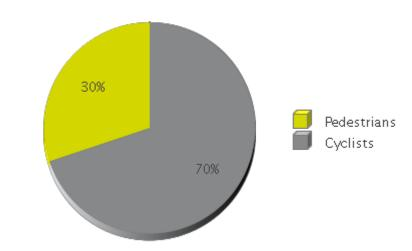




	Total Traffic for the Analyzed Period	Daily Average	Busiest Day of the Week	Distribution	
				IN	OUT
Pedestrians	759	25	Wednesday	51	49
Cyclists	1,761	59	Sunday	47	53

IN: Eastbound

OUT: Westbound



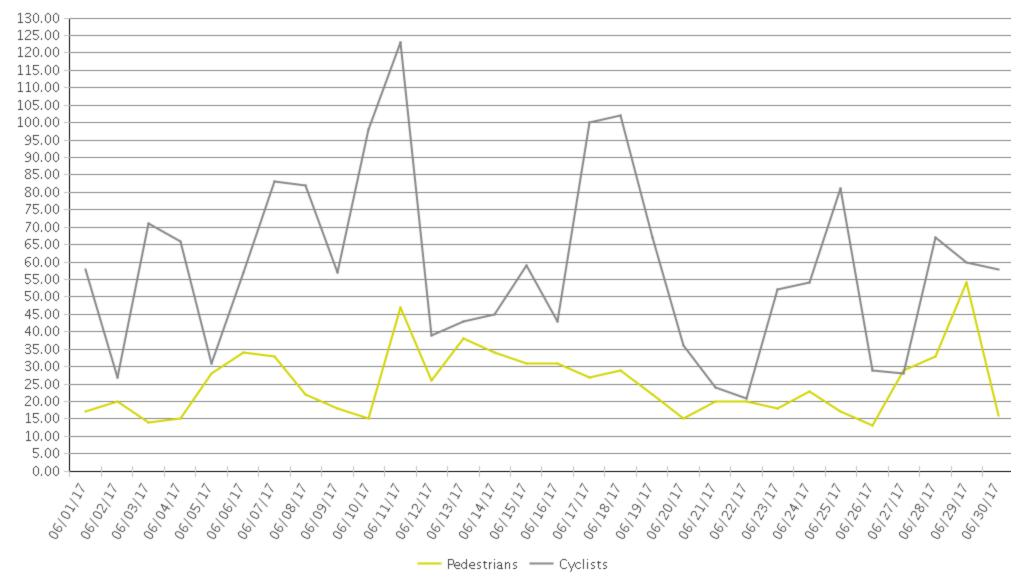




## Spur 5 @ Wheeler

Period Analyzed: Thursday, June 01, 2017 to Friday, June 30, 2017



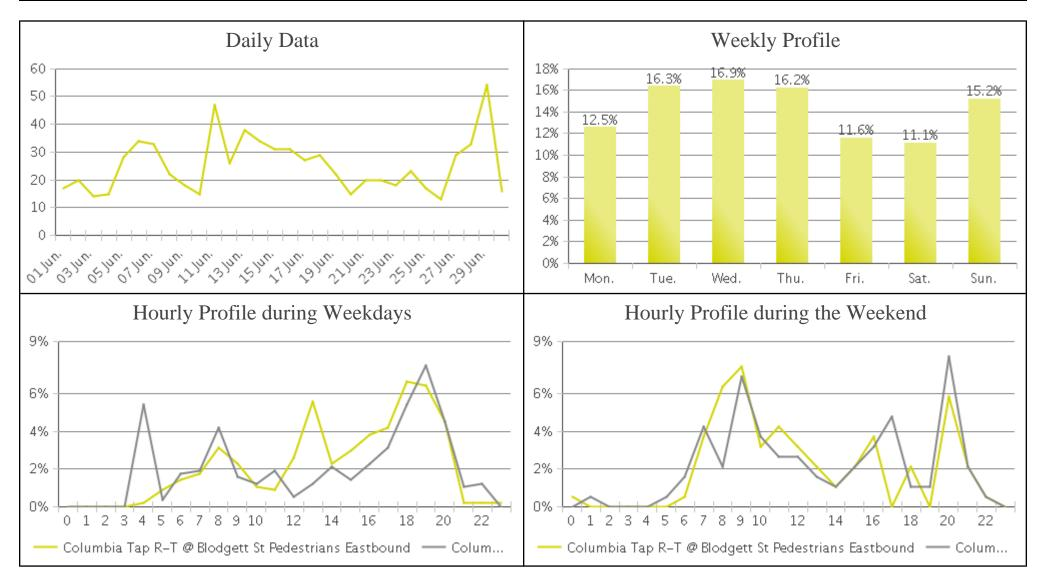




## Spur 5 @ Wheeler (Pedestrians)

Period Analyzed: Thursday, June 01, 2017 to Friday, June 30, 2017







## Spur 5 @ Wheeler (Cyclists)

Period Analyzed: Thursday, June 01, 2017 to Friday, June 30, 2017



