

## White Oak Trail at 34th St

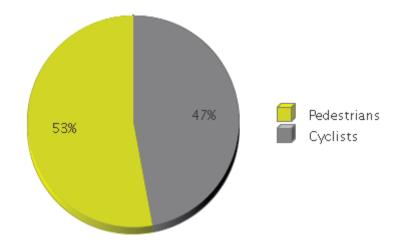
Period Analyzed: Monday, July 01, 2019 to Wednesday, July 31, 2019







	Total Traffic for the Analyzed Period	Daily Average	Busiest Day of the Week	Distribution	
				IN	OUT
Pedestrians	8,579	277	Saturday	29	71
Cyclists	7,631	246	Sunday	83	17



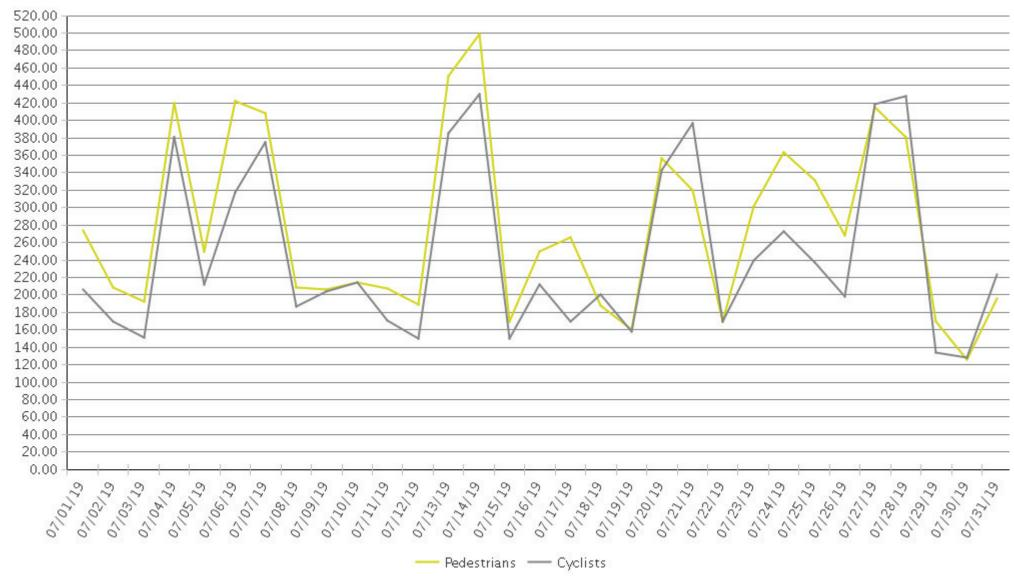
04/30/2020



## White Oak Trail at 34th St



Period Analyzed: Monday, July 01, 2019 to Wednesday, July 31, 2019

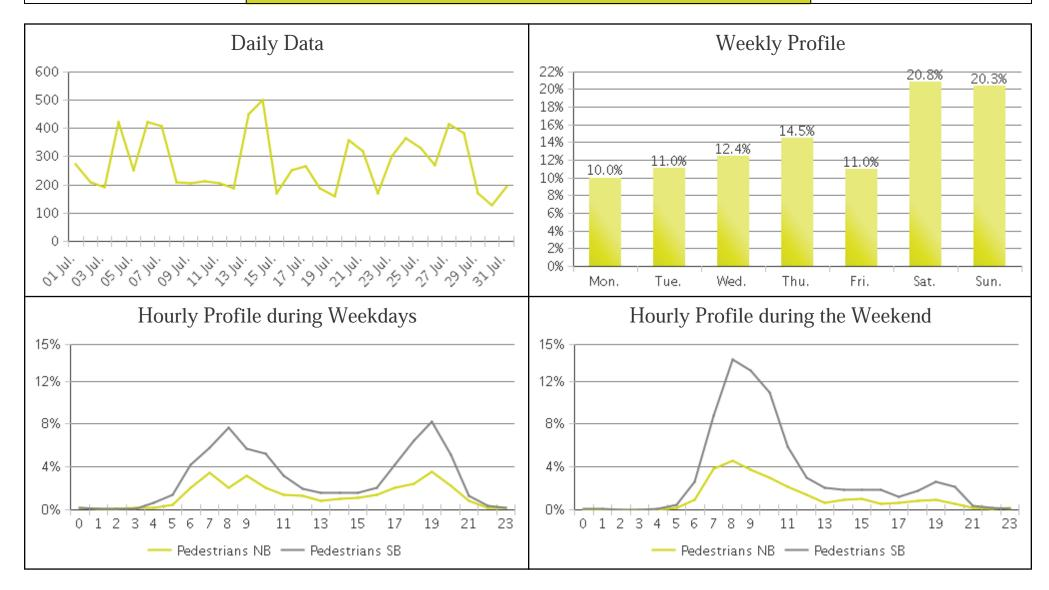




## White Oak Trail at 34th St (Pedestrians)



Period Analyzed: Monday, July 01, 2019 to Wednesday, July 31, 2019





## White Oak Trail at 34th St (Cyclists)

Period Analyzed: Monday, July 01, 2019 to Wednesday, July 31, 2019



