White Oak Trail at 34th St February 2022 Report

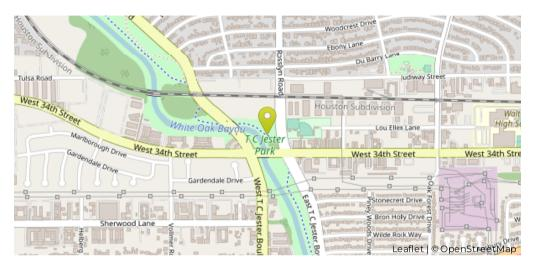




Christopher Whaley, christopher.whaley@hgac.com 03/01/2022

February 1, 2022 → February 28, 2022

Counting Sites Map





Monthly Updates:

We are aware that this counter is only recording pedestrian data. While we believe it is an accurate count, we deployed a secondary counter in mid-December to verify this. We will publish this data beginning next month as a companion to the official Eco-Visio data.

February 1, 2022 → February 28, 2022

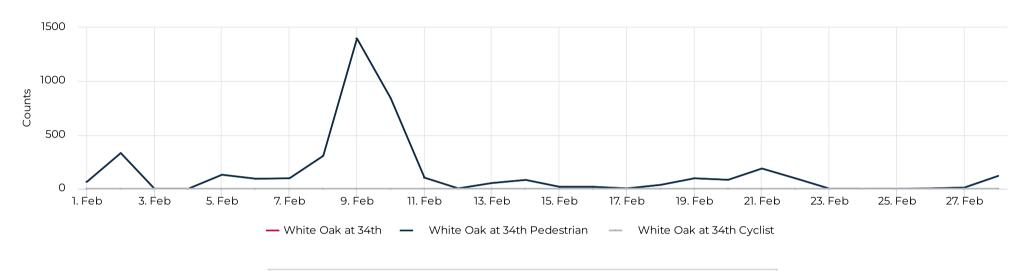
Key Figures Summary 🛂

Site	Total ▼	Daily Average	Peak Day	Peak Count
White Oak at 34th	4,178	149	Wed Feb 9, 2022	1,398
White Oak at 34th Pedestrian	4,178	149	Wed Feb 9, 2022	1,398
Pedestrians NB	4,156	148	Wed Feb 9, 2022	1,394
Pedestrians SB	22	1	Mon Feb 28, 2022	4
White Oak at 34th Cyclist	0	0	Thu Feb 3, 2022	0
Bicycles NB	0	0	Mon Feb 21, 2022	0
Bicycles SB	0	0	Tue Feb 1, 2022	0

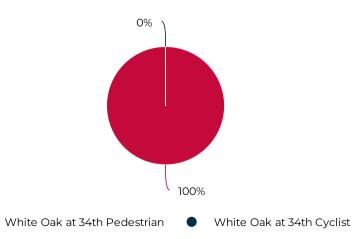


February 1, 2022 → February 28, 2022

Daily traffic



Distribution



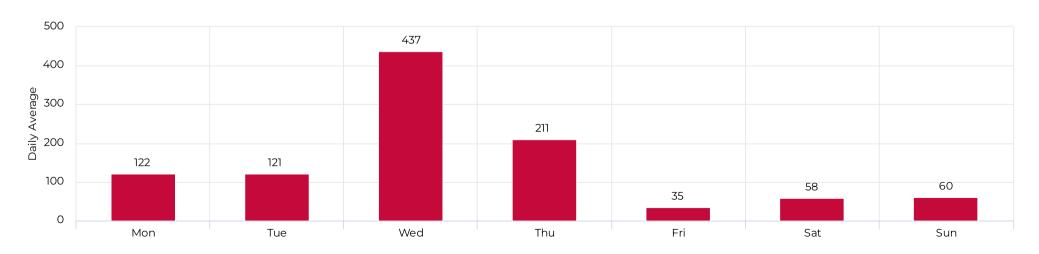


February 1, 2022 → February 28, 2022

Daily Data (Pedestrian)



Pedestrian Profile (Daily)



www.eco-compteur.com



February 1, 2022 → February 28, 2022

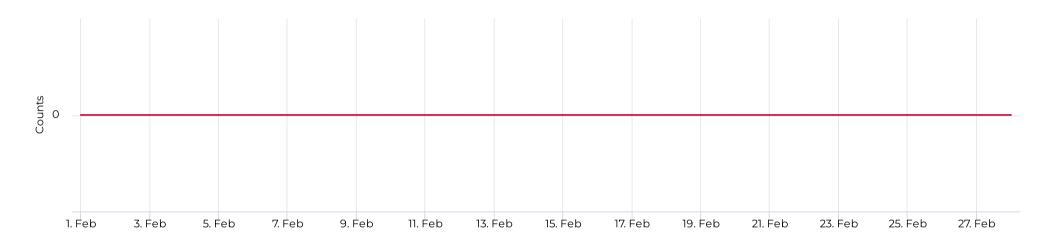
No Data

No Data

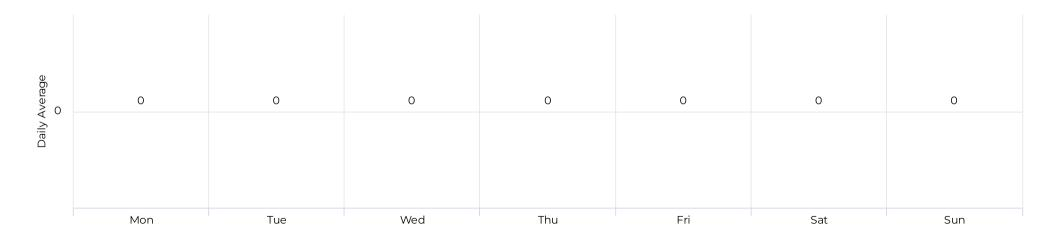


February 1, 2022 → February 28, 2022

Cyclist Total (Daily)



Cyclist Profile (Daily)





February 1, 2022 → February 28, 2022

No Data

No Data

