

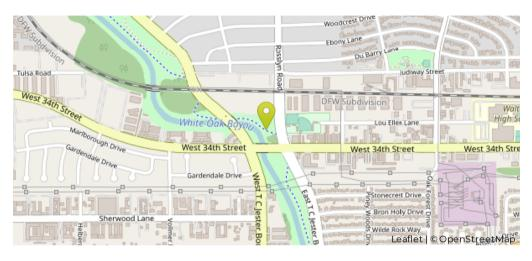
White Oak Trail at 34th St October 2021 Report



Christopher Whaley, christopher.whaley@hgac.com 11/1/2021

October 1, 2021 → October 31, 2021

Counting Sites Map





Monthly Updates:

There are ongoing repairs to the trail approximately $\frac{1}{2}$ mile NW of this counter location. There is a detour during the day which is removed each evening. This may depress counts at this site.



October 1, 2021 \rightarrow October 31, 2021

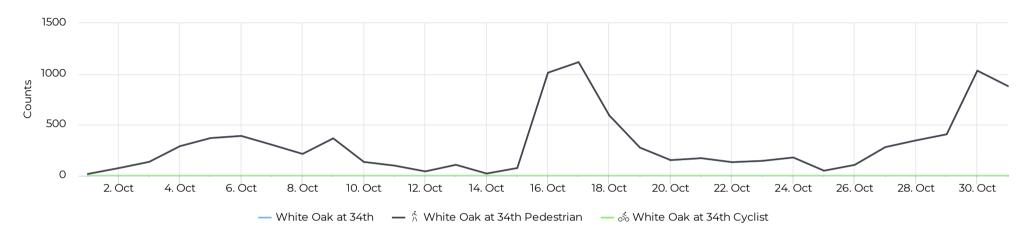
Key Figures Summary

Site	Total	Average	Peak Count	Peak Period
White Oak at 34th	9,528	307	1,117	Sun Oct 17, 2021
White Oak at 34th Pedestrian	9,528	307	1,117	Sun Oct 17, 2021
Pedestrians NB	4,947	160	598	Sun Oct 17, 2021
Pedestrians SB	4,581	148	519	Sun Oct 17, 2021
White Oak at 34th Cyclist	0	0	0	Sat Oct 23, 2021
Bicycles NB	0	0	0	Sat Oct 23, 2021
Bicycles SB	0	0	0	Sat Oct 16, 2021

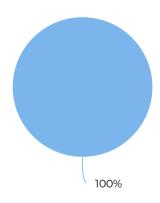


October 1, 2021 → October 31, 2021

Daily traffic



Distribution



● 🖒 White Oak at 34th Pedestrian

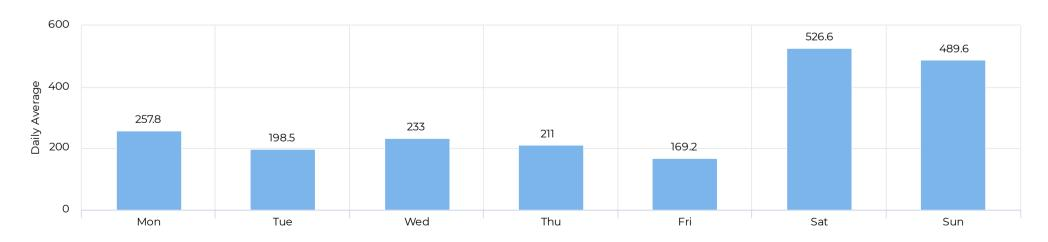


October 1, 2021 → October 31, 2021

Daily Data (Pedestrian)



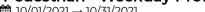
Pedestrian Profile (Daily)

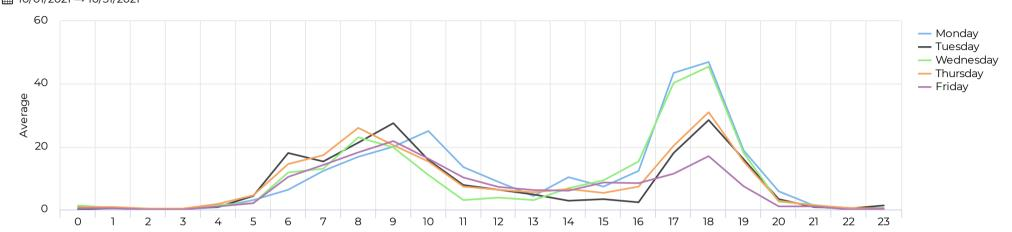




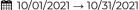
October 1, 2021 → October 31, 2021

Pedestrian - Weekday Profile (Hourly) 10/01/2021 → 10/31/2021





Pedestrian - Weekend Profile (Hourly) 10/01/2021 → 10/31/2021

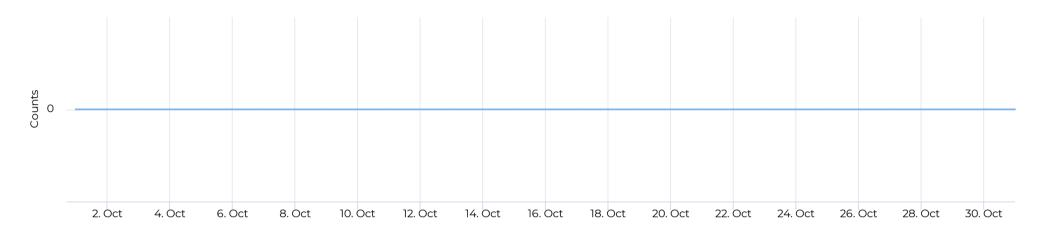




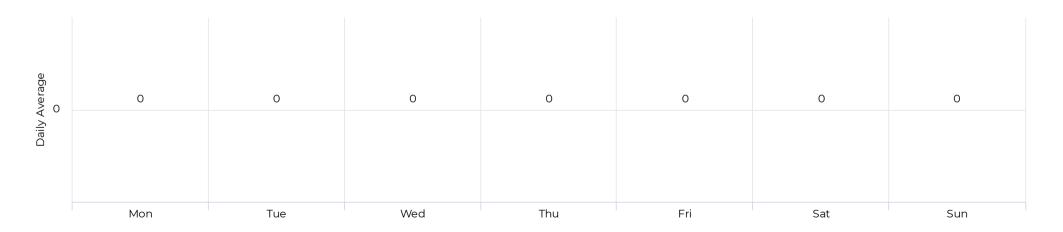


October 1, 2021 → October 31, 2021

Cyclist Total (Daily)



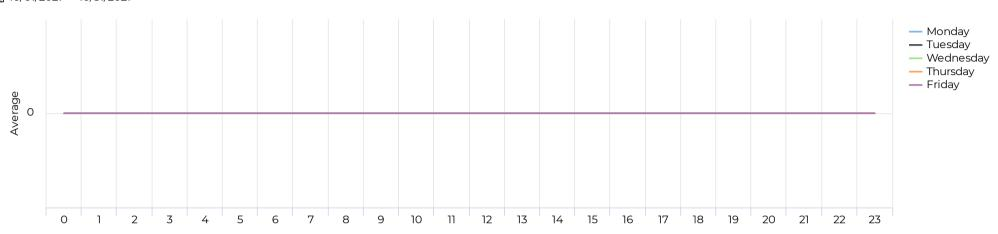
Cyclist Profile (Daily)





October 1, 2021 → October 31, 2021

Cyclist - Weekday Profile (Hourly) 10/01/2021 → 10/31/2021



Cyclist - Weekend Profile (Hourly) 10/01/2021 → 10/31/2021

