

## White Oak Trail at 34th St

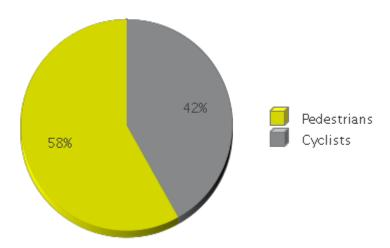
Period Analyzed: Friday, February 01, 2019 to Thursday, February 28, 2019







	Total Traffic for the Analyzed Period Daily Average		Busiest Day of the Week	Distribution	
		Duny 11 orugo		IN	OUT
Pedestrians	6,221	222	Sunday	26	74
Cyclists	4,479	160	Sunday	83	17



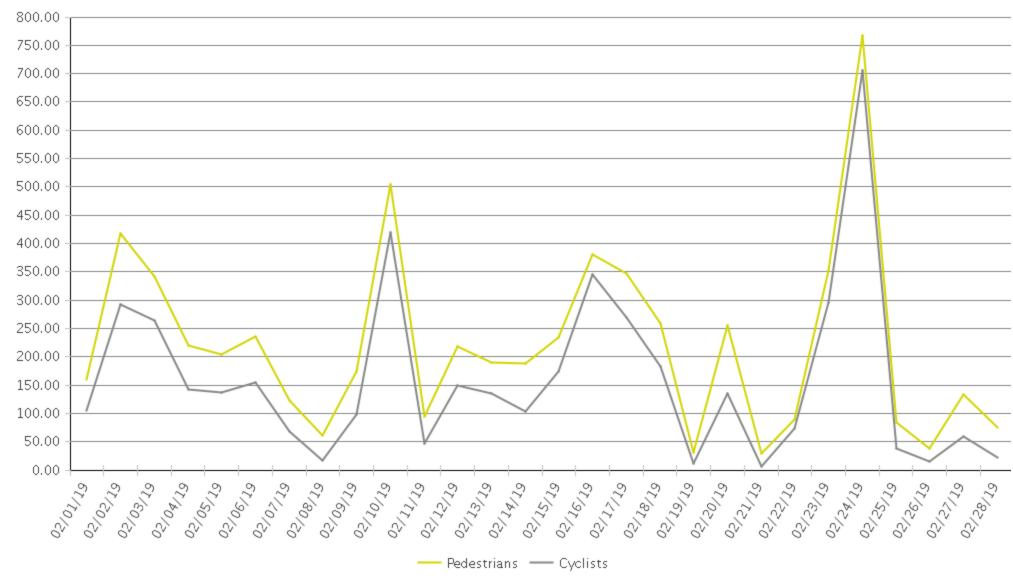
05/22/2019



## White Oak Trail at 34th St



Period Analyzed: Friday, February 01, 2019 to Thursday, February 28, 2019

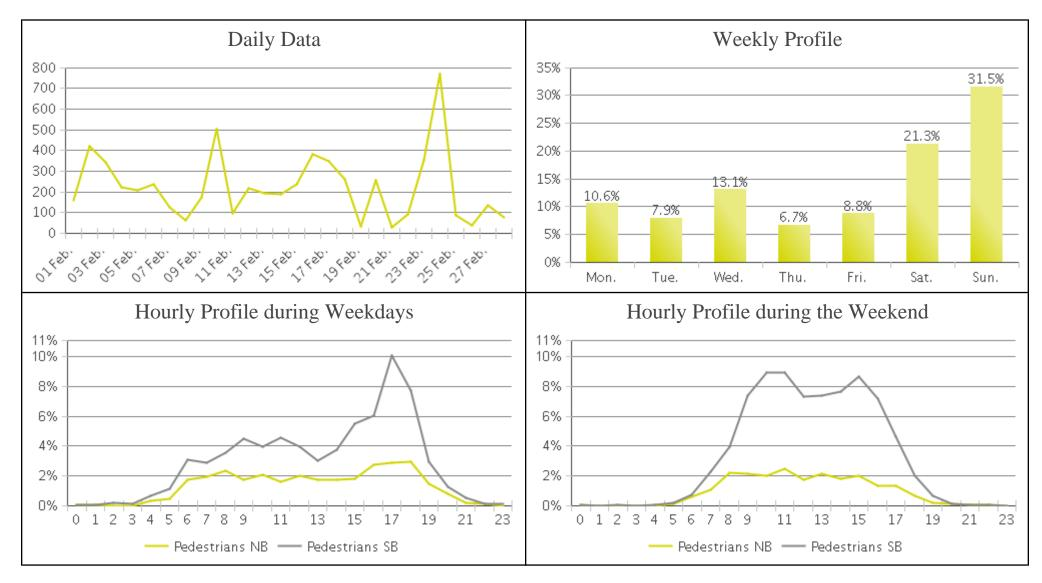




## White Oak Trail at 34th St (Pedestrians)



Period Analyzed: Friday, February 01, 2019 to Thursday, February 28, 2019





## White Oak Trail at 34th St (Cyclists)

Period Analyzed: Friday, February 01, 2019 to Thursday, February 28, 2019



