

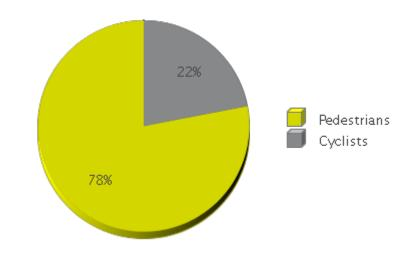
## White Oak Trail at 34th St

Period Analyzed: Sunday, April 01, 2018 to Monday, April 30, 2018



The resource of this report item is not reachable.

	Total Traffic for the Analyzed Period	Daily Average	Busiest Day of the Week	Distribution	
				IN	OUT
Pedestrians	24,642	821	Wednesday	97	3
Cyclists	6,940	231	Sunday	65	35



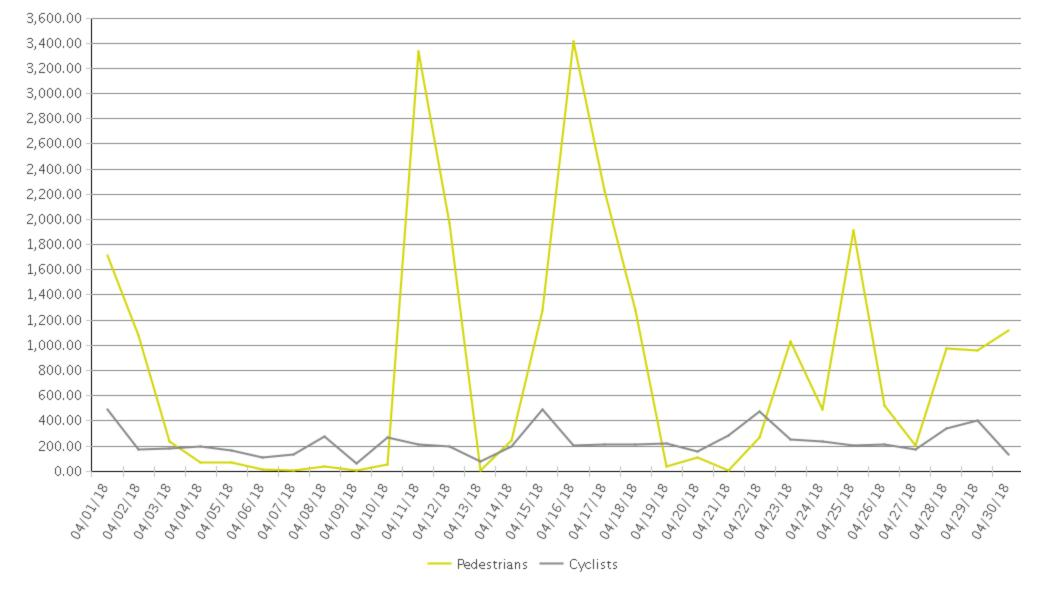




## White Oak Trail at 34th St

Period Analyzed: Sunday, April 01, 2018 to Monday, April 30, 2018





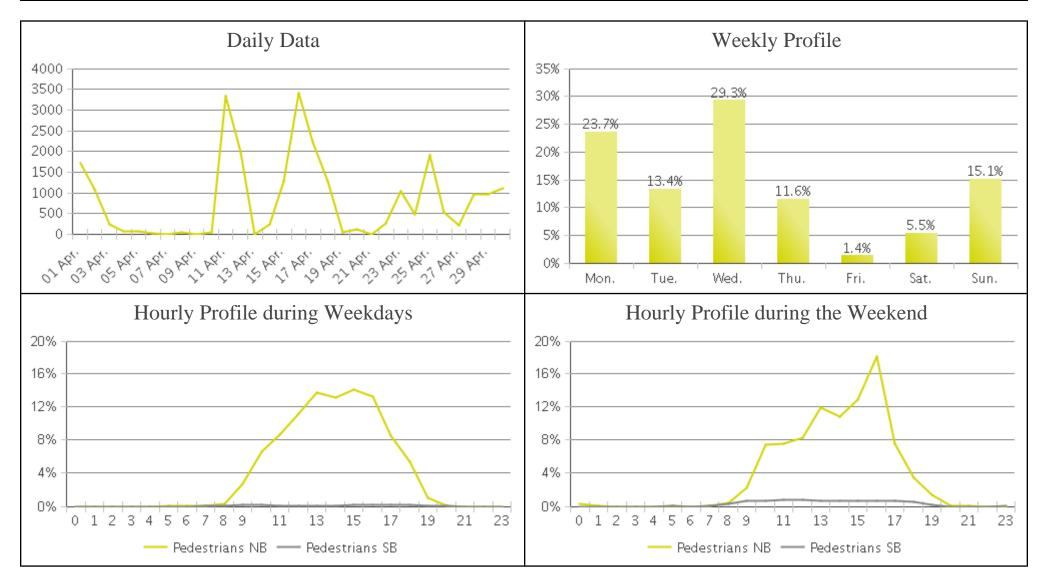
05/03/2018



## White Oak Trail at 34th St (Pedestrians)

Period Analyzed: Sunday, April 01, 2018 to Monday, April 30, 2018







## White Oak Trail at 34th St (Cyclists)

Period Analyzed: Sunday, April 01, 2018 to Monday, April 30, 2018



