

## **Columbia Tap Trail at Blodgett**

Period Analyzed: Thursday, October 01, 2020 to Saturday, October 31, 2020

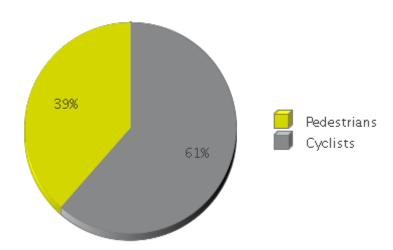




	Total Traffic for the Analyzed Period	Daily Average	Busiest Day of the Week	Distribution	
				IN	OUT
Pedestrians	4,894	158	Tuesday	52	48
Cyclists	7,807	252	Saturday	50	50

IN: Northbound

OUT: Southbound



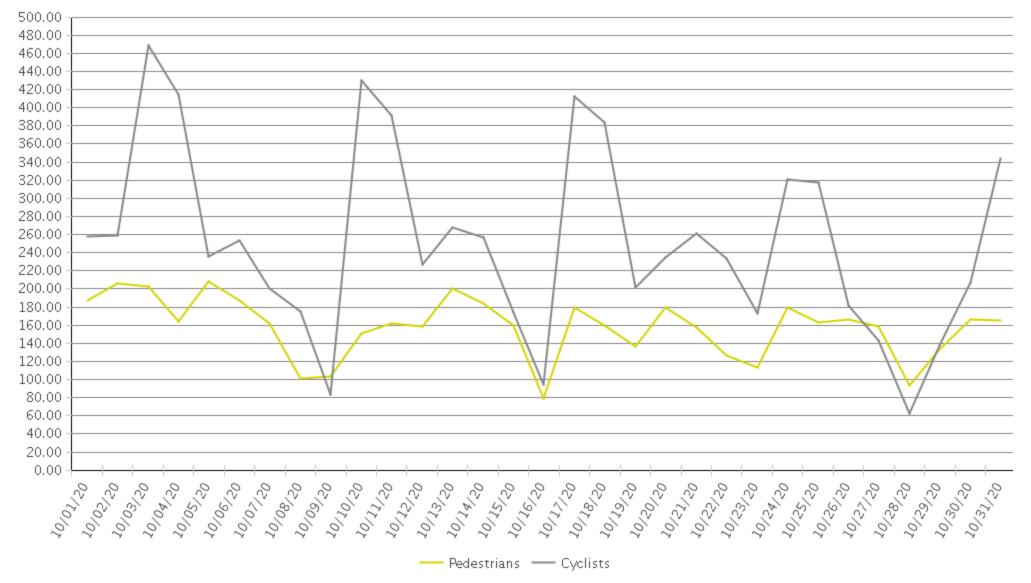




## **Columbia Tap Trail at Blodgett**

Period Analyzed: Thursday, October 01, 2020 to Saturday, October 31, 2020



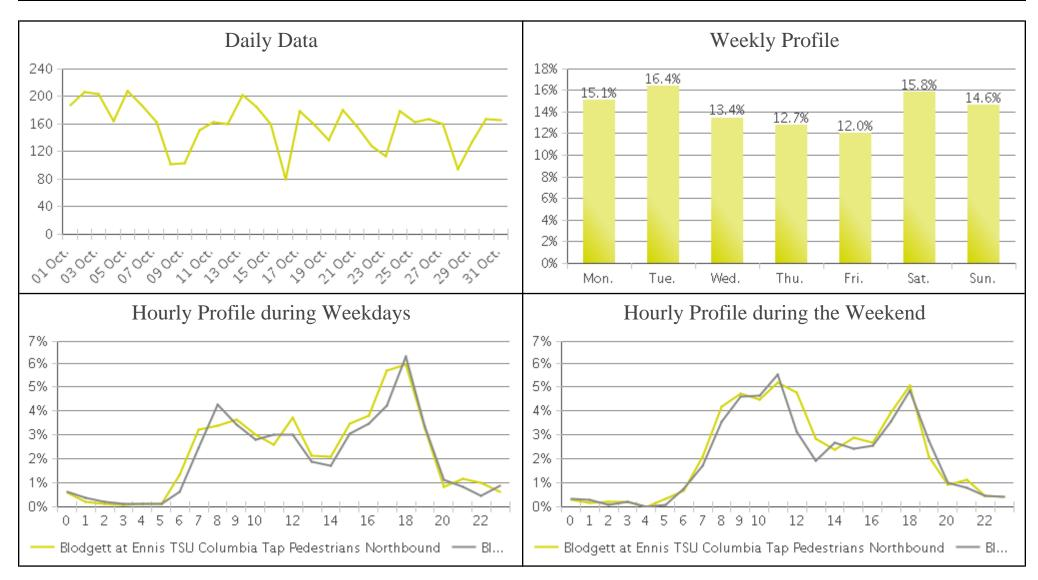




## **Columbia Tap Trail at Blodgett (Pedestri...**

Period Analyzed: Thursday, October 01, 2020 to Saturday, October 31, 2020







## **Columbia Tap Trail at Blodgett (Cyclists...**

Period Analyzed: Thursday, October 01, 2020 to Saturday, October 31, 2020



