

## White Oak Trail at 34th St

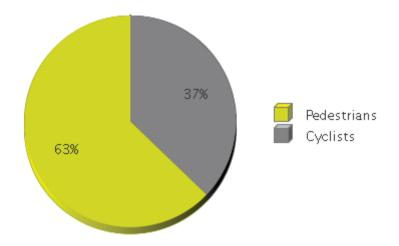
Period Analyzed: Friday, November 01, 2019 to Saturday, November 30, 2019







	Total Traffic for the Analyzed	Daily Average	Busiest Day of the Week	Distribution	
	Period			IN	OUT
Pedestrians	8,575	286	Sunday	32	68
Cyclists	5,073	169	Sunday	86	14



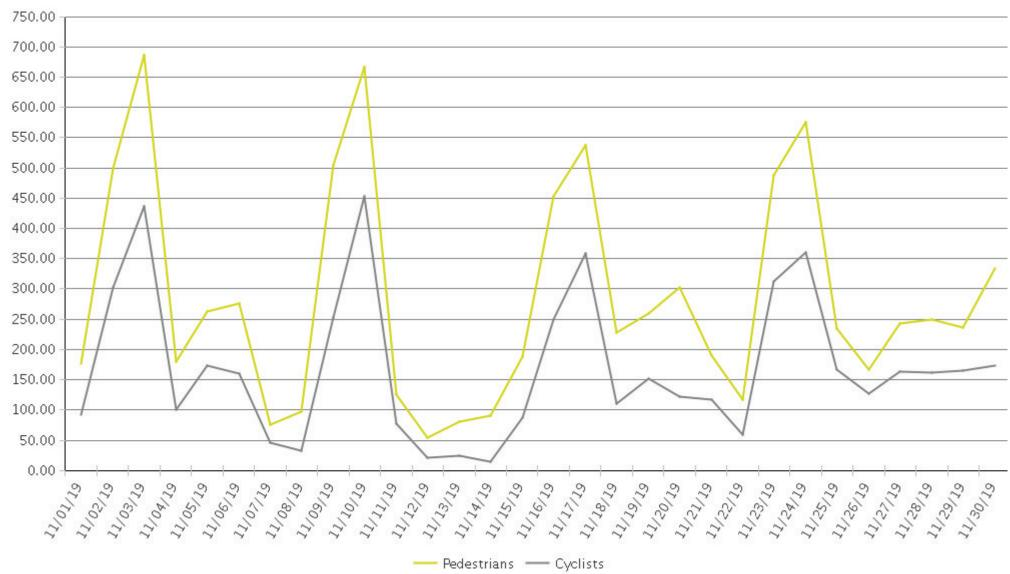
04/30/2020



## White Oak Trail at 34th St



Period Analyzed: Friday, November 01, 2019 to Saturday, November 30, 2019

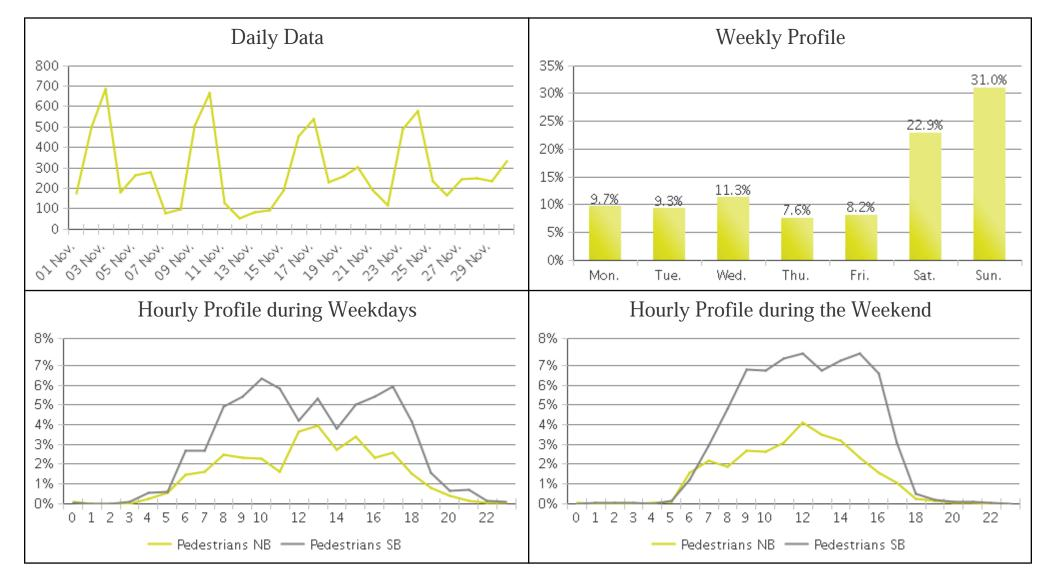




## White Oak Trail at 34th St (Pedestrians)

Period Analyzed: Friday, November 01, 2019 to Saturday, November 30, 2019







## White Oak Trail at 34th St (Cyclists)

Period Analyzed: Friday, November 01, 2019 to Saturday, November 30, 2019



