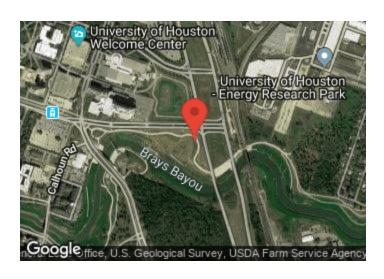


## **Brays Bayou Trail at Wheeler/Spur 5**

Period Analyzed: Saturday, December 01, 2018 to Monday, December 31, 2018



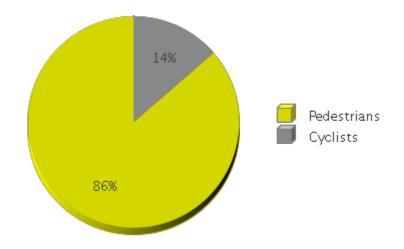




	Total Traffic for the Analyzed Period	Daily Average	Busiest Day of the Week	Distribution	
				IN	OUT
Pedestrians	10,930	353	Wednesday	92	8
Cyclists	1,726	56	Sunday	48	52

IN: Eastbound

**OUT:** Westbound



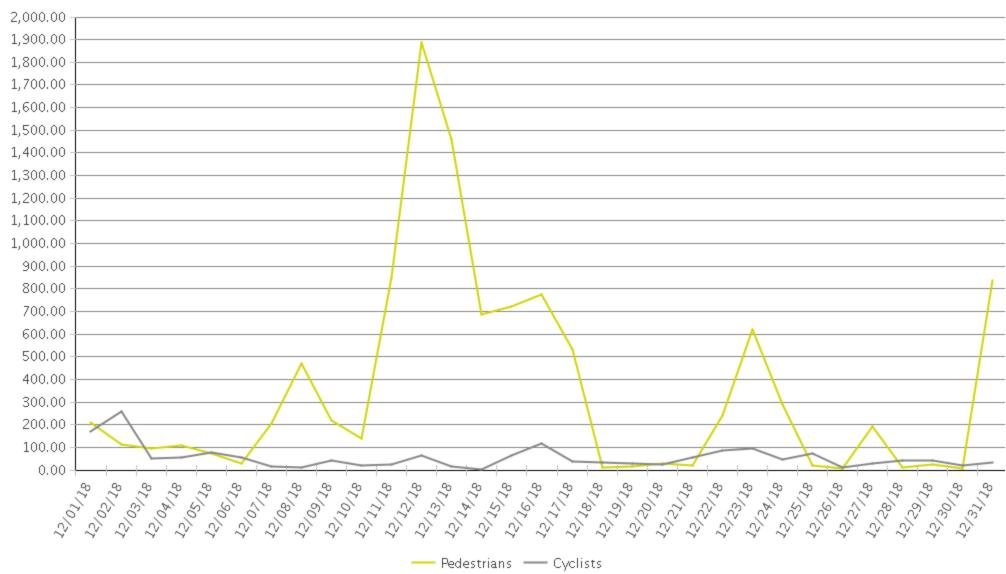
05/22/2019



## **Brays Bayou Trail at Wheeler/Spur 5**



Period Analyzed: Saturday, December 01, 2018 to Monday, December 31, 2018

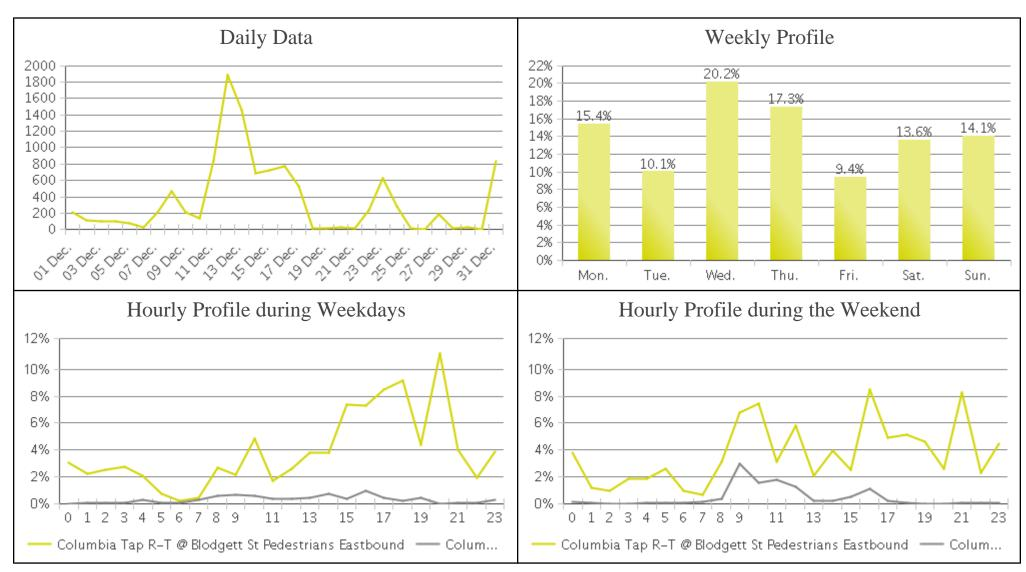




## Brays Bayou Trail at Wheeler/Spur 5 (Ped...

Period Analyzed: Saturday, December 01, 2018 to Monday, December 31, 2018







## Brays Bayou Trail at Wheeler/Spur 5 (Cyc...

Period Analyzed: Saturday, December 01, 2018 to Monday, December 31, 2018



