

## White Oak Trail at 34th St

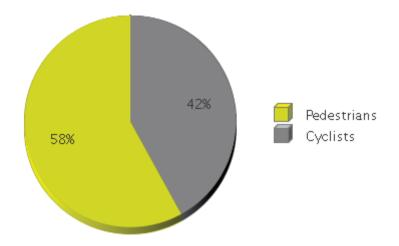
Period Analyzed: Wednesday, May 01, 2019 to Friday, May 31, 2019







	Total Traffic for the Analyzed Period	Daily Average	Busiest Day of the Week	Distribution	
				IN	OUT
Pedestrians	9,438	304	Sunday	30	70
Cyclists	6,829	220	Sunday	84	16



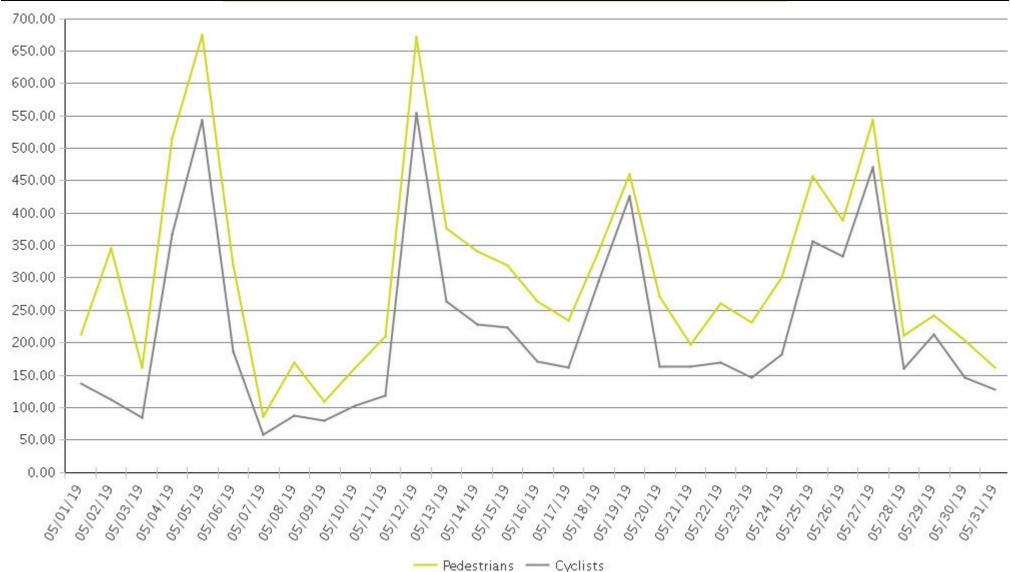
04/30/2020



## White Oak Trail at 34th St



Period Analyzed: Wednesday, May 01, 2019 to Friday, May 31, 2019

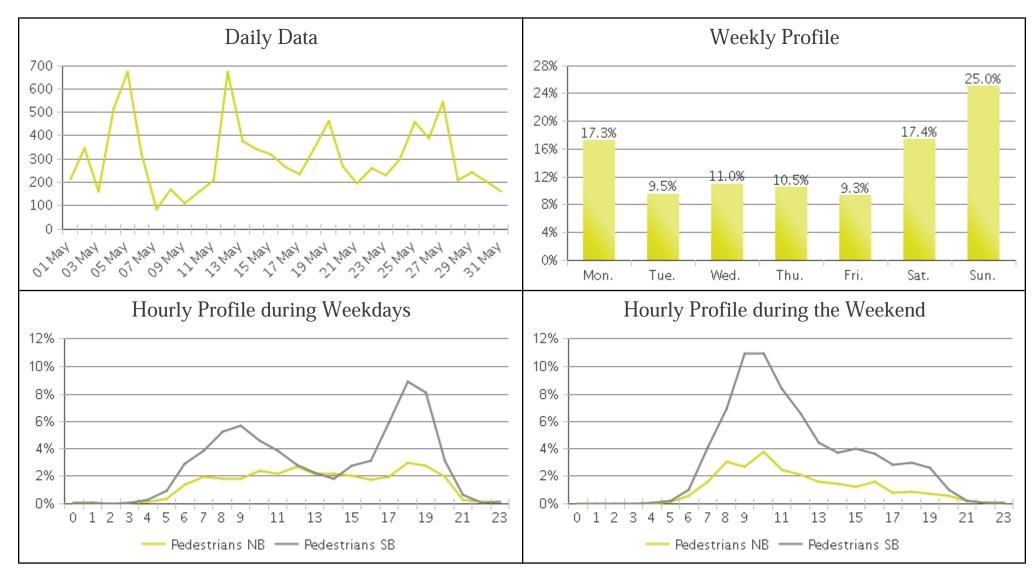




## White Oak Trail at 34th St (Pedestrians)

Period Analyzed: Wednesday, May 01, 2019 to Friday, May 31, 2019







## White Oak Trail at 34th St (Cyclists)

Period Analyzed: Wednesday, May 01, 2019 to Friday, May 31, 2019



