White Oak Trail at 34th St March 2022 Report

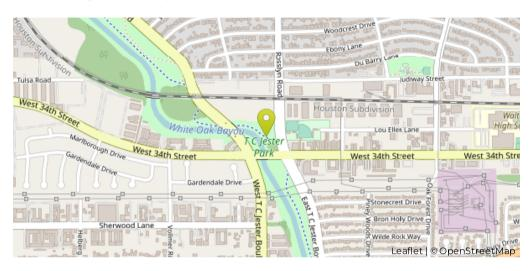




Christopher Whaley, christopher.whaley@hgac.com 04/01/2022

March 1, 2022 → March 31, 2022

Counting Sites Map





Monthly Updates:

We are aware that this counter is only recording pedestrian data. While we believe it is an accurate count, we deployed a secondary counter in mid-December to verify this. We will publish this data beginning next month as a companion to the official Eco-Visio data.

March 1, $2022 \rightarrow March 31$, 2022

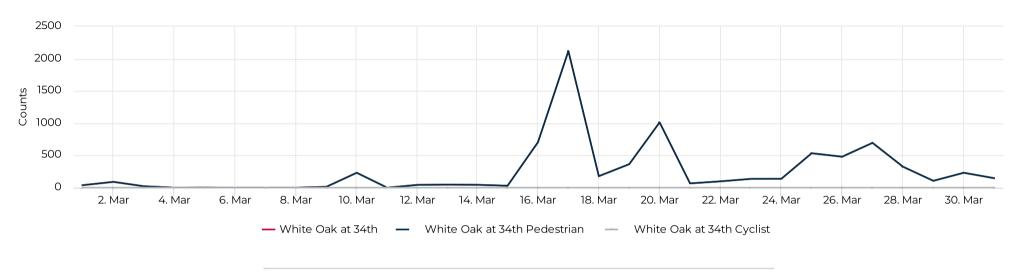
Key Figures Summary

Site	Total ▼	Daily Average	Peak Day	Peak Count
White Oak at 34th	7,928	256	Thu Mar 17, 2022	2,119
White Oak at 34th Pedestrian	7,928	256	Thu Mar 17, 2022	2,119
Pedestrians NB	7,886	254	Thu Mar 17, 2022	2,119
Pedestrians SB	42	1	Sat Mar 19, 2022	14
White Oak at 34th Cyclist	0	0	Thu Mar 24, 2022	0
Bicycles NB	0	0	Thu Mar 17, 2022	0
Bicycles SB	0	0	Tue Mar 1, 2022	0

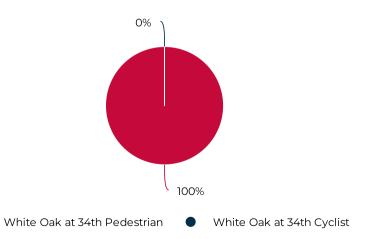


March 1, 2022 → March 31, 2022

Daily traffic



Distribution



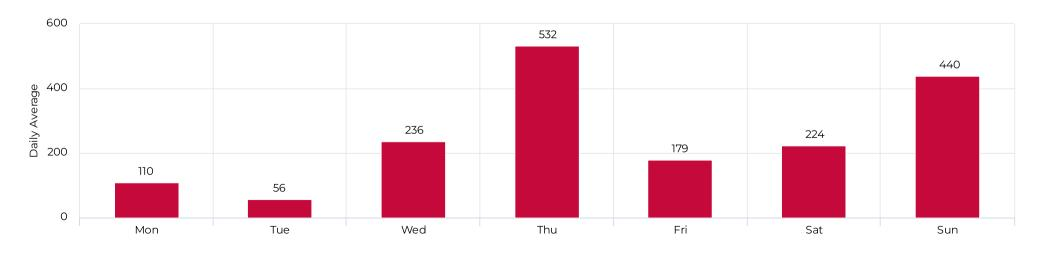


March 1, 2022 → March 31, 2022

Daily Data (Pedestrian)



Pedestrian Profile (Daily)





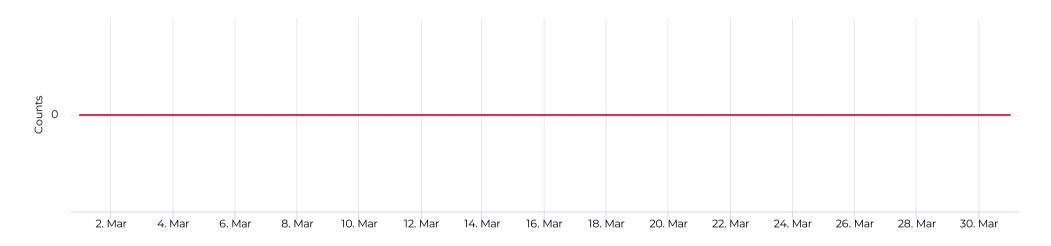
March 1, 2022 → March 31, 2022

No Data

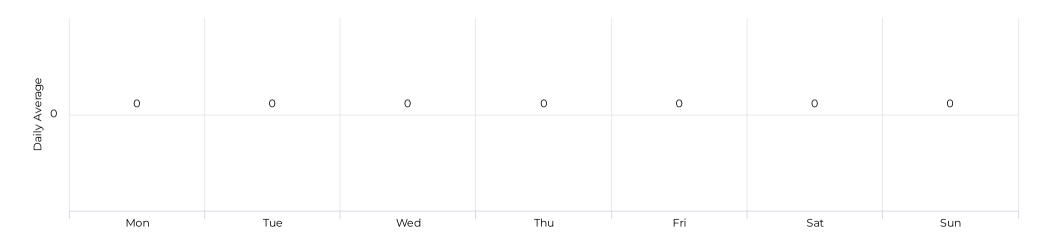
No Data

March 1, 2022 → March 31, 2022

Cyclist Total (Daily)



Cyclist Profile (Daily)





March 1, 2022 → March 31, 2022

No Data

No Data