

## **Brays Bayou Trail at Wheeler/Spur 5**

Period Analyzed: Sunday, March 01, 2020 to Tuesday, March 31, 2020

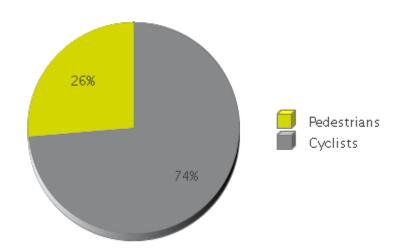




	Total Traffic for the Analyzed Period	Daily Average	Busiest Day of the Week	Distribution	
				IN	OUT
Pedestrians	1,795	58	Thursday	48	52
Cyclists	5,022	162	Sunday	49	51

IN: Eastbound

OUT: Westbound

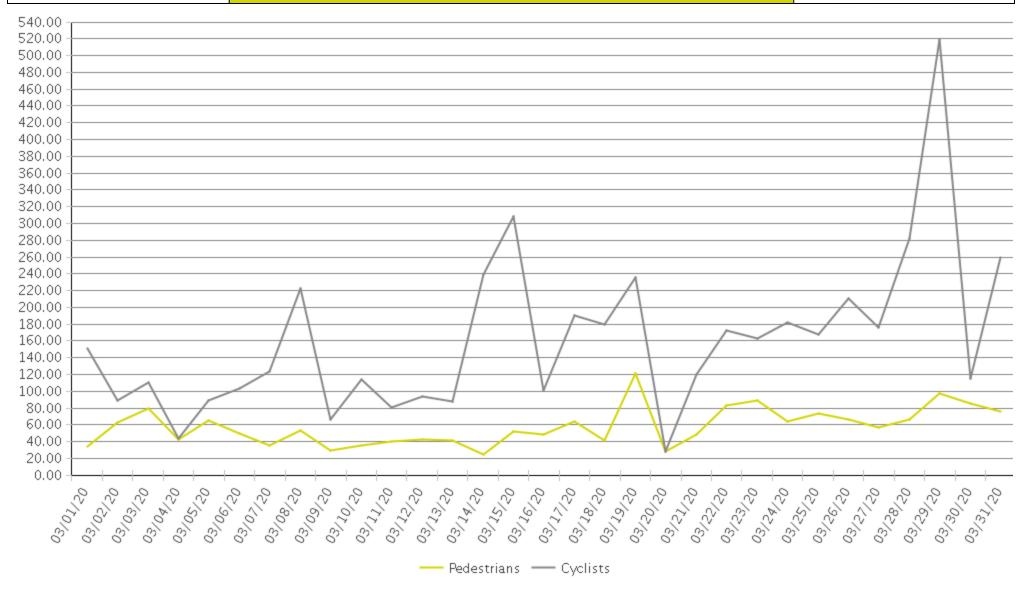






## **Brays Bayou Trail at Wheeler/Spur 5**

Period Analyzed: Sunday, March 01, 2020 to Tuesday, March 31, 2020

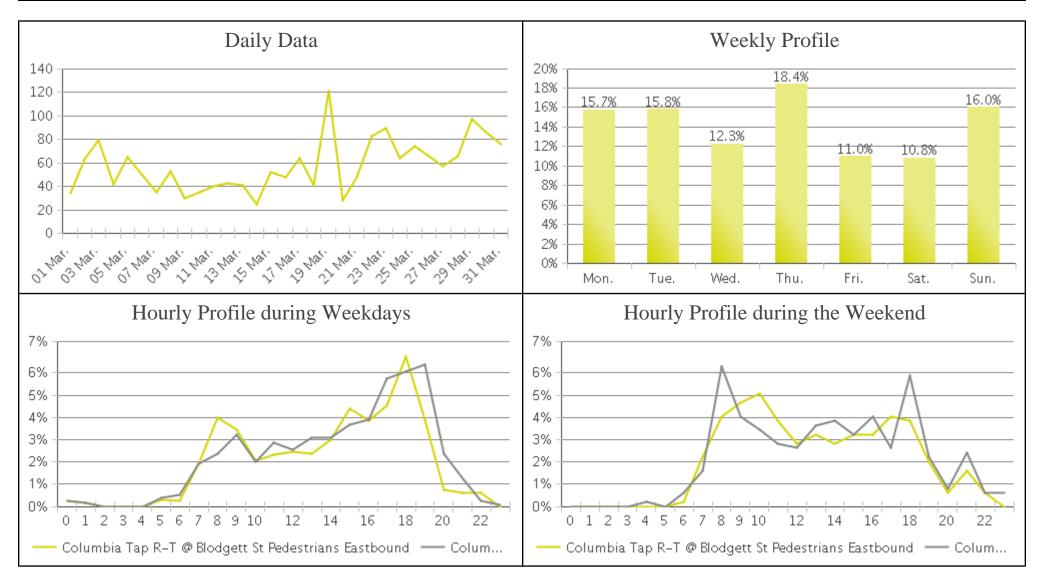




## **Brays Bayou Trail at Wheeler/Spur 5 (Ped...**



Period Analyzed: Sunday, March 01, 2020 to Tuesday, March 31, 2020





## **Brays Bayou Trail at Wheeler/Spur 5 (Cyc...**

Period Analyzed: Sunday, March 01, 2020 to Tuesday, March 31, 2020



