MKT Trail at 5th St (Heights) June 2021 Report

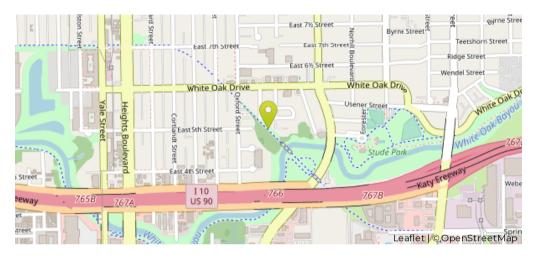


4**6/C**

Christopher Whaley, christopher.whaley@hgac.com 07/01/2021

June 1, 2021 → June 30, 2021

Counting Sites Map





Monthly Updates:

The bridge to the east of this counter remains closed and we suspect that this may be the reason no bicyclists have been recorded.

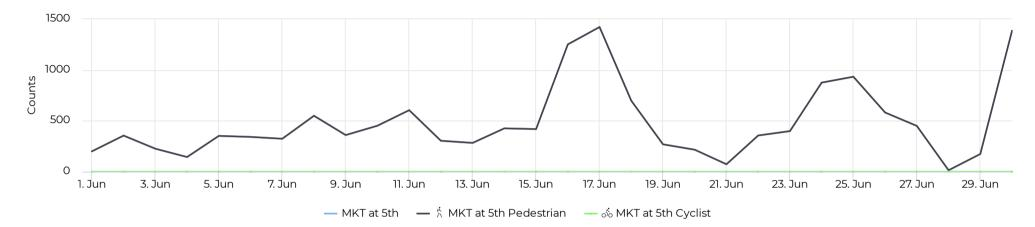


Key Figures Summary

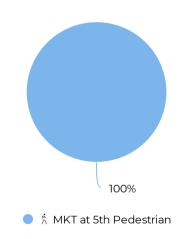
Site	Total	Average	Peak Count	Peak Period
MKT at 5th	14,444	481	1,423	Thu Jun 17, 2021
MKT at 5th Pedestrian	14,444	481	1,423	Thu Jun 17, 2021
Pedestrians SB	13,486	450	1,384	Wed Jun 30, 2021
Pedestrians NB	958	32	85	Tue Jun 1, 2021
MKT at 5th Cyclist	0	0	0	Sat Jun 19, 2021
Bicycles SB	0	0	0	Sun Jun 20, 2021
Bicycles NB	0	0	0	Wed Jun 16, 2021



Time Series

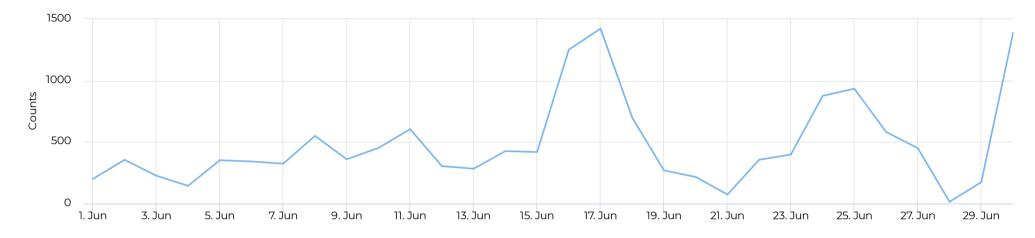


Distribution

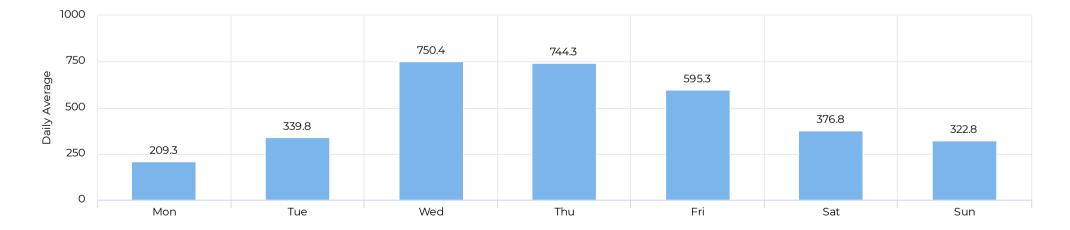




Daily Data (Pedestrian)

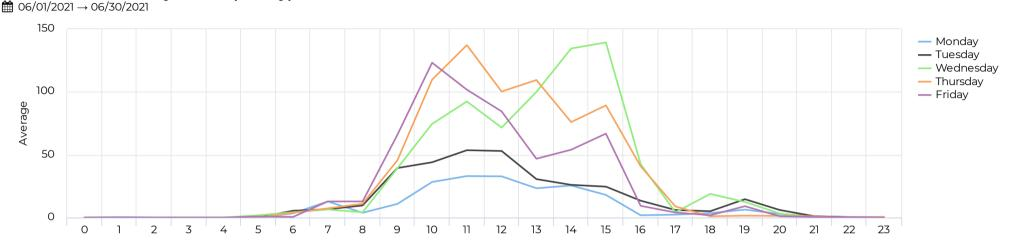


Pedestrian Profile (Daily)

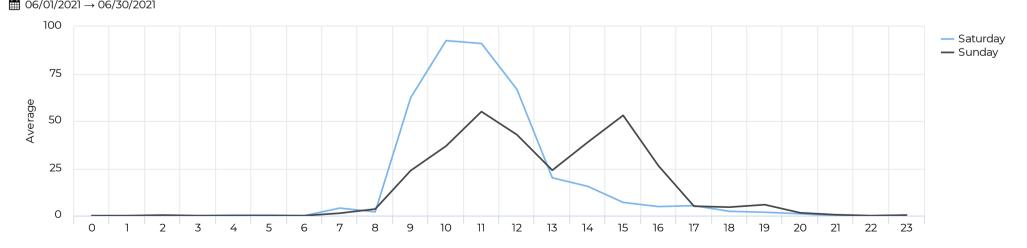




Pedestrian - Weekday Profile (Hourly) ∰ 06/01/2021 → 06/30/2021



Pedestrian - Weekend Profile (Hourly) description = 06/30/2021





Cyclist Total (Daily)

