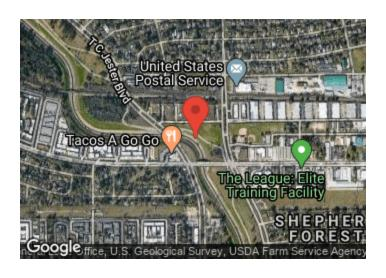


White Oak Trail at 34th St

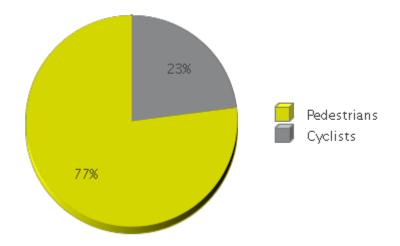
Period Analyzed: Wednesday, April 01, 2020 to Thursday, April 30, 2020







	Total Traffic for the Analyzed	Daily Average	Busiest Day of the Week	Distribution	
	Period	,		IN	OUT
Pedestrians	54,748	1,825	Monday	71	29
Cyclists	16,299	543	Sunday	85	15



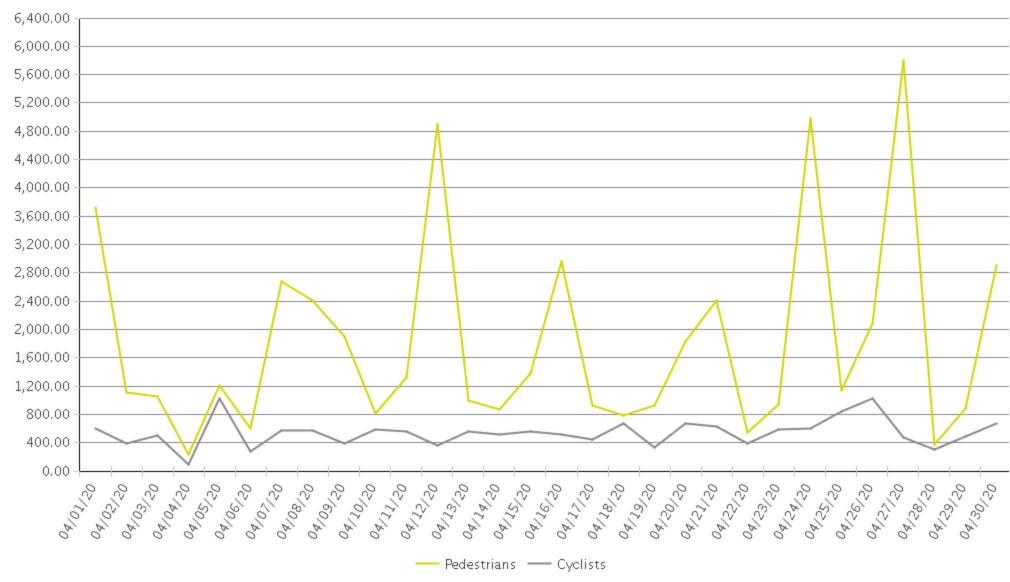
06/25/2020



White Oak Trail at 34th St



Period Analyzed: Wednesday, April 01, 2020 to Thursday, April 30, 2020

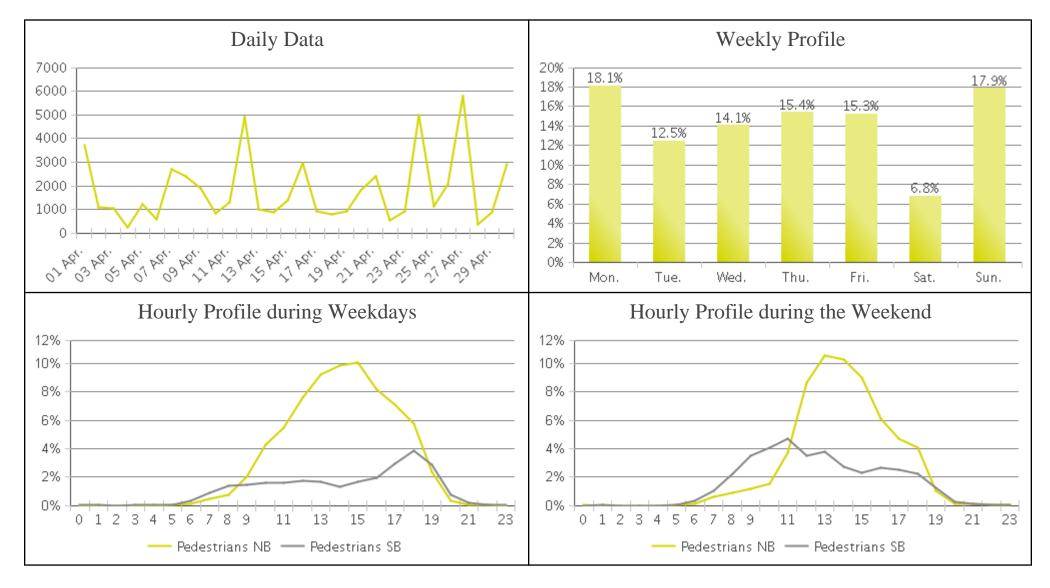




White Oak Trail at 34th St (Pedestrians)



Period Analyzed: Wednesday, April 01, 2020 to Thursday, April 30, 2020





White Oak Trail at 34th St (Cyclists)

Period Analyzed: Wednesday, April 01, 2020 to Thursday, April 30, 2020



