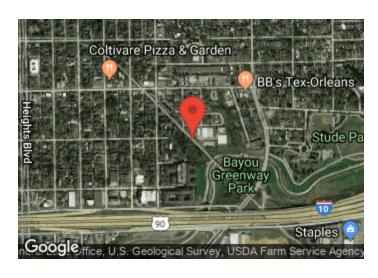


MKT Trail at 5th St (Heights)

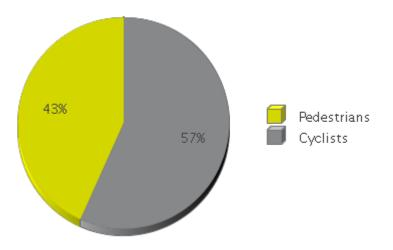
Period Analyzed: Monday, April 01, 2019 to Tuesday, April 30, 2019





4	A CONTRACTOR OF THE PARTY OF TH
	l years
3	YUG12113100 /G_x2_2d / SH010/ SFR +33 6 14 96 37 94

	Total Traffic for the Analyzed Period	Daily Average	Busiest Day of the Week	Distribution	
				IN	OUT
Pedestrians	14,049	502	Sunday	99	1
Cyclists	18,406	657	Sunday	94	6



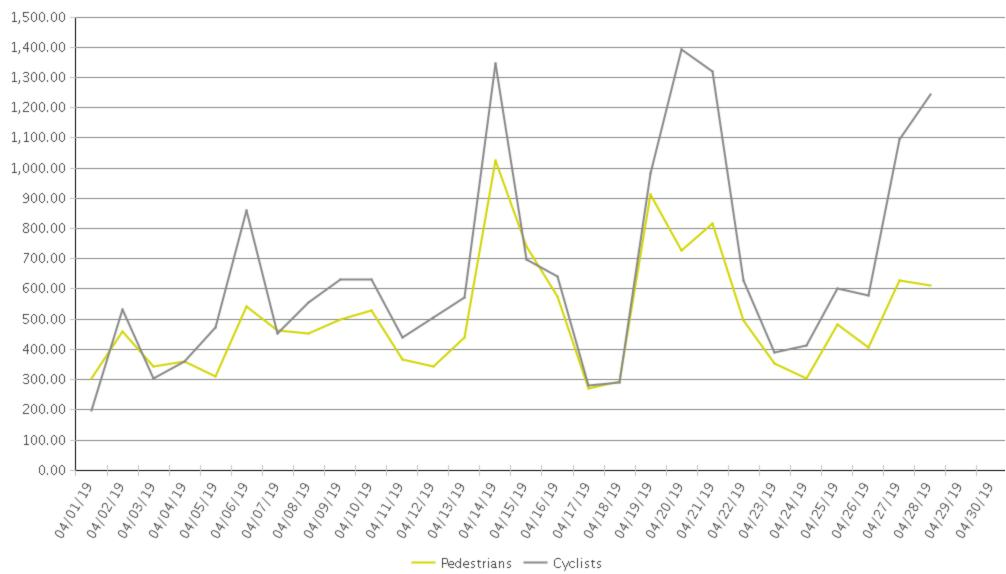
05/22/2019



MKT Trail at 5th St (Heights)



Period Analyzed: Monday, April 01, 2019 to Tuesday, April 30, 2019

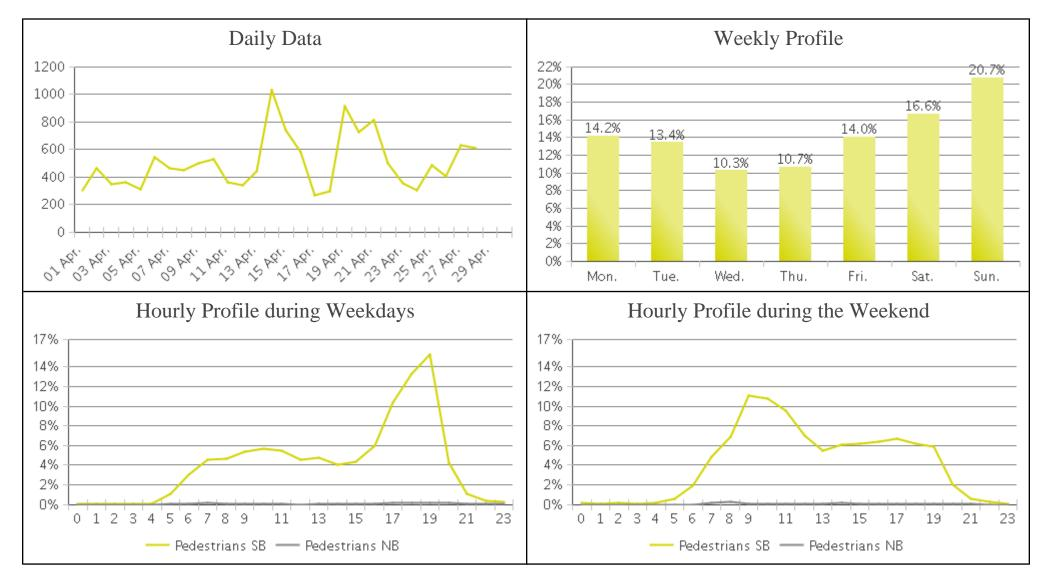




MKT Trail at 5th St (Heights) (Pedestria...



Period Analyzed: Monday, April 01, 2019 to Tuesday, April 30, 2019





MKT Trail at 5th St (Heights) (Cyclists)

Period Analyzed: Monday, April 01, 2019 to Tuesday, April 30, 2019



