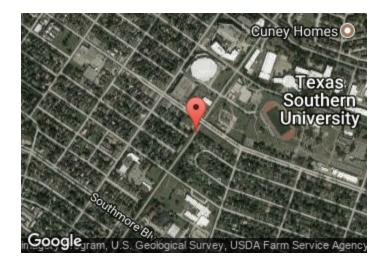


Columbia Tap Trail at Blodgett

Period Analyzed: Sunday, April 01, 2018 to Monday, April 30, 2018

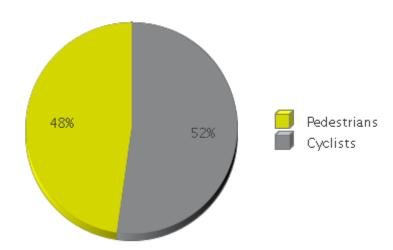




	Total Traffic for the Analyzed Period	Daily Average	Busiest Day of the Week	Distribution	
				IN	OUT
Pedestrians	3,675	123	Tuesday	49	51
Cyclists	4,021	134	Sunday	52	48

IN: Northbound

OUT: Southbound



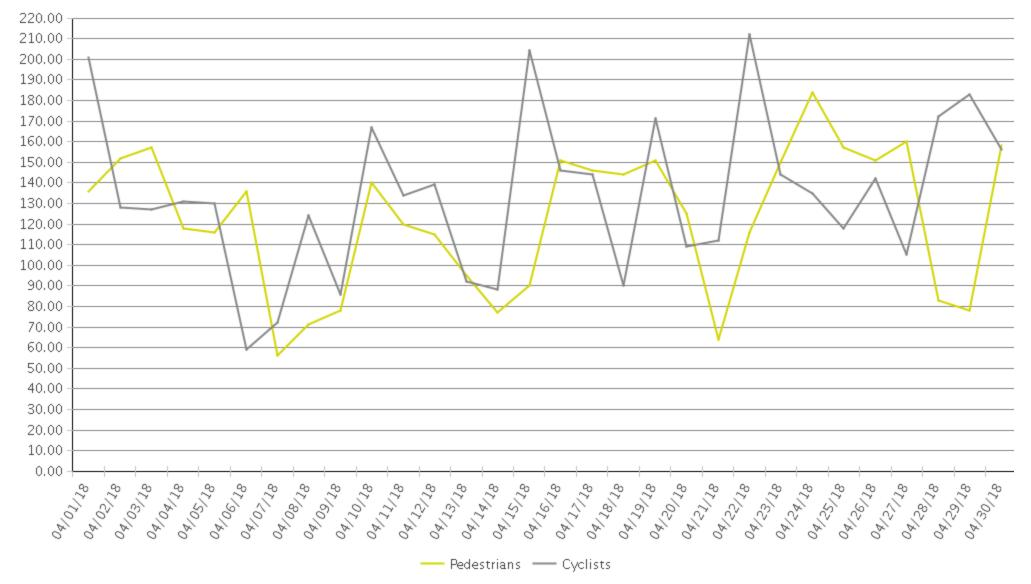




Columbia Tap Trail at Blodgett

Period Analyzed: Sunday, April 01, 2018 to Monday, April 30, 2018



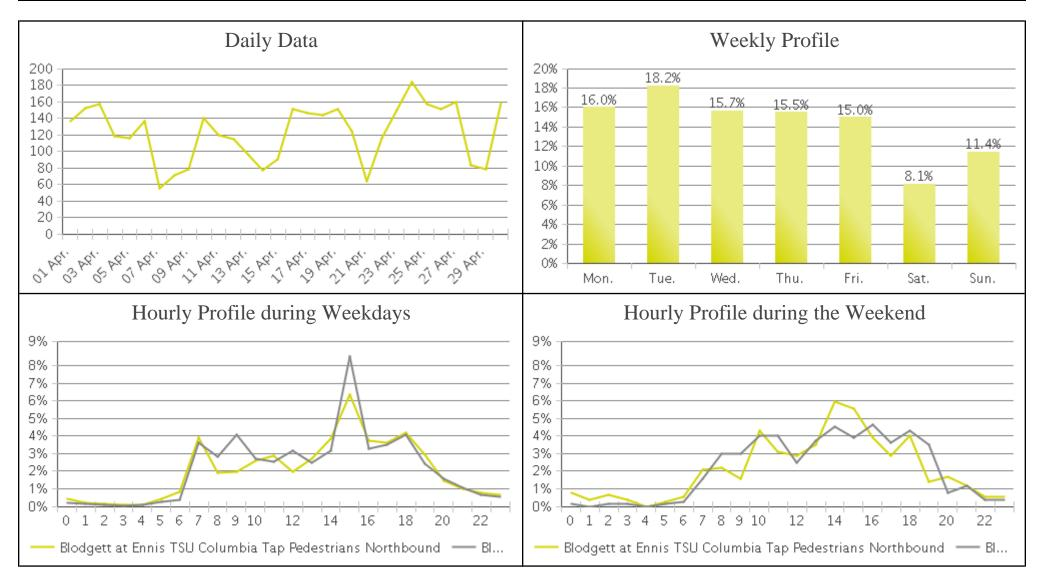




Columbia Tap Trail at Blodgett (Pedestri...

Period Analyzed: Sunday, April 01, 2018 to Monday, April 30, 2018







Columbia Tap Trail at Blodgett (Cyclists...

Period Analyzed: Sunday, April 01, 2018 to Monday, April 30, 2018

