# White Oak Trail at 34th St April 2022 Report

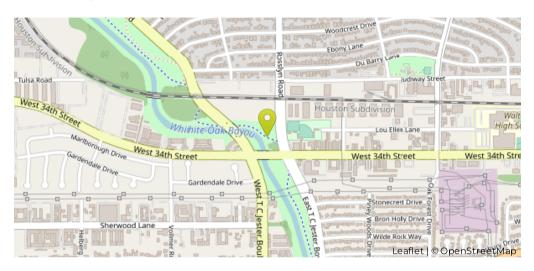




Christopher Whaley, christopher.whaley@hgac.com 05/01/2022

April 1, 2022 → April 30, 2022

#### **Counting Sites Map**





#### **Monthly Updates:**

We are aware that this counter is only recording pedestrian data. While we believe it is an accurate count, we deployed a secondary counter in mid-December to verify this. We will publish this data beginning next month as a companion to the official Eco-Visio data.

April 1, 2022 → April 30, 2022

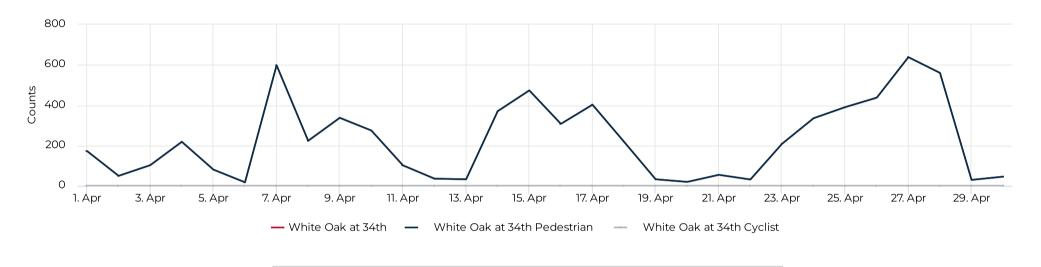
## Key Figures Summary

Site	Total ▼	Daily Average	Peak Day	Peak Count
White Oak at 34th	6,786	226	Wed Apr 27, 2022	638
White Oak at 34th Pedestrian	6,786	226	Wed Apr 27, 2022	638
Pedestrians NB	6,772	226	Wed Apr 27, 2022	638
Pedestrians SB	14	0	Tue Apr 5, 2022	3
White Oak at 34th Cyclist	0	0	Sat Apr 9, 2022	0
Bicycles NB	0	0	Tue Apr 19, 2022	0
Bicycles SB	0	0	Fri Apr 1, 2022	0

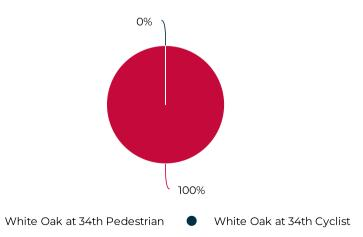


April 1, 2022 → April 30, 2022

#### Daily traffic



#### Distribution



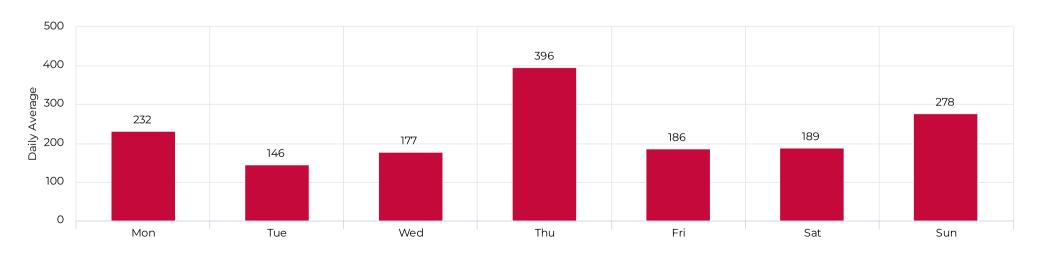


April 1, 2022 → April 30, 2022

#### Daily Data (Pedestrian)



#### Pedestrian Profile (Daily)





April 1, 2022 → April 30, 2022

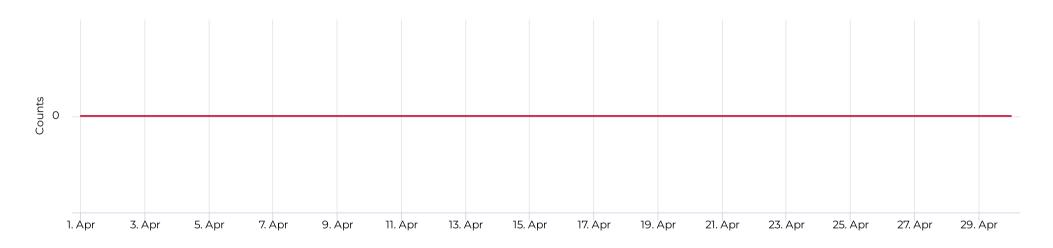
No Data

No Data

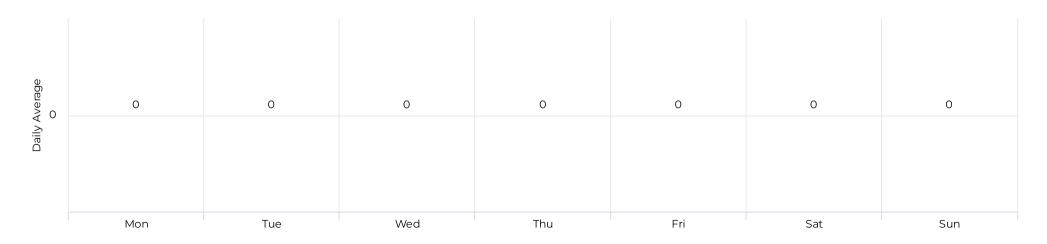


April 1, 2022 → April 30, 2022

#### Cyclist Total (Daily)



### Cyclist Profile (Daily)





April 1, 2022 → April 30, 2022

No Data

No Data