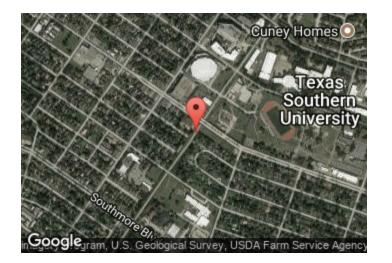


## **Columbia Tap Trail at Blodgett**

Period Analyzed: Tuesday, May 01, 2018 to Thursday, May 31, 2018

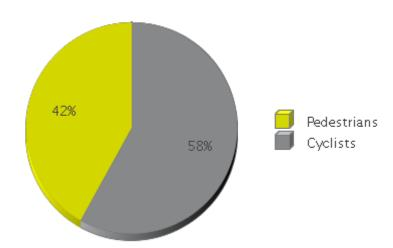




	Total Traffic for the Analyzed Period	Daily Average	Busiest Day of the Week	Distribution	
				IN	OUT
Pedestrians	3,165	102	Tuesday	53	47
Cyclists	4,377	141	Sunday	57	43

IN: Northbound

OUT: Southbound



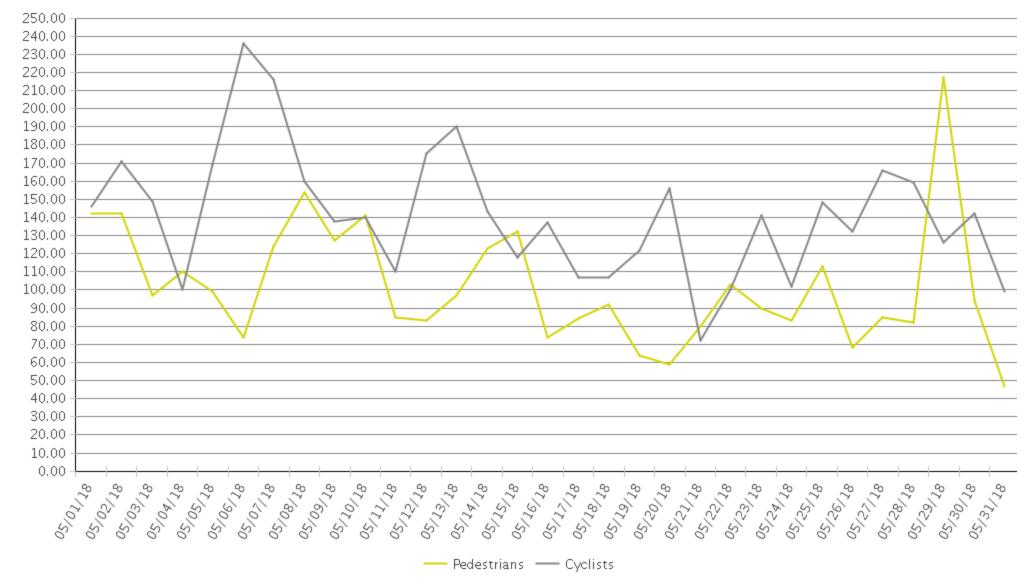




## **Columbia Tap Trail at Blodgett**

Period Analyzed: Tuesday, May 01, 2018 to Thursday, May 31, 2018



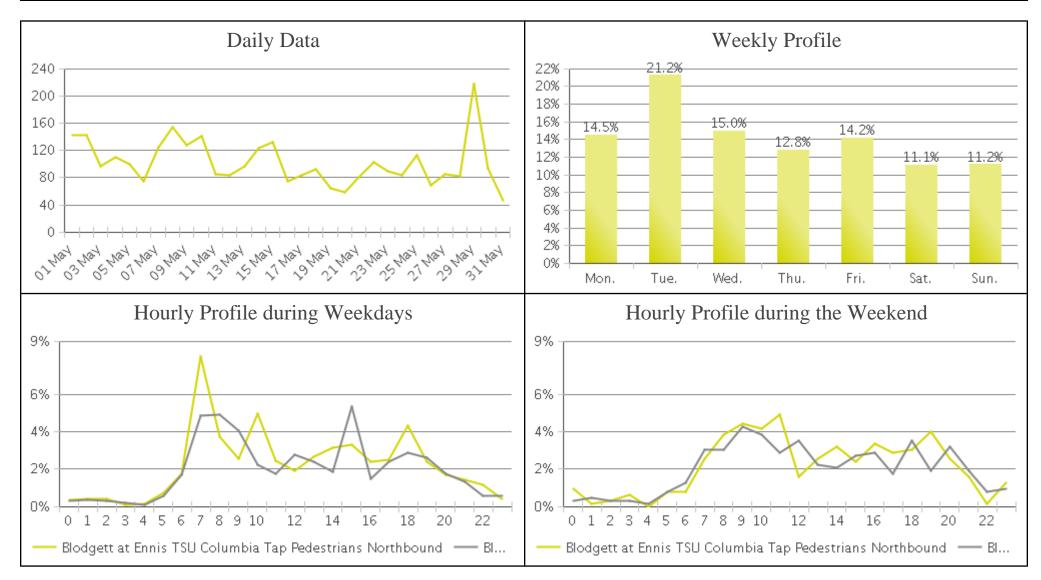




## **Columbia Tap Trail at Blodgett (Pedestri...**

Period Analyzed: Tuesday, May 01, 2018 to Thursday, May 31, 2018







## **Columbia Tap Trail at Blodgett (Cyclists...**

Period Analyzed: Tuesday, May 01, 2018 to Thursday, May 31, 2018



