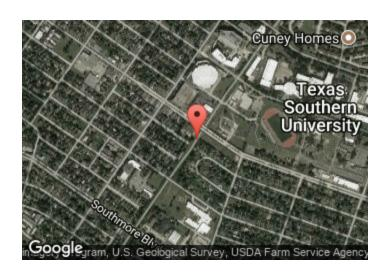


Columbia Tap Trail at Blodgett

Period Analyzed: Thursday, March 01, 2018 to Saturday, March 31, 2018

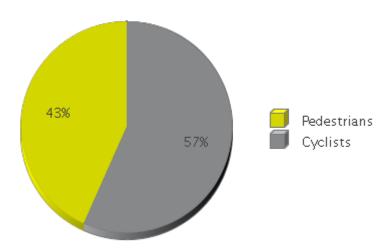






	Total Traffic for the Analyzed Period	Daily Average	Busiest Day of the Week	Distribution	
				IN	OUT
Pedestrians	3,399	110	Thursday	50	50
Cyclists	4,446	143	Saturday	51	49

IN: Northbound OUT: Southbound



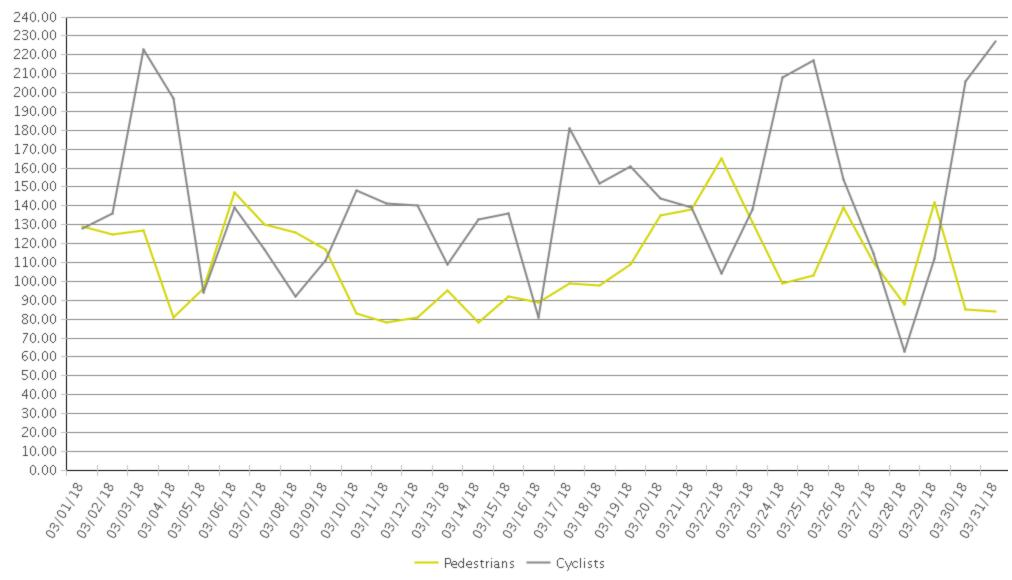
04/06/2018



Columbia Tap Trail at Blodgett



Period Analyzed: Thursday, March 01, 2018 to Saturday, March 31, 2018

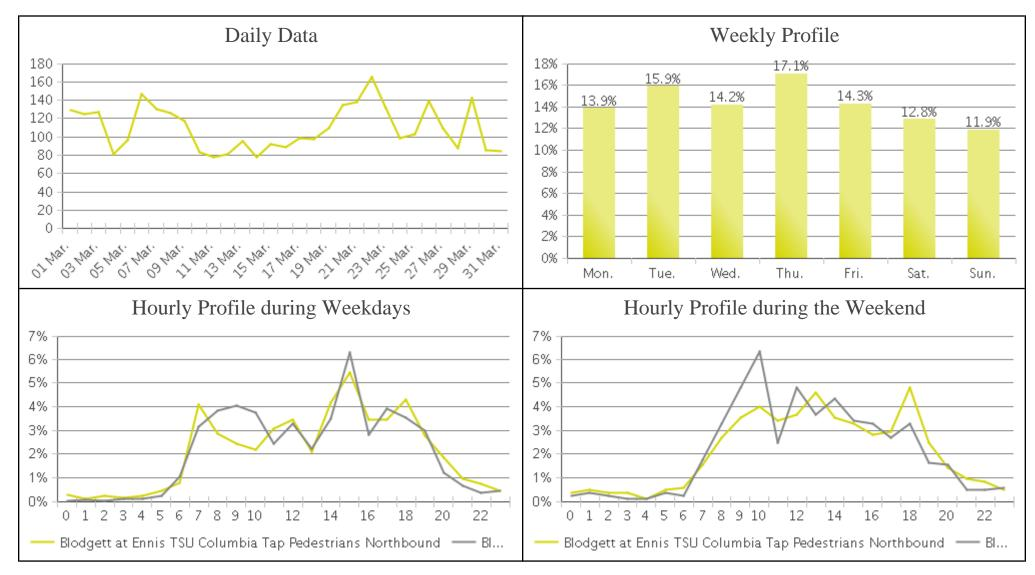




Columbia Tap Trail at Blodgett (Pedestri...

Period Analyzed: Thursday, March 01, 2018 to Saturday, March 31, 2018







Columbia Tap Trail at Blodgett (Cyclists...

Period Analyzed: Thursday, March 01, 2018 to Saturday, March 31, 2018



