

## White Oak Trail at 5th St

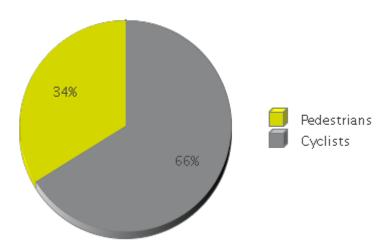
Period Analyzed: Saturday, April 01, 2017 to Sunday, April 30, 2017







	Total Traffic for the Analyzed Period	Daily Average	Busiest Day of the Week	Distribution	
				IN	OUT
Pedestrians	3,384	376	Saturday	68	32
Cyclists	6,621	736	Saturday	66	34



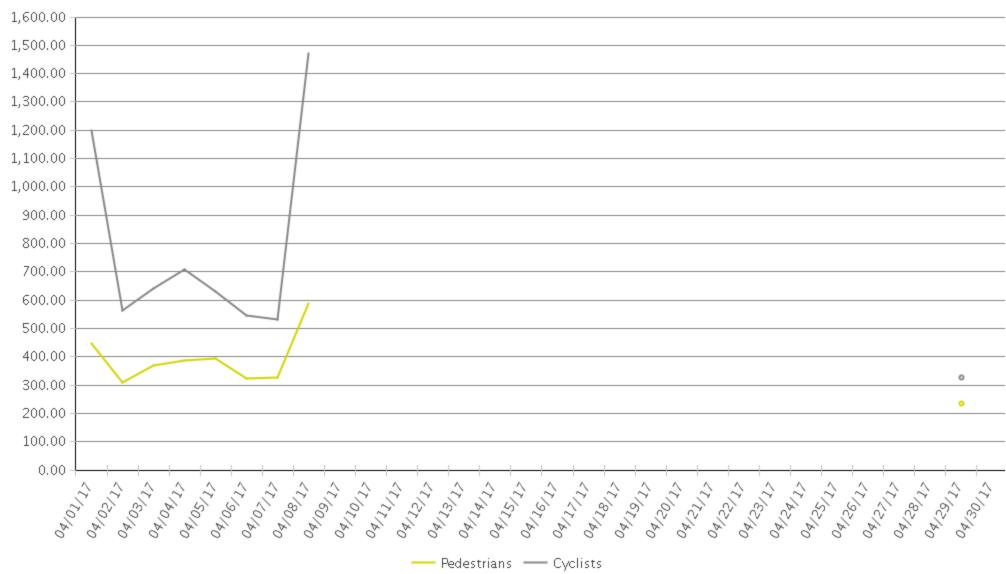
06/15/2017



## White Oak Trail at 5th St



Period Analyzed: Saturday, April 01, 2017 to Sunday, April 30, 2017

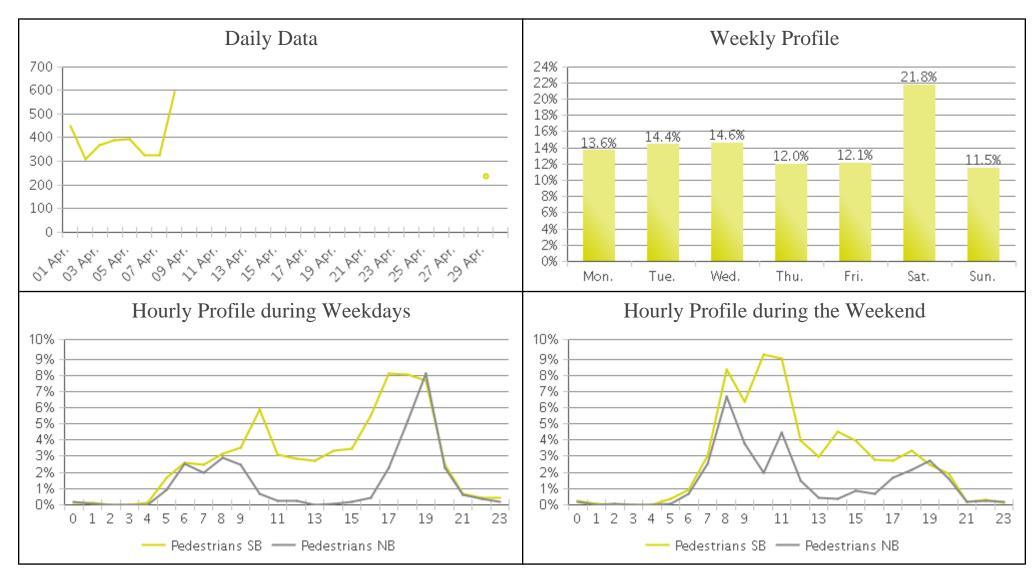




## White Oak Trail at 5th St (Pedestrians)

Period Analyzed: Saturday, April 01, 2017 to Sunday, April 30, 2017







## White Oak Trail at 5th St (Cyclists)



Period Analyzed: Saturday, April 01, 2017 to Sunday, April 30, 2017

