MEETING OF THE RTP SUBCOMMITTEE HOUSTON-GALVESTON AREA COUNCIL

MEMBERS PLEASE USE THE TEAMS INVITATION

TELECONFERENCE PARTICIPATION VIA MICROSOFT TEAMS

<u>+1 346-262-0140</u> United States, Houston (Toll) Conference ID: 641 945 004#

August 17, 2022 1:30PM

AGENDA

- 1. Call to Order Roll Call Attendance
- 2. Acceptance of Minutes *From meeting of July 13, 2022*
- 3. Reliability, Congestion, and Air Quality Performance Measures (Karen Owen)
- 4. 2045 RTP Update (Mike Burns)
 - a. Review Visioning Survey responses
 - b. Phase 2 Outreach
- 5. Announcements
 - a. Next TPC Meeting August 26, 2022 at 9:30AM (Hybrid)
 - b. Next TAC Meeting September 14, 2022 at 9:30AM (Hybrid)
 - c. Next RTP Subcommittee Meeting September 21, 2022 at 1:30PM (Teleconference)
- 6. Adjourn

PTP Subcommittee Poster

KIP SUBCUIIIIIIIEE KUSIEI								
Nominated Position	Primary-Name	Organization	Alternate-Na					
Local Government	Morad Kabiri	City of Friendswood	Jildardo Arias					
Transit	Perri D'Armond	Fort Bend County	Stacy Slawinski					
Active Transportation	Joe Cutrufo	Bike Houston	Nikki Knight					
Airport	Bill Zrioka	Houston Airport System	Marcel Allen					
Business Interest	Elizabeth Whitton	Energy Corridor	Elijah Williams					
Citizen Interest	Andrea French	Scenic Houston	Jonathan Brooks					
Environmental	Harrison Humphreys	Air Alliance Houston	Vacant					
Local Government	Todd Stephens	The Woodlands Township	Ruthanne Haut					

Brazoria County

City of Pearland

Harris County

Waller County

Port of Houston

Port of Freeport

TxDOT-HOU

TxDOT-BMT

Harris County

METRO

GCRD

City of League City

City of Houston-P&D

City of Sugar Land

Karen McKinnon

Hon. John Bowen

Robert Upton, P.E.

Loyd Smith, P.E.

Monique Johnson

Katherine Parker

Charles Airiohuodion

David Fields

Yancy Scott

Bruce Mann

Mike Wilson

Lisa Collins

Ken Fickes

Taylor Marcantel

Vacant

Local Government

Planning

Port

Port

State

State

Toll Road

Transit

Transit

Organization

City of Friendswood

SE Management Dist.

Houston Airport System

The Woodlands Township

City of Houston - Planning

Fort Bend County

Energy Corridor

Brazoria County

City of Pearland

Harris County

Liberty County

Port of Houston

TxDOT-HOU

TxDOT-BMT

Harris County

METRO

Port of Galveston

TSU

City of League City

City of Sugar Land

LINK Houston

Alternate-Name

Matt Hanks

Peter Eccles

Brannan Hicks

Hon. Jay Knight

Carol Lewis, PhD

Rick Ramirez

Rohit Saxena

Rodger Rees

Scott Ayres

Jose Pulido

Vacant

Jeffrey English

Vernon Chambers

Christopher Sims

Rajendra Shrestha

MEETING OF THE RTP SUBCOMMITTEE HOUSTON-GALVESTON AREA COUNCIL TELECONFERENCE PARTICIPATION VIA MICROSOFT TEAMS July 13, 2022

1:30PM Minutes

Member Attendance:

Primary-Name	Present	Alternate-Name	Present			
Morad Kabiri	Yes	Jildardo Arias	Yes			
Perri D'Armond	Yes	Stacy Slawinski	No			
Joe Cutrufo	No	Nikki Knight	No			
Bill Zrioka	No	Marcel Allen	No			
Elizabeth Whitton	No	Elijah Williams No				
Andrea French	No	Jonathan Brooks	Yes			
Harrison Humphreys	Yes	VACANT	No			
Todd Stephens	No	Ruthanne Haut	No			
Karen McKinnon	No	Matt Hanks	No			
Hon. John Bowen	No	Christopher Sims	Yes			
Robert Upton, P.E.	Yes	Rajendra Shrestha	No			
David Fields	Yes	Peter Eccles	No			
Loyd Smith, P.E.	Yes	Brannan Hicks	No			
Monique Johnson	Yes	Rick Ramirez	Yes			
Yancy Scott	Yes	Hon. Jay Knight	No			
Katherine Parker	No	Carol Lewis, PhD	No			
Bruce Mann	Yes	Rohit Saxena	No			
Mike Wilson	Yes	Rodger Rees	No			
Charles Airiohuodion	Yes	Jeffrey English	Yes			
Lisa Collins	Yes	Scott Ayres	No			
VACANT	No	VACANT	No			
Ken Fickes	Yes	Vernon Chambers	Yes			
Taylor Marcantel	Yes	Jose Pulido	Yes			

Others Present: Amy Skicki, Caroline Bailey, Adam Beckom, Daniel Brassil, Catherine McCreight, Vernon Chambers, Andrew DeCandis, Eliza Paul, Carrie Evans, David Fink, Shixin Gao, James Garland, Veronica Green, Harrison Humphreys (Guest), Fizza Hassan, Anita Hollmann, Allie Isbell, Jeffrey English, Ayo Jibowu, Catherine Kato, Stephen Keen, Megan Kennison, Justin Kuzila, Vishu Lingala, Lisa Collins, Mike Wilson, Monique Johnson, Carlene Mullins, Frank Pagliei, Craig Raborn, Alan Rodenstein, Loyd Smith, Tim (Guest), Tim (Guest), Veronica Waller, Christopher Whaley

Staff Participating:

Mike Burns, Karen Owen

1. Call to Order

- Chair Morad Kabiri called the meeting to order at 1:33PM and conducted roll call to ensure a quorum.
- o Morad Kabiri confirmed that a quorum was present.

2. Acceptance of Minutes

- o Ken Fickes made a motion to approve, Jonathan Brooks seconded.
- o The motion was approved unanimously.

- 3. Reliability, Congestion, and Air Quality Performance Measures (Karen Owen)
 - o Karen Owen gave a presentation on reliability, congestion and air quality federal performance measures. She mentioned the differences between reliable and unreliable trips (Level of Travel Time Reliability), differences in reliability between interstate and non-interstate NHS, what affects reliability levels (COVID, population increases, etc), and recommendations for LOTTR and TTR (Truck Travel Reliability).
 - Karen mentions staff recommends new performance measures in peak hour excessive delay, as well as percentage of non-single occupant vehicles for 2024 and 2026
 - Karen says we did not meet performance targets for CMAQ (Congestion Mitigation Air Quality) and going forward we are modifying future targets.
 - Karen provided a timeline of pertinent dates for federal performance measures before ending the presentation
 - Comments/Questions
 - Bruce Mann asks for clarification on CMAQ slides, which Karen provides.
 - Harrison Humphreys asks how to isolate emission productions by project
 - Karen says TIP projects that are obligated have emission totals and are reported, which leads to the totals.
 - Loyd Smith asks for clarification on federal performance measures and if this data is useful for project selection, etc.
 - Karen mentions federal measures are solely about the NHS
 - Craig Raborn states tools are in the works on measuring the effects that projects have on achieving federal performance measures.
 - David Fields asks if H-GAC receives any guidance, Karen says no.
 - He also says that if occupancy goes up, delay goes down per person and believes that is compelling and should be in the RTP
 - Mike Burns mentions that this may be better served in the CMP, but open to this.
 - Charles Airohuodion asks about non-interstate NHS LOTTR federal performance measures and constructions affect
 - Karen says that construction makes the system less reliable.
 - Ken Fickes had a comment on LOTTR
 - o There was no further discussion
- 4. 2045 RTP Updating Visioning Phase Update (Mike Burns)
 - Mike Burns briefly summarized the updating schedule and visioning outreach efforts, which included surveying, in-person meetings, and a virtual meeting on June 2. He also encouraged help in spreading the word to participate in the visioning survey. Mike also shared current statistics on the engagement tools and gave next steps in the RTP process.
 - Loyd Smith mentions that teleworking isn't a representative sample.
 - Loyd asks about 30 day stop control after fatality, Mike mentions this idea is to bring up intersection safety issue (not from H-GAC staff).
 - Yancy Scott talks about right turn lanes and is a fan of roundabouts
 - Jose Pulido says CIG is used for METRO buses.
 - Perri D'Armond interested in freight shuttle to decrease emissions
 - Would move freight quickly and efficiently and truck drivers would not lose their jobs.
 - Would also relieve workforce shortages of drivers with CDL licensing.

- o There was no further discussion.
- 5. 2045 RTP Update Other Elements for Discussion (Mike Burns)
 - a. Parking
 - Mike Burns presented topics related to regional parking assets, including solutions to contribute to a congestion relief program, commercial motor vehicle parking facilities assessment, and electric vehicle charging infrastructure. Parking benefits districts, curb lane management, park and ride potential locations via METRONext were also mentioned.
 - David Fields expanded on parking
 - o Taylor Marcantel from METRO recommended park and ride improvements
 - Perri D'Armond spoke about Park and Ride in FBC and a Park and Ride at UH-Sugar Land
 - Looking at all options to bring people in and take them out of Fort Bend County.
 - o Justin Kuzila spoke about TOD working group
 - Ken Fickes added to the discussion.
 - Mike Burns mentions the TxDOT Truck Parking Study and TxDOT Electric Vehicle Charging Plan
 - Charles expounds further on these two TxDOT initiatives

b. Resiliency

 Mike Burns presented an overview of required regional activities related to resilience, including federal planning process requirements and the need to develop a Resilience Improvement Plan.

c. Bipartisan Infrastructure Law

- Mike Burns presented some elements of the BIL related to MPO activities for discussing, such as what is MPO specific programs for funding and MPO changes.
- o There was no further discussion

6. Announcements

- a. Next TAC Meeting July 20, 2022 at 9:30AM (Teleconference)
- b. Next TPC Meeting July 29, 2022 at 9:30AM (Teleconference)
- c. Next RTP Subcommittee Meeting August 10, 2022 at 1:30PM (Teleconference)
 - o Morad Kabiri mentioned upcoming meetings over the next month.

7. Adjourn

o Morad Kabiri asked for any other comments. Hearing none, the Chair declared the meeting adjourned at 2:56PM.

Minutes submitted by: Stephen Keen



Performance Measures

Reliability

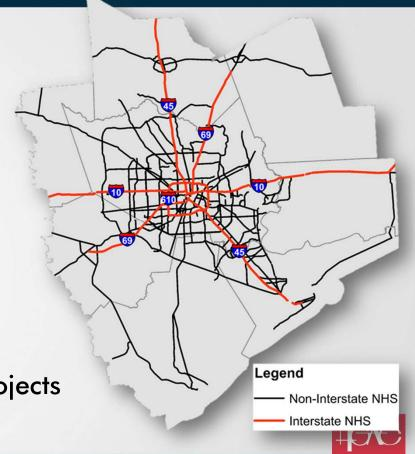
Personal & Truck Travel

Congestion

- Peak Hour Excessive Delay
- Non-Single Occupancy Vehicles

Air Quality

Tailpipe emissions reduced from CMAQ projects




Reliability, Congestion & Air Quality



- 2022 Performance Reporting is based on 2021 data & traffic conditions
- 2024 and 2026 Target Setting
 - Can adjust 2026 targets in two years
- No penalties if targets aren't met



Target Setting Considerations



- Pandemic impacted travel patterns
- Working from Home increased
- Population growth
- 2022 Actual Performance based on 2021 data considered an outlier.

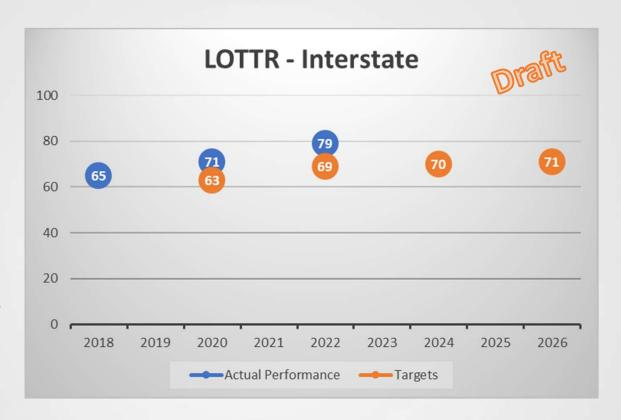


Percentage of Reliable Person-Miles (Annual)

Level of Travel
Time Reliability
(LOTTR) =
Ratio of the
80th percentile
(bad traffic) / 50th
percentile (normal

Example: For a 30-minute trip:

- Reliable = 30 to 45 mins.
- Unreliable = 45 mins. or longer



Targets met in 2020 and 2022



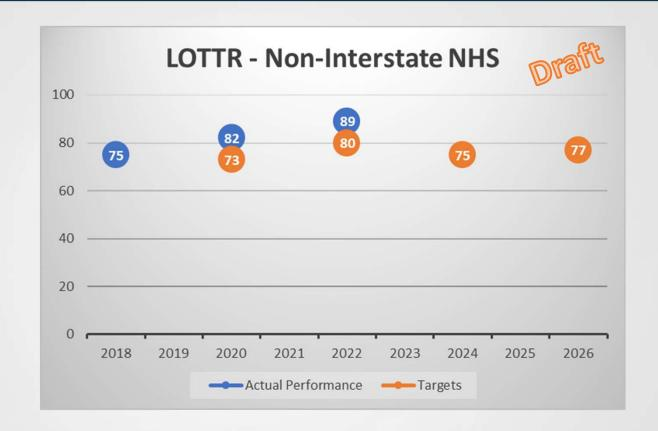


Percentage of Reliable Personal Miles (Annual)

Level of Travel
Time Reliability
(LOTTR) =
Ratio of the
80th percentile
(bad traffic) / 50th
percentile (normal

Example: For a 30-minute trip:

- Reliable = 30 to 45 mins.
- Unreliable = 45 mins. or longer



Targets met in 2020 and 2022



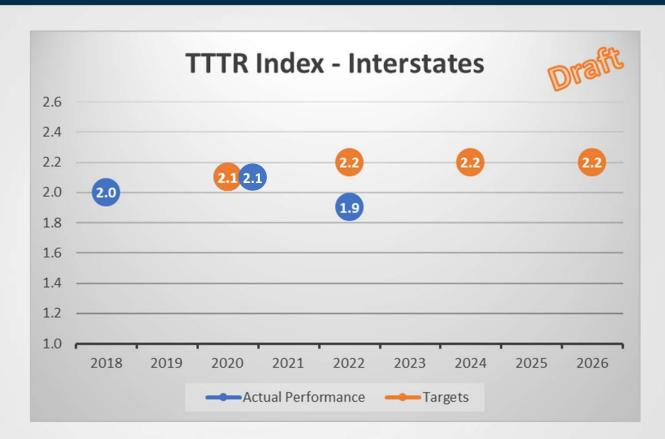


Truck Travel Time Reliability Index

Ratio of 95th (very bad traffic) percentile / 50th (normal) percentile

Truck Travel Time
Reliability (TTTR) Index time a truck driver adds
to a median trip length
to arrive on-time, 95%
of the time.

Example: What is normally a trip of 30 minutes X 2.1 (truck index) = 63 mins.



Targets met in 2020 and 2022





Project Types & Strategies



- Transportation Improvement Program (TIP)
- Regional Transportation Plan (RTP)
- Tow and Go Program
- TranStar
- Commute Solutions
- TxDOT's Connect Smart app









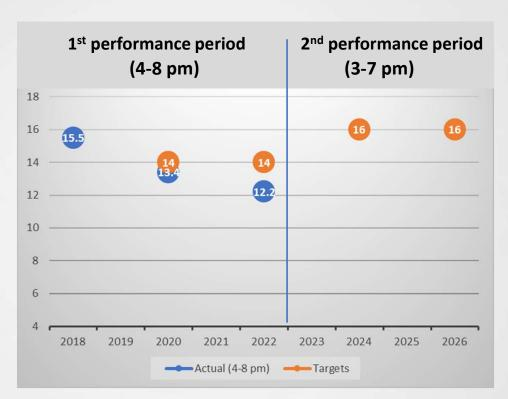
Peak Hour Excessive Delay

The annual average hours of extra travel time on the National Highway System in excessive conditions.

Peak Periods (Mon-Fri)
AM Peak (6-10 am)
PM Peak (4-8 pm) less delay or
(3-7 pm) more delay

For a speed limit of 60 mph (60% of 60 mph), the excessive delay occurs below 36 mph.

Houston Urban Area





Targets met in 2020 and 2022





Peak Hour Excessive Delay

The annual average hours of extra travel time on the National Highway System in excessive conditions.

Mon. – Fri. Peak Periods AM Peak (6-10 am) PM Peak (4-8 pm) less delay or (3-7 pm) more delay

For a speed limit of 60 mph (60% of 60 mph), the excessive delay occurs below 36 mph.







New target setting requirement for 2024 & 2026



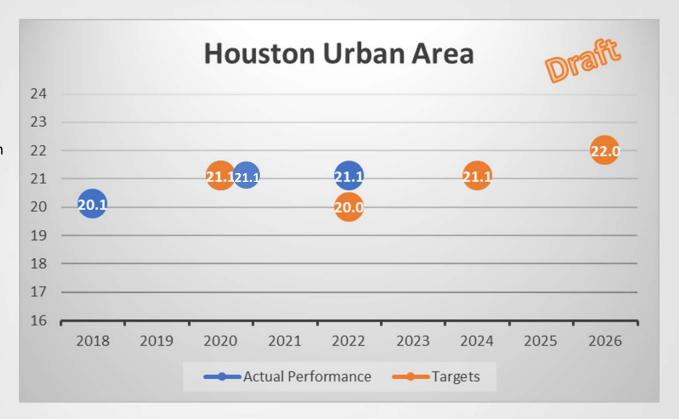


Percent of Non-Single Occupant Vehicle Trips

Percent of Work Trips made in Non-Single Occupant Vehicles:

- Carpooling
- Riding public transportation
- Walking
- Bicycling
- Working from home
- Taxicab, motorcycle or other means

American Community Survey 5-year averages



Targets met in 2020 and 2022



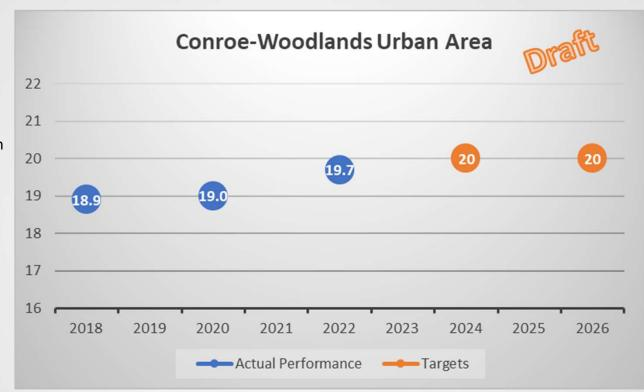


Percent of Non-Single Occupant Vehicle Trips

Percent of Work Trips made in Non-Single Occupant Vehicles:

- Carpooling
- Riding public transportation
- Walking
- Bicycling
- · Working from home
- Taxicab, motorcycle or other means

American Community Survey 5-year averages



New target setting requirement for 2024 & 2026





Congestion Mitigation Air Quality (CMAQ)

On-Road Mobile Source Emission Reductions (kg/day)

NOx and VOC emission reductions from CMAQ projects that went to construction in FY 2018 to 2021.

Nitrogen Oxides (NOx) Volatile Organic Compounds (VOC)

1 st Performance Period (FY 2018 – 2021)	NOx	VOC		
4-Year Targets	1,429.077	234.604		
4-Year Actuals	1,383.040	98.863		
Difference	(46.037)	(135.741)		

4-Year Targets were not met





CMAQ Air Quality – Future Targets

On-Road Mobile Source Emission Reductions (kg/day)

2nd Performance Period (FY 2022 – 2025)	NOx	VOC		
2-Year Targets	221.251	69.939		
4-Year Targets	601.465	172.864		



Applied a project delivery success rate from TIP projects the 1st performance period to future TIP projects in the 2nd performance period.

Nitrogen Oxides (NOx)
Volatile Organic Compounds (VOC)



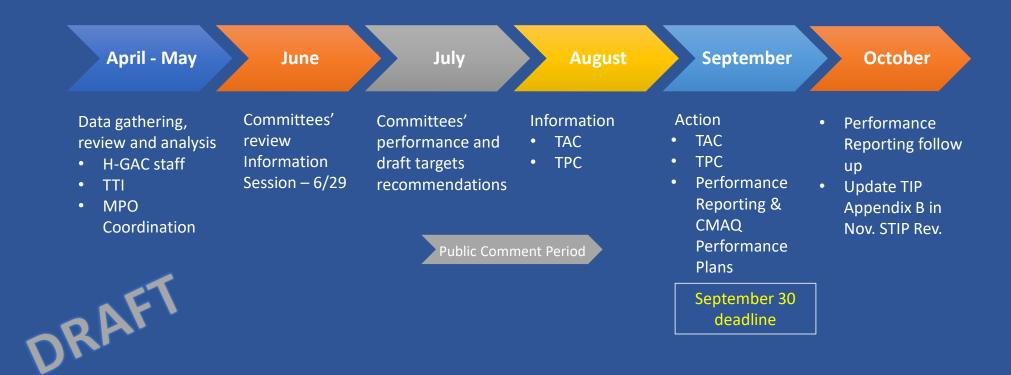
Project Types & Strategies



- Air Quality Projects
 - Clean Vehicles
 - Commute Solutions/Outreach
 - Regional Vanpool
 - Transit Pilot Projects
- Construction Projects
 - Bicycle/Pedestrian
 - Intelligent Transportation Systems (ITS)
- Seek opportunities for CMAQ-eligible Projects



Reliability, Congestion & Air Quality Performance Measures



Performance Measures



Public Comment Period July 15 to August 14

Performance Measures Comments

https://www.h-gac.com/transportation-performance-measures

Performance Report

https://www.h-gac.com/getmedia/66c3af3f-83be-4738-b34f-5f4603afe305/Appendix-B-FAST-Act-Compliance-Performance-Measures-April-2022

Recommendation for the reporting and targets to be forwarded to the Transportation Advisory Committee (TAC) and the Transportation Policy Council (TPC)

Karen Owen <u>karen.owen@h-gac.com</u> (832) 681-2614





RTP Update - Visioning

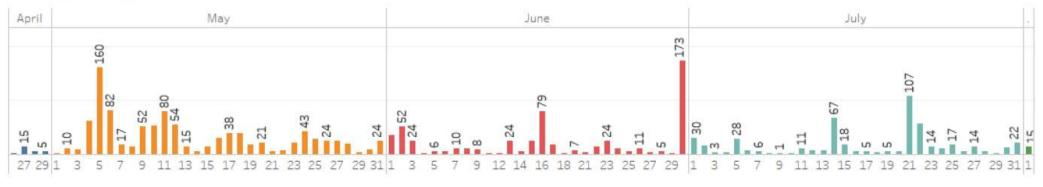
- Engagement Tools
 - Survey closed July 31st 2,088 responses
 - Comment Map 293 pins dropped
 - Ideas 8 contributions
 - Story Map includes background, performance measures, and interactive mapping
- Next Steps
 - August to December 2022 Prioritization Phase
 - October to December Conduct Outreach
 - January to April 2023 Draft Plan Review



Visioning Survey Response Dashboard

- Final dashboard will display mapping and cross tabulation
- A link will be provided prior to the September meeting.
 - Total 2,088 Reponses
 - Excluding 7 outside Texas and outside 77XXX zip codes

Responses by Date



27

984

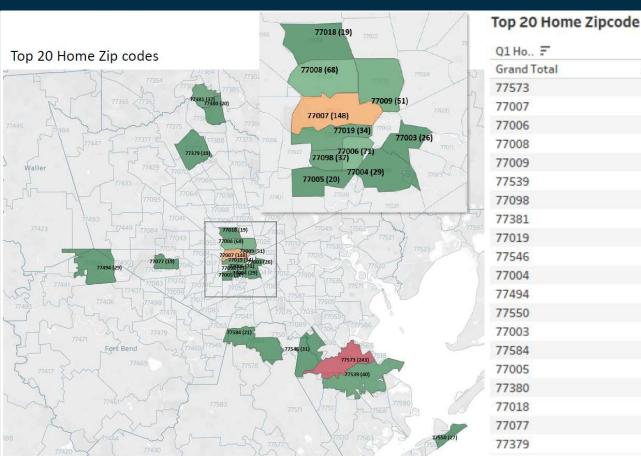
565

497

15

Survey Responses - Top 20 Zip Codes





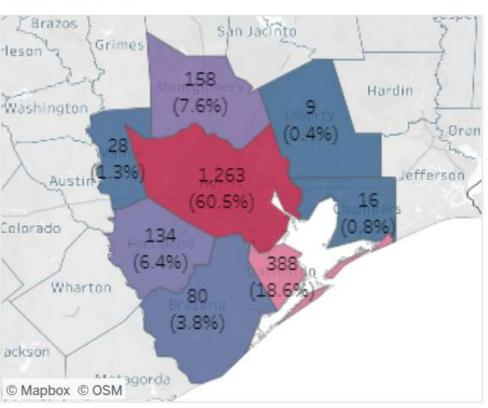
Grand Total	2,088 (100.00%)
77573	243 (11.64%)
77007	148 (7.09%)
77006	71 (3.40%)
77008	68 (3.26%)
77009	51 (2.44%)
77539	40 (1.92%)
77098	37 (1.77%)
77381	37 (1.77%)
77019	34 (1.63%)
77546	31 (1.48%)
77004	29 (1.39%)
77494	29 (1.39%)
77550	27 (1.29%)
77003	26 (1.25%)
77584	21 (1.01%)
77005	20 (0.96%)
77380	20 (0.96%)
77018	19 (0.91%)
77077	19 (0.91%)
77379	19 (0.91%)



Survey Responses by County



Home Counties



Home County	RTP Survey	%	H-GAC Region	
Total	2,088			
Brazoria	80	3.8%	5.3%	
Chambers	16	0.8%	0.6%	
Fort Bend	134	6.4%	11.4%	
Galveston	388	18.6%	4.9%	
Harris	1,263	60.5%	67.3%	
Liberty	9	0.4%	1.2%	
Montgomery	158	7.6%	8.5%	
Waller	28	1.3%	0.8%	
Outside 8 Counties	1 7	0.8%		



Survey Responders vs Regional Demographics

	TD 6	0/ 1	LOAGR	Race		RTP Survey	%	H-GAC Region	Income	RTP Survey	%	H-GAC Region
Gender F	TP Survey	% F	I-GAC Region	Total		2,088			• •	2,088		
				White		1,1253	60.0%	35.4%	Less than \$30,000	72	3.4%	6 24.9%
Total	2,088			Black or African Amer	rican	108	5.2%	16.8%	\$30,000 to \$59,999	229	11.0%	6 28.5%
Male	984	47.1%	49.6%	Asian or Pacific Island	ler	105	5.0%	7.8%	\$60,000 to \$84,999	301	14.4%	6 12.3%
Female	937	44.9%	50.4%	Hispanic		331	15.9%	37.5%	\$85,000 to \$99,999	179	8.6%	6
Prefer not to	167	8.0%		Other		125	6.0%		And the Company of th	480	23.0%	6 16.2%
answer	107	0.070		Prefer not to answer		166	8.0%		\$150,000 or more	736	35.2%	6 18.2%
				<u> </u>		191000 18000			Prefer not to answer	91	4.4%	6
Age	RTP Survey	%	H-GAC Region	Home County	RTP Survey	%	H-GAC Re	gion	Vehicle Ownership	RTP Survey	%	H-GAC Region
Total	2,088			Total	2,088				12	2,088		
Under 25 years (20-24)	89	4.3%	6 9.9%	Brazoria Chambers	80 16	3.8% 0.8%		5.3% 0.6%	No vehicle 1 vehicle	34 529	1.6% 25.3%	5.2% 31.8%
25 to 44 years	955	45.7%	41.3%	Fort Bend	134	6.4%		1.4%	2 vehicles	1,047	50.1%	40.9%
45 to 64 years	711	34.1%	6 33.8%	Galveston	388	18.6%		4.9%	3 vehicles	295	14.1%	15.3%
65 to 84 years	286	13.7%	6 14.1%	Harris	1,263	60.5%	6	57.3%	4 vehicles or more	122	5.8%	6.8%
85 years and ove	r 5	0.2%	6 1.6%	Liberty	9	0.4%		1.2%	Prefer not to answer	61	2.9%	0.070
Prefer not to	42	2.0%	6	Montgomery Waller	158 28	7.6%		8.5% 0.8%	Trefer flot to answer	01	2.570	



1.3%

0.8%

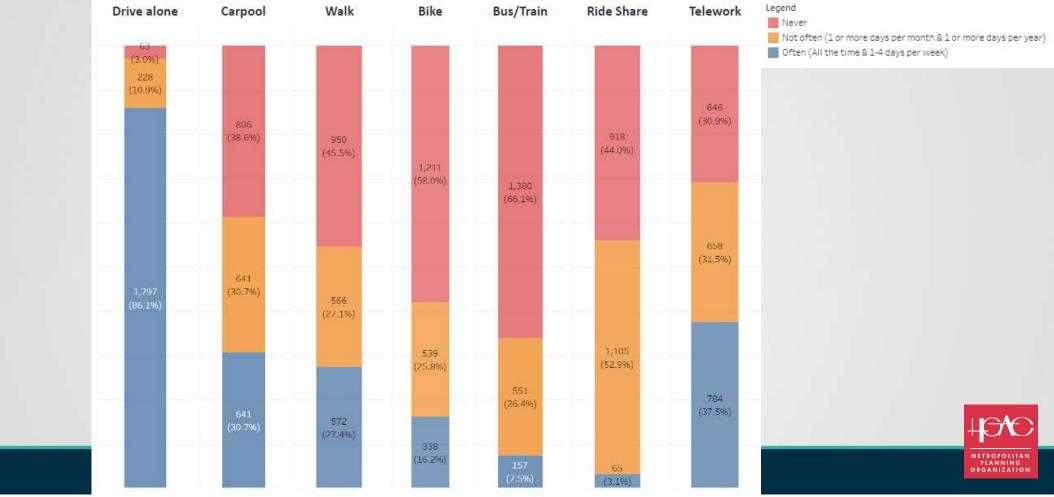
0.8%

Waller

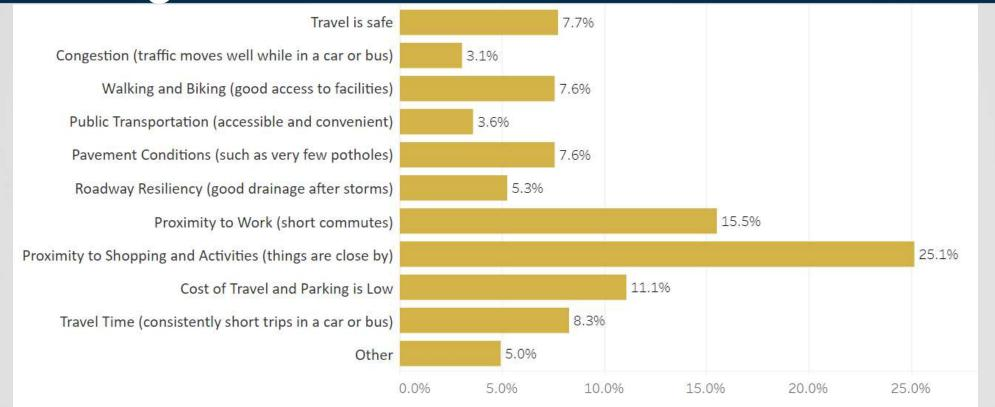
Outside 8 Counties

answer

Q3. How often do you use the following modes of transportation?



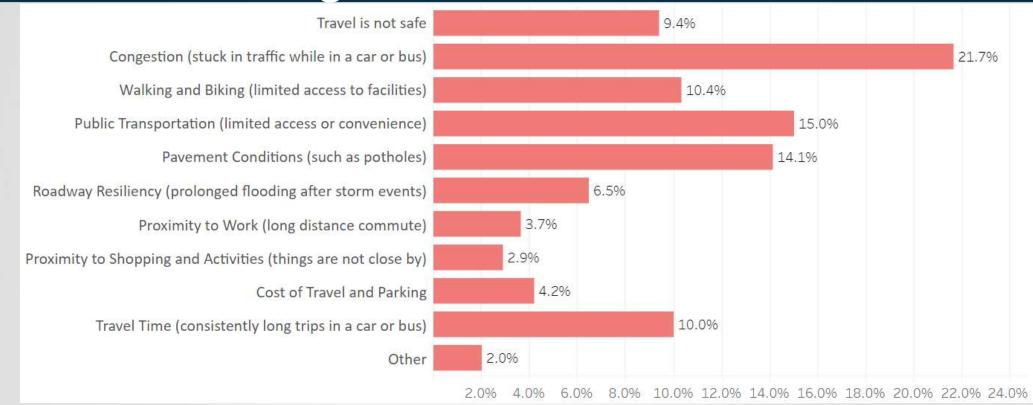
Q4. What do you LIKE about traveling around the region?



Note: Up to three could have been chosen




Q5. What CONCERNS you about traveling around the region?



Note: Up to three could have been chosen



Q6. What is important to you (Safety)?





Q7. Given limited resources, which option do you prefer (Road Condition)?











Q8. Which do you prefer (Mobility)?







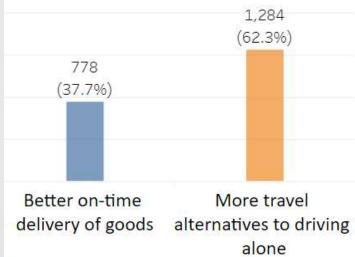




Q9. Which option do you prefer (Economy)?





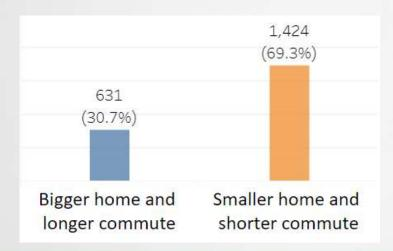




Q10. Which option do you prefer (Environment)?

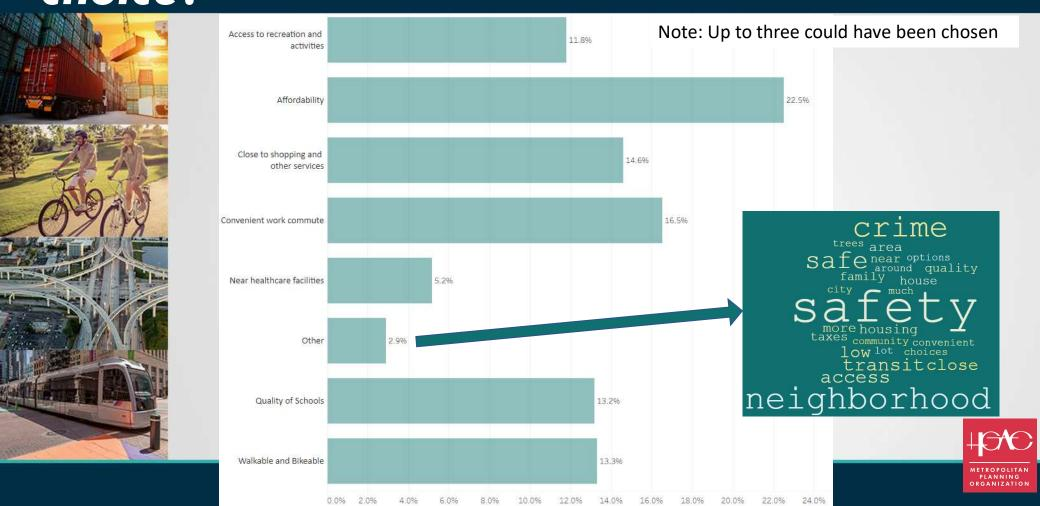








Q11. What concerns impact your housing choice?



Q12. Is there anything else...?



Q12. Is there anything else you would like to share to influence how transportation investments are made in our region?







DRAFT RTP Update - Phase 2 Outreach

Focus:

- Visioning Outreach
 - Who responded? What did they say?
- Strategies
 - Address Visioning feedback and RTP requirements
- "Vision Map" of existing investments
- Needs, desired outcomes, and future tasks
- Timeframe:
 - October 3, 2022 to December 1, 2022
- Where:
 - Online participation engage.h-gac.com
 - Up to 8 in-person meetings TBD (could change)

