

Joshua Shideler
Public Information Officer

Joshua.Shideler@HoustonTranStar.ORG

713.881.3044



## Where have you seen TranStar?

Media Conferences from Houston TranStar's Lobby







### Where have you seen TranStar?

Daily Traffic Reports, Local News Stations











### What is Houston TranStar?

Created in 1993 to leverage and synthesize data and resources for the benefit of the public and first responders.












### Houston TranStar's Dual Mission

Transportation Management









### **Traveler Information Tools**

Real-Time Traffic Map

▶ 800k Unique Monthly Visitors



Mobile App, Developed in 2018

125k Application Downloads



## City of Houston at Houston TranStar

- ► Traffic Management
- Signal Timing and Operations
- Intelligent Transportation Services (ITS) Equipment and Infrastructure



### Harris County at Houston TranStar

- ► The Harris County Office of Homeland Security & Emergency Management (HCOHSEM)
- ► The Harris County Sheriff's Office (HCSO)
- ► HC Traffic and Transportation



#### METRO at Houston TranStar

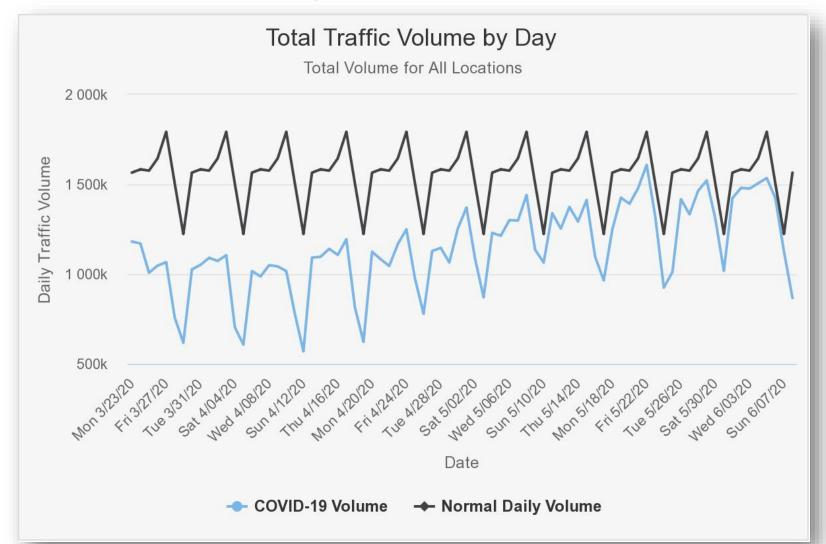
- Regional Bus System
- Light Rail System
- ► METRO Police
- ► METRO Office of Emergency Management (OEM)
- ► METRONext
  - https://www.metronext.org/
  - https://www.ridemetro.org/Pages/METRONext-Moving-Forward-Plan.aspx



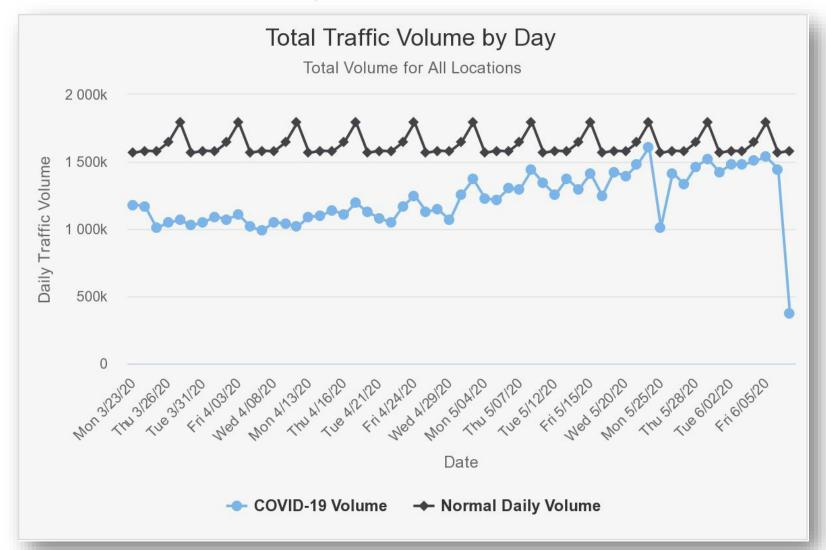
### TxDOT at Houston TranStar

- Freeway Operations
- Intelligent Transportation Systems
- Media Partnerships

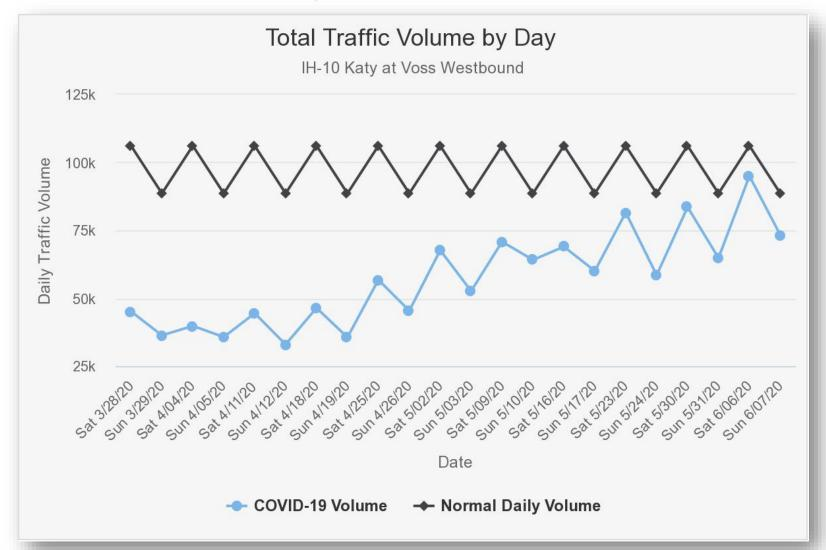














March 2020 Westbound

vs. March 2019 Westbound

3/1/2020	Sun		91,127	3/3/2019	Sun		88,759
3/2/2020	Mon	105,139		3/4/2019	Mon	105,845	
3/3/2020	Tue	109,282		3/5/2019	Tue	110,164	
3/4/2020	Wed	107,243		3/6/2019	Wed	107,759	
3/5/2020	Thu	114,157		3/7/2019	Thu	108,891	
3/6/2020	Fri	117,772		3/8/2019	Fri	114,720	
3/7/2020	Sat		114,104	3/9/2019	Sat		106,370
3/8/2020	Sun		95,458	3/10/2019	Sun		89,644
3/9/2020	Mon	106,748		3/11/2019	Mon	105,202	
3/10/2020	Tue	109,796		3/12/2019	Tue	109,710	
3/11/2020	Wed	108,043		3/13/2019	Wed	104,684	
3/12/2020	Thu	109,727		3/14/2019	Thu		
3/13/2020	Fri	111,355		3/15/2019	Fri		
3/14/2020	Sat		94,481	3/16/2019	Sat		114,956
3/15/2020	Sun		74,005	3/17/2019	Sun		98,058
3/16/2020	Mon			3/18/2019	Mon	108,097	
3/17/2020	Tue			3/19/2019	Tue	107,598	
3/18/2020	Wed	85,568		3/20/2019	Wed	105,764	
3/19/2020	Thu	83,744		3/21/2019	Thu	108,235	
3/20/2020	Fri	77,232		3/22/2019	Fri	111,241	
3/21/2020	Sat		58,606	3/23/2019	Sat		109,711
3/22/2020	Sun		45,227	3/24/2019	Sun		92,901
3/23/2020	Mon	75,287		3/25/2019	Mon	105,758	
3/24/2020	Tue	77,182		3/26/2019	Tue	108,223	
3/25/2020	Wed	59,844		3/27/2019	Wed	110,231	
3/26/2020	Thu	62,026		3/28/2019	Thu	112,897	
3/27/2020	Fri	64,537		3/29/2019	Fri	114,538	
3/28/2020	Sat		45,211	3/30/2019	Sat		101,538
3/29/2020	Sun		36,380	3/31/2019	Sun		109,471
3/30/2020	Mon	59,913		4/1/2019	Mon	105,351	
3/31/2020	Tue	62,421		4/2/2019	Tue	107,987	

#### Sensor Data

24-Hour Total: I-10 Katy Freeway WB @ Voss [TxDOT Radar Sensor]



1.1%

2.4%





April 2020 Westbound vs. April 2019 Westbound

3/31/2020	Tue	62,421		4/2/2019	Tue	107,987	
4/1/2020	Wed	62,972		4/3/2019	Wed	110,640	
4/2/2020	Thu	61,714		4/4/2019	Thu	107,013	
4/3/2020	Fri	64,499		4/5/2019	Fri	115,428	
4/4/2020	Sat		39,860	4/6/2019	Sat		107,974
4/5/2020	Sun		36,097	4/7/2019	Sun		78,856
4/6/2020	Mon	59,107		4/8/2019	Mon	105,375	
4/7/2020	Tue	60,523		4/9/2019	Tue	107,985	
4/8/2020	Wed	61,586		4/10/2019	Wed	106,140	
4/9/2020	Thu	61,979		4/11/2019	Thu	108,579	
4/10/2020	Fri	59,468		4/12/2019	Fri	114,087	
4/11/2020	Sat		44,737	4/13/2019	Sat		101,947
4/12/2020	Sun		34,758	4/14/2019	Sun		94,525
4/13/2020	Mon	62,673		4/15/2019	Mon	105,275	
4/14/2020	Tue	64,031		4/16/2019	Tue	107,920	
4/15/2020	Wed	65,188		4/17/2019	Wed	106,787	
4/16/2020	Thu	66,849		4/18/2019	Thu	103,267	
4/17/2020	Fri	68,655		4/19/2019	Fri	111,212	
4/18/2020	Sat		49,987	4/20/2019	Sat		101,668
4/19/2020	Sun		35,669	4/21/2019	Sun		86,825
4/20/2020	Mon	64,820		4/22/2019	Mon	108,479	
4/21/2020	Tue	65,332		4/23/2019	Tue	108,658	
4/22/2020	Wed	65,257		4/24/2019	Wed	110,019	
4/23/2020	Thu	68,472		4/25/2019	Thu	112,351	
4/24/2020	Fri	72,432		4/26/2019	Fri	114,331	
4/25/2020	Sat		57,081	4/27/2019	Sat		109,290
4/26/2020	Sun		45,716	4/28/2019	Sun		92,580
4/27/2020	Mon	67,645		4/29/2019	Mon	103,727	
4/28/2020	Tue	66,469		4/30/2019	Tue	108,747	
4/29/2020	Wed	67,129		5/1/2019	Wed	108,807	
4/30/2020	Thu	77,078		5/2/2019	Thu	104,556	

-43.0% Sensor Data

24-Hour Total: I-10 Katy Freeway WB @ Voss [TxDOT Radar Sensor]

-44.2%

-38.7%

-39.3%



May 2020 Westbound vs. May 2019 Westbound

5/1/2020         Fri         84,236         5/3/2019         Fri         108,027           5/2/2020         Sat         68,516         5/4/2019         Sat         109,556           5/3/2020         Sun         52,841         5/5/2019         Sun         94,477           5/4/2020         Mon         77,169         5/6/2019         Mon         109,036           5/5/2020         Tue         78,621         5/7/2019         Tue         98,449           5/6/2020         Wed         81,738         5/8/2019         Wed         105,299           5/7/2020         Thu         83,171         5/9/2019         Thu         99,368           5/8/2020         Fri         87,670         5/10/2019         Fri         101,601           5/9/2020         Sat         78,114         5/11/2019         Sat         91,653           5/10/2020         Sun         64,139         5/13/2019         Mon         105,697           5/11/2020         Mon         80,578         5/13/2019         Mon         105,697           5/13/2020         Wed         83,981         5/15/2019         Wed         107,743           5/13/2020         Thu         86,055         5/1								
5/3/2020         Sun         52,841         5/5/2019         Sun         94,477           5/4/2020         Mon         77,169         5/6/2019         Mon         109,036           5/5/2020         Tue         78,621         5/7/2019         Tue         98,449           5/6/2020         Wed         81,738         5/8/2019         Wed         105,299           5/7/2020         Thu         83,171         5/9/2019         Thu         99,368           5/8/2020         Fri         87,670         5/10/2019         Fri         101,601           5/9/2020         Sat         78,114         5/11/2019         Sat         91,653           5/10/2020         Sun         64,139         5/12/2019         Sun         93,809           5/11/2020         Mon         80,578         5/13/2019         Mon         105,697           5/12/2020         Tue         82,088         5/14/2019         Tue         106,739           5/13/2020         Wed         83,981         5/15/2019         Wed         107,743           5/14/2020         Thu         86,055         5/16/2019         Thu         109,981           5/15/2020         Fri         81,502	5/1/2020	Fri	84,236		5/3/2019	Fri	108,027	
5/4/2020         Mon         77,169         5/6/2019         Mon         109,036           5/5/2020         Tue         78,621         5/7/2019         Tue         98,449           5/6/2020         Wed         81,738         5/8/2019         Wed         105,299           5/7/2020         Thu         83,171         5/9/2019         Thu         99,368           5/8/2020         Fri         87,670         5/10/2019         Fri         101,601           5/9/2020         Sat         78,114         5/11/2019         Sat         91,653           5/10/2020         Sun         64,139         5/12/2019         Sun         105,697           5/11/2020         Mon         80,578         5/13/2019         Mon         105,697           5/12/2020         Tue         82,088         5/14/2019         Tue         106,739           5/13/2020         Wed         83,981         5/15/2019         Wed         107,743           5/13/2020         Thu         86,055         5/16/2019         Thu         109,981           5/15/2020         Fri         81,502         5/17/2019         Fri         111,497           5/16/2020         Sat         69,021	5/2/2020	Sat		68,516	5/4/2019	Sat		109,556
5/5/2020         Tue         78,621         5/7/2019         Tue         98,449           5/6/2020         Wed         81,738         5/8/2019         Wed         105,299           5/7/2020         Thu         83,171         5/9/2019         Thu         99,368           5/8/2020         Fri         87,670         5/10/2019         Fri         101,601           5/9/2020         Sat         78,114         5/11/2019         Sat         91,653           5/10/2020         Sun         64,139         5/12/2019         Sun         93,809           5/11/2020         Mon         80,578         5/13/2019         Mon         105,697           5/12/2020         Tue         82,088         5/14/2019         Tue         106,739           5/13/2020         Wed         33,981         5/15/2019         Wed         107,743           5/14/2020         Thu         86,055         5/16/2019         Thu         109,981           5/15/2020         Fri         81,502         5/17/2019         Fri         111,497           5/16/2020         Fri         81,502         5/18/2019         Sat         111,139           5/17/2020         Sun         60,848	5/3/2020	Sun		52,841	5/5/2019	Sun		94,477
5/6/2020         Wed         81,738         5/8/2019         Wed         105,299           5/7/2020         Thu         83,171         5/9/2019         Thu         99,368           5/8/2020         Fri         87,670         5/10/2019         Fri         101,601           5/9/2020         Sat         78,114         5/11/2019         Sat         91,653           5/10/2020         Sun         64,139         5/12/2019         Sun         93,809           5/11/2020         Mon         80,578         5/13/2019         Mon         105,697           5/12/2020         Tue         82,088         5/14/2019         Tue         106,739           5/13/2020         Wed         83,981         5/15/2019         Wed         107,743           5/14/2020         Thu         86,055         5/16/2019         Thu         109,981           5/15/2020         Fri         81,502         5/17/2019         Fri         111,497           5/16/2020         Sat         69,021         5/18/2019         Sat         111,497           5/18/2020         Sun         60,848         5/19/2019         Sun         93,054           5/18/2020         Wed         89,343	5/4/2020	Mon	77,169		5/6/2019	Mon	109,036	
5/7/2020         Thu         83,171         5/9/2019         Thu         99,368           5/8/2020         Fri         87,670         5/10/2019         Fri         101,601           5/9/2020         Sat         78,114         5/11/2019         Sat         91,653           5/10/2020         Sun         64,139         5/12/2019         Sun         93,809           5/11/2020         Mon         80,578         5/13/2019         Mon         105,697           5/12/2020         Tue         82,088         5/14/2019         Tue         106,739           5/13/2020         Wed         83,981         5/15/2019         Wed         107,743           5/14/2020         Thu         86,055         5/16/2019         Thu         109,981           5/15/2020         Fri         81,502         5/17/2019         Fri         111,497           5/16/2020         Sat         69,021         5/18/2019         Sat         111,139           5/17/2020         Sun         60,848         5/19/2019         Sun         93,054           5/18/2020         Mon         85,401         5/20/2019         Mon         106,209           5/19/2020         Tue         86,754	5/5/2020	Tue	78,621		5/7/2019	Tue	98,449	
5/8/2020         Fri         87,670         5/10/2019         Fri         101,601           5/9/2020         Sat         78,114         5/11/2019         Sat         91,653           5/10/2020         Sun         64,139         5/12/2019         Sun         93,809           5/11/2020         Mon         80,578         5/13/2019         Mon         105,697           5/12/2020         Tue         82,088         5/14/2019         Tue         106,739           5/13/2020         Wed         83,981         5/15/2019         Wed         107,743           5/14/2020         Thu         86,055         5/16/2019         Thu         109,981           5/15/2020         Fri         81,502         5/17/2019         Fri         111,497           5/16/2020         Sat         69,021         5/18/2019         Sat         111,139           5/17/2020         Sun         60,848         5/19/2019         Sun         93,054           5/18/2019         Sun         93,054         5/20/2019         Mon         106,209           5/19/2020         Tue         86,754         5/21/2019         Tue         109,181           5/20/2020         Tue         86,754	5/6/2020	Wed	81,738		5/8/2019	Wed	105,299	
5/9/2020         Sat         78,114         5/11/2019         Sat         91,653           5/10/2020         Sun         64,139         5/12/2019         Sun         93,809           5/11/2020         Mon         80,578         5/13/2019         Mon         105,697           5/12/2020         Tue         82,088         5/14/2019         Tue         106,739           5/13/2020         Wed         83,981         5/15/2019         Wed         107,743           5/14/2020         Thu         86,055         5/16/2019         Thu         109,981           5/15/2020         Fri         81,502         5/17/2019         Fri         111,497           5/16/2020         Sat         69,021         5/18/2019         Sat         111,1497           5/16/2020         Sun         60,848         5/19/2019         Sun         93,054           5/18/2020         Mon         85,401         5/20/2019         Mon         106,209           5/19/2020         Tue         86,754         5/21/2019         Tue         109,181           5/20/2020         Wed         89,343         5/22/2019         Wed         111,310           5/21/2020         Thu         92,573 <td>5/7/2020</td> <td>Thu</td> <td>83,171</td> <td></td> <td>5/9/2019</td> <td>Thu</td> <td>99,368</td> <td></td>	5/7/2020	Thu	83,171		5/9/2019	Thu	99,368	
5/10/2020         Sun         64,139         5/12/2019         Sun         93,809           5/11/2020         Mon         80,578         5/13/2019         Mon         105,697           5/12/2020         Tue         82,088         5/14/2019         Tue         106,739           5/13/2020         Wed         83,981         5/15/2019         Wed         107,743           5/14/2020         Thu         86,055         5/16/2019         Thu         109,981           5/15/2020         Fri         81,502         5/17/2019         Fri         111,497           5/16/2020         Sat         69,021         5/18/2019         Sat         1111,497           5/16/2020         Sun         60,848         5/19/2019         Sun         93,054           5/18/2020         Mon         85,401         5/20/2019         Mon         106,209           5/19/2020         Tue         86,754         5/21/2019         Tue         109,181           5/20/2020         Wed         89,343         5/22/2019         Wed         111,310           5/21/2020         Thu         92,573         5/23/2019         Thu         112,177           5/22/2020         Fri         96,936 </td <td>5/8/2020</td> <td>Fri</td> <td>87,670</td> <td></td> <td>5/10/2019</td> <td>Fri</td> <td>101,601</td> <td></td>	5/8/2020	Fri	87,670		5/10/2019	Fri	101,601	
5/11/2020         Mon         80,578         5/13/2019         Mon         105,697           5/12/2020         Tue         82,088         5/14/2019         Tue         106,739           5/13/2020         Wed         83,981         5/15/2019         Wed         107,743           5/14/2020         Thu         86,055         5/16/2019         Thu         109,981           5/15/2020         Fri         81,502         5/17/2019         Fri         111,497           5/16/2020         Sat         69,021         5/18/2019         Sat         111,139           5/17/2020         Sun         60,848         5/19/2019         Sun         93,054           5/18/2020         Mon         85,401         5/20/2019         Mon         106,209           5/19/2020         Tue         86,754         5/21/2019         Tue         109,181           5/20/2020         Wed         89,343         5/22/2019         Wed         111,310           5/21/2020         Thu         92,573         5/23/2019         Thu         112,177           5/22/2020         Fri         96,936         5/24/2019         Fri         116,348           5/23/2020         Sat         81,619 </td <td>5/9/2020</td> <td>Sat</td> <td></td> <td>78,114</td> <td>5/11/2019</td> <td>Sat</td> <td></td> <td>91,653</td>	5/9/2020	Sat		78,114	5/11/2019	Sat		91,653
5/12/2020         Tue         82,088         5/14/2019         Tue         106,739           5/13/2020         Wed         83,981         5/15/2019         Wed         107,743           5/14/2020         Thu         86,055         5/16/2019         Thu         109,981           5/15/2020         Fri         81,502         5/17/2019         Fri         111,497           5/16/2020         Sat         69,021         5/18/2019         Sat         111,139           5/17/2020         Sun         60,848         5/19/2019         Sun         93,054           5/18/2020         Mon         85,401         5/20/2019         Mon         106,209           5/19/2020         Tue         86,754         5/21/2019         Tue         109,181           5/20/2020         Wed         89,343         5/22/2019         Wed         111,310           5/21/2020         Thu         92,573         5/23/2019         Thu         112,177           5/22/2020         Fri         96,936         5/24/2019         Fri         116,348           5/23/2020         Sat         81,619         5/25/2019         Sat         106,027           5/24/2020         Sun         59,058 </td <td>5/10/2020</td> <td>Sun</td> <td></td> <td>64,139</td> <td>5/12/2019</td> <td>Sun</td> <td></td> <td>93,809</td>	5/10/2020	Sun		64,139	5/12/2019	Sun		93,809
5/13/2020         Wed         83,981         5/15/2019         Wed         107,743           5/14/2020         Thu         86,055         5/16/2019         Thu         109,981           5/15/2020         Fri         81,502         5/17/2019         Fri         111,497           5/16/2020         Sat         69,021         5/18/2019         Sat         111,139           5/17/2020         Sun         60,848         5/19/2019         Sun         93,054           5/18/2020         Mon         85,401         5/20/2019         Mon         106,209           5/19/2020         Tue         86,754         5/21/2019         Tue         109,181           5/20/2020         Wed         89,343         5/22/2019         Wed         111,310           5/21/2020         Thu         92,573         5/23/2019         Thu         112,177           5/22/2020         Fri         96,936         5/24/2019         Fri         116,348           5/23/2020         Sat         81,619         5/25/2019         Sat         106,027           5/24/2020         Sun         59,058         5/26/2019         Sun         90,356           5/25/2020         Mon         62,416 <td>5/11/2020</td> <td>Mon</td> <td>80,578</td> <td></td> <td>5/13/2019</td> <td>Mon</td> <td>105,697</td> <td></td>	5/11/2020	Mon	80,578		5/13/2019	Mon	105,697	
5/14/2020         Thu         86,055         5/16/2019         Thu         109,981           5/15/2020         Fri         81,502         5/17/2019         Fri         111,497           5/16/2020         Sat         69,021         5/18/2019         Sat         111,139           5/17/2020         Sun         60,848         5/19/2019         Sun         93,054           5/18/2020         Mon         85,401         5/20/2019         Mon         106,209           5/19/2020         Tue         86,754         5/21/2019         Tue         109,181           5/20/2020         Wed         89,343         5/22/2019         Wed         111,310           5/21/2020         Thu         92,573         5/23/2019         Thu         112,177           5/22/2020         Fri         96,936         5/24/2019         Fri         116,348           5/23/2020         Sat         81,619         5/25/2019         Sat         106,027           5/24/2020         Sun         59,058         5/26/2019         Sun         90,356           5/25/2020         Mon         62,416         5/27/2019         Mon         84,001           5/28/2020         Tue         88,875 <td>5/12/2020</td> <td>Tue</td> <td>82,088</td> <td></td> <td>5/14/2019</td> <td>Tue</td> <td>106,739</td> <td></td>	5/12/2020	Tue	82,088		5/14/2019	Tue	106,739	
5/15/2020         Fri         81,502         5/17/2019         Fri         111,497           5/16/2020         Sat         69,021         5/18/2019         Sat         111,139           5/17/2020         Sun         60,848         5/19/2019         Sun         93,054           5/18/2020         Mon         85,401         5/20/2019         Mon         106,209           5/19/2020         Tue         86,754         5/21/2019         Tue         109,181           5/20/2020         Wed         89,343         5/22/2019         Wed         111,310           5/21/2020         Thu         92,573         5/23/2019         Thu         112,177           5/22/2020         Fri         96,936         5/24/2019         Fri         116,348           5/23/2020         Sat         81,619         5/25/2019         Sat         106,027           5/24/2020         Sun         59,058         5/26/2019         Sun         90,356           5/25/2020         Mon         62,416         5/27/2019         Mon         84,001           5/28/2020         Tue         88,875         5/28/2019         Tue         108,413           5/28/2020         Thu         92,556 <td>5/13/2020</td> <td>Wed</td> <td>83,981</td> <td></td> <td>5/15/2019</td> <td>Wed</td> <td>107,743</td> <td></td>	5/13/2020	Wed	83,981		5/15/2019	Wed	107,743	
5/16/2020         Sat         69,021         5/18/2019         Sat         111,139           5/17/2020         Sun         60,848         5/19/2019         Sun         93,054           5/18/2020         Mon         85,401         5/20/2019         Mon         106,209           5/19/2020         Tue         86,754         5/21/2019         Tue         109,181           5/20/2020         Wed         89,343         5/22/2019         Wed         111,310           5/21/2020         Thu         92,573         5/23/2019         Thu         112,177           5/22/2020         Fri         96,936         5/24/2019         Fri         116,348           5/23/2020         Sat         81,619         5/25/2019         Sat         106,027           5/24/2020         Sun         59,058         5/26/2019         Sun         90,356           5/25/2020         Mon         62,416         5/27/2019         Mon         84,001           5/28/2020         Tue         88,875         5/28/2019         Tue         108,413           5/28/2020         Thu         92,556         5/30/2019         Thu         110,085           5/29/2020         Fri         99,418 <td>5/14/2020</td> <td>Thu</td> <td>86,055</td> <td></td> <td>5/16/2019</td> <td>Thu</td> <td>109,981</td> <td></td>	5/14/2020	Thu	86,055		5/16/2019	Thu	109,981	
5/17/2020         Sun         60,848         5/19/2019         Sun         93,054           5/18/2020         Mon         85,401         5/20/2019         Mon         106,209           5/19/2020         Tue         86,754         5/21/2019         Tue         109,181           5/20/2020         Wed         89,343         5/22/2019         Wed         111,310           5/21/2020         Thu         92,573         5/23/2019         Thu         112,177           5/22/2020         Fri         96,936         5/24/2019         Fri         116,348           5/23/2020         Sat         81,619         5/25/2019         Sat         106,027           5/24/2020         Sun         59,058         5/26/2019         Sun         90,356           5/25/2020         Mon         62,416         5/27/2019         Mon         84,001           5/26/2020         Tue         88,875         5/28/2019         Tue         108,413           5/27/2020         Wed         84,797         5/29/2019         Wed         107,581           5/29/2020         Thu         92,556         5/30/2019         Thu         110,085           5/30/2020         Sat         83,772 <td>5/15/2020</td> <td>Fri</td> <td>81,502</td> <td></td> <td>5/17/2019</td> <td>Fri</td> <td>111,497</td> <td></td>	5/15/2020	Fri	81,502		5/17/2019	Fri	111,497	
5/18/2020       Mon       85,401       5/20/2019       Mon       106,209         5/19/2020       Tue       86,754       5/21/2019       Tue       109,181         5/20/2020       Wed       89,343       5/22/2019       Wed       111,310         5/21/2020       Thu       92,573       5/23/2019       Thu       112,177         5/22/2020       Fri       96,936       5/24/2019       Fri       116,348         5/23/2020       Sat       81,619       5/25/2019       Sat       106,027         5/24/2020       Sun       59,058       5/26/2019       Sun       90,356         5/25/2020       Mon       62,416       5/27/2019       Mon       84,001         5/26/2020       Tue       88,875       5/28/2019       Tue       108,413         5/27/2020       Wed       84,797       5/29/2019       Wed       107,581         5/28/2020       Thu       92,556       5/30/2019       Thu       110,085         5/29/2020       Fri       99,418       5/31/2019       Fri       112,658         5/30/2020       Sat       83,772       6/1/2019       Sat       103,913	5/16/2020	Sat		69,021	5/18/2019	Sat		111,139
5/19/2020         Tue         86,754         5/21/2019         Tue         109,181           5/20/2020         Wed         89,343         5/22/2019         Wed         111,310           5/21/2020         Thu         92,573         5/23/2019         Thu         112,177           5/22/2020         Fri         96,936         5/24/2019         Fri         116,348           5/23/2020         Sat         81,619         5/25/2019         Sat         106,027           5/24/2020         Sun         59,058         5/26/2019         Sun         90,356           5/25/2020         Mon         62,416         5/27/2019         Mon         84,001           5/26/2020         Tue         88,875         5/28/2019         Tue         108,413           5/27/2020         Wed         84,797         5/29/2019         Wed         107,581           5/28/2020         Thu         92,556         5/30/2019         Thu         110,085           5/29/2020         Fri         99,418         5/31/2019         Fri         112,658           5/30/2020         Sat         83,772         6/1/2019         Sat         103,913	5/17/2020	Sun		60,848	5/19/2019	Sun		93,054
5/20/2020       Wed       89,343       5/22/2019       Wed       111,310         5/21/2020       Thu       92,573       5/23/2019       Thu       112,177         5/22/2020       Fri       96,936       5/24/2019       Fri       116,348         5/23/2020       Sat       81,619       5/25/2019       Sat       106,027         5/24/2020       Sun       59,058       5/26/2019       Sun       90,356         5/25/2020       Mon       62,416       5/27/2019       Mon       84,001         5/26/2020       Tue       88,875       5/28/2019       Tue       108,413         5/27/2020       Wed       84,797       5/29/2019       Wed       107,581         5/28/2020       Thu       92,556       5/30/2019       Thu       110,085         5/29/2020       Fri       99,418       5/31/2019       Fri       112,658         5/30/2020       Sat       83,772       6/1/2019       Sat       103,913	5/18/2020	Mon	85,401		5/20/2019	Mon	106,209	
5/21/2020       Thu       92,573       5/23/2019       Thu       112,177         5/22/2020       Fri       96,936       5/24/2019       Fri       116,348         5/23/2020       Sat       81,619       5/25/2019       Sat       106,027         5/24/2020       Sun       59,058       5/26/2019       Sun       90,356         5/25/2020       Mon       62,416       5/27/2019       Mon       84,001         5/26/2020       Tue       88,875       5/28/2019       Tue       108,413         5/27/2020       Wed       84,797       5/29/2019       Wed       107,581         5/28/2020       Thu       92,556       5/30/2019       Thu       110,085         5/29/2020       Fri       99,418       5/31/2019       Fri       112,658         5/30/2020       Sat       83,772       6/1/2019       Sat       103,913	5/19/2020	Tue	86,754		5/21/2019	Tue	109,181	
5/22/2020       Fri       96,936       5/24/2019       Fri       116,348         5/23/2020       Sat       81,619       5/25/2019       Sat       106,027         5/24/2020       Sun       59,058       5/26/2019       Sun       90,356         5/25/2020       Mon       62,416       5/27/2019       Mon       84,001         5/26/2020       Tue       88,875       5/28/2019       Tue       108,413         5/27/2020       Wed       84,797       5/29/2019       Wed       107,581         5/28/2020       Thu       92,556       5/30/2019       Thu       110,085         5/29/2020       Fri       99,418       5/31/2019       Fri       112,658         5/30/2020       Sat       83,772       6/1/2019       Sat       103,913	5/20/2020	Wed	89,343		5/22/2019	Wed	111,310	
5/23/2020       Sat       81,619       5/25/2019       Sat       106,027         5/24/2020       Sun       59,058       5/26/2019       Sun       90,356         5/25/2020       Mon       62,416       5/27/2019       Mon       84,001         5/26/2020       Tue       88,875       5/28/2019       Tue       108,413         5/27/2020       Wed       84,797       5/29/2019       Wed       107,581         5/28/2020       Thu       92,556       5/30/2019       Thu       110,085         5/29/2020       Fri       99,418       5/31/2019       Fri       112,658         5/30/2020       Sat       83,772       6/1/2019       Sat       103,913	5/21/2020	Thu	92,573		5/23/2019	Thu	112,177	
5/24/2020         Sun         59,058         5/26/2019         Sun         90,356           5/25/2020         Mon         62,416         5/27/2019         Mon         84,001           5/26/2020         Tue         88,875         5/28/2019         Tue         108,413           5/27/2020         Wed         84,797         5/29/2019         Wed         107,581           5/28/2020         Thu         92,556         5/30/2019         Thu         110,085           5/29/2020         Fri         99,418         5/31/2019         Fri         112,658           5/30/2020         Sat         83,772         6/1/2019         Sat         103,913	5/22/2020	Fri	96,936		5/24/2019	Fri	116,348	
5/25/2020         Mon         62,416         5/27/2019         Mon         84,001           5/26/2020         Tue         88,875         5/28/2019         Tue         108,413           5/27/2020         Wed         84,797         5/29/2019         Wed         107,581           5/28/2020         Thu         92,556         5/30/2019         Thu         110,085           5/29/2020         Fri         99,418         5/31/2019         Fri         112,658           5/30/2020         Sat         83,772         6/1/2019         Sat         103,913	5/23/2020	Sat		81,619	5/25/2019	Sat		106,027
5/26/2020       Tue       88,875       5/28/2019       Tue       108,413         5/27/2020       Wed       84,797       5/29/2019       Wed       107,581         5/28/2020       Thu       92,556       5/30/2019       Thu       110,085         5/29/2020       Fri       99,418       5/31/2019       Fri       112,658         5/30/2020       Sat       83,772       6/1/2019       Sat       103,913	5/24/2020	Sun		59,058	5/26/2019	Sun		90,356
5/27/2020     Wed     84,797     5/29/2019     Wed     107,581       5/28/2020     Thu     92,556     5/30/2019     Thu     110,085       5/29/2020     Fri     99,418     5/31/2019     Fri     112,658       5/30/2020     Sat     83,772     6/1/2019     Sat     103,913	5/25/2020	<mark>Mon</mark>	62,416		5/27/2019	Mon	84,001	
5/28/2020       Thu       92,556       5/30/2019       Thu       110,085         5/29/2020       Fri       99,418       5/31/2019       Fri       112,658         5/30/2020       Sat       83,772       6/1/2019       Sat       103,913	5/26/2020	Tue	88,875		5/28/2019	Tue	108,413	
5/29/2020       Fri       99,418       5/31/2019       Fri       112,658         5/30/2020       Sat       83,772       6/1/2019       Sat       103,913	5/27/2020	Wed	84,797		5/29/2019	Wed	107,581	
5/30/2020 Sat 83,772 6/1/2019 Sat 103,913	5/28/2020	Thu	92,556		5/30/2019	Thu	110,085	
	5/29/2020	Fri	99,418		5/31/2019	Fri	112,658	
5/31/2020 <b>Sun</b> 65,663 6/2/2019 <b>Sun</b>	5/30/2020	Sat		83,772	6/1/2019	Sat		103,913
	5/31/2020	Sun		65,663	6/2/2019	Sun		

-32.1%

-20.5%

Sensor Data

24-Hour Total: I-10 Katy Freeway WB @ Voss [TxDOT Radar Sensor]

-23.5%

-18.8%

-18.1%



June 2020 Westbound vs. June 2019 Westbound

6/1/2020	Mon	90,045		6/3/2019	Mon		
6/2/2020	Tue	91,641		6/4/2019	Tue	108,588	
6/3/2020	Wed	87,808		6/5/2019	Wed	95,330	
6/4/2020	Thu	93,621		6/6/2019	Thu	110,572	
6/5/2020	Fri	<mark>100,016</mark>		6/7/2019	Fri	113,937	
6/6/2020	Sat		95,047	6/8/2019	Sat		108,234
6/7/2020	Sun		74,629	6/9/2019	Sun		91,609
6/8/2020	Mon	91,159		6/10/2019	Mon	108,014	

#### Sensor Data

24-Hour Total: I-10 Katy Freeway WB @ Voss [TxDOT Radar Sensor]





#### Houston Commute Trips, AM Averages: Week of 3/30/2020

		Distance	Week	[Mon-Fri] Be	ginnir	ng:
			4/1/2019	3/30/2020	Diff	% Change
TRAVEL TIMES in Minu	ites					_
I-10 Katy EB	SH 6 to I-45 North	17.6	<mark>36.8</mark>	<mark>16.6</mark>	20.1	<b>-55</b> %
I-45 North SB	FM 1960 to Allen Parkway	18.9	<b>37.2</b>	<mark>17.7</mark>	19.5	<mark>-52%</mark> <b>⋖</b>
SH 225 WB	SH 146 to I-610	12.8	<mark>14.0</mark>	<mark>11.8</mark>	2.2	<b>-16%</b>
I-45 Gulf NB	Clear Creek to Allen Parkway	24.2	<mark>36.9</mark>	<mark>20.9</mark>	16.1	<b>-43</b> %
US 59 Southwest EB	SH 6 to SH 288	18.2	<mark>36.5</mark>	<mark>17.4</mark>	19.1	<mark>-52%</mark>
US 59 Southwest WB	SH 288 to SH 6	18.2	<mark>19.5</mark>	<mark>17.5</mark>	2.0	<del>-10%</del>
Western I. Telling. ED	A 1 12 1 2 Cl 2 12 2 4 2 1 4 0 / UC FO	40.5	22.2	0.0	444	<b>C 4</b> 0/
Westpark Tollway EB	Addicks-Clodine to I-69/US 59	10.5	23.2	<mark>9.0</mark>	14.1	<mark>-61%</mark>
AVEDACE CREED to Ma	.L					
AVERAGE SPEED in Mp	on					
I-10 Katy EB	SH 6 to I-45 North	17.6	28.7	<mark>63.5</mark>	34.8	<b>121</b> %
I-45 North SB	FM 1960 to Allen Parkway	18.9	30.5	<mark>64.1</mark>	33.6	110%
SH 225 WB	SH 146 to I-610	12.8	<mark>54.9</mark>	<mark>65.2</mark>	10.3	<mark>19%</mark>
I-45 Gulf NB	Clear Creek to Allen Parkway	24.2	<mark>39.3</mark>	<mark>69.5</mark>	30.2	<b>77</b> %
US 59 Southwest EB	SH 6 to SH 288	18.2	<mark>29.9</mark>	<mark>62.7</mark>	32.8	110%
US 59 Southwest WB	SH 288 to SH 6	18.2	<mark>55.9</mark>	<mark>62.5</mark>	6.6	<b>12</b> %
Westpark Tollway EB	Addicks-Clodine to I-69/US 59	10.5	27.2	<mark>69.8</mark>	42.6	<b>157</b> %
Westpark Tollway EB	Addicks-Clodine to 1-69/US 59	10.5	27.2	<mark>69.8</mark>	42.6	15/%

#### Speed, Travel Time Data

Houston TranStar uses various technologies to measure the average speed and travel time.



#### Houston Commute Trips, PM Averages: Week of 3/30/2020

		Distance	Week	[Mon-Fri] Be	eginnir	ng:
			4/1/2019	3/30/2020	Diff	% Change
TRAVEL TIMES in Minu	utes					
I-10 Katy WB	I-45 North to SH 6	17.8	<b>37.1</b>	<mark>16.3</mark>	20.8	<mark>-56%</mark> <b>→</b>
I-45 North NB	Allen Parkway to FM 1960	18.9	27.4	<mark>19.7</mark>	7.7	-28%
SH 225 EB	I-610 to SH 146	12.8	12.1	11.3	0.7	<mark>-6%</mark>
I-45 Gulf SB	Allen Parkway to Clear Creek	24.2	33.1	20.8	12.3	-37%
US 59 Southwest WB	SH 288 to SH 6	18.2	28.8	<mark>18.8</mark>	10.0	-35%
US 59 Southwest EB	SH 6 to SH 288	18.2	<mark>35.1</mark>	<mark>17.4</mark>	17.8	<b>-51</b> %
Westpark Tollway WB	I-69/US 59 to Addicks-Clodine	10.5	19.8	<mark>8.8</mark>	11.0	<mark>-55%</mark>
AVERAGE SPEED in Mp	oh					
I-10 Katy WB	I-45 North to SH 6	17.8	28.8	<mark>65.4</mark>	36.7	<mark>127</mark> %
I-45 North NB	Allen Parkway to FM 1960	18.9	41.4	<mark>57.5</mark>	16.1	39%
SH 225 EB	I-610 to SH 146	12.8	63.6	<mark>67.7</mark>	4.1	<mark>6%</mark>
I-45 Gulf SB	Allen Parkway to Clear Creek	24.2	43.8	<mark>69.7</mark>	25.9	<b>59</b> %
US 59 Southwest WB	SH 288 to SH 6	18.2	38.0	<mark>58.2</mark>	20.3	<b>53</b> %
US 59 Southwest EB	SH 6 to SH 288	18.2	31.1	<mark>62.9</mark>	31.8	102%
Westpark Tollway WB	I-69/US 59 to Addicks-Clodine	10.5	31.8	<mark>71.3</mark>	39.5	125%

#### Speed, Travel Time Data

Houston TranStar uses various technologies to measure the average speed and travel time.



#### Houston Commute Trips, AM Averages: Week of 6/1/2020

		Distance	Week	[Mon-Fri] Be	eginnir	ng:
			6/3/2019	6/1/2020	Diff	% Change
TRAVEL TIMES in Minu	ites		0.0.20.1	00_0		/* C.I.M.I.gC
TOTAL TIMES III MING						
I-10 Katy EB	SH 6 to I-45 North	17.6	29.4	<mark>17.5</mark>	11.9	<del>-40%</del>
I-45 North SB	FM 1960 to Allen Parkway	18.9	33.7	<mark>19.7</mark>	14.0	<del>-42%</del>
SH 225 WB	SH 146 to I-610	12.8	14.9	<mark>11.8</mark>	3.1	<b>-21</b> %
I-45 Gulf NB	Clear Creek to Allen Parkway	24.2	<mark>35.0</mark>	<mark>23.4</mark>	11.6	-33%
US 59 Southwest EB	SH 6 to SH 288	18.2	<mark>32.4</mark>	<mark>17.6</mark>	14.8	<del>-46</del> %
US 59 Southwest WB	SH 288 to SH 6	18.2	19.9	<mark>19.7</mark>	0.2	<mark>-1%</mark>
				-		
Westpark Tollway EB	Addicks-Clodine to I-69/US 59	10.5	<mark>18.6</mark>	<mark>9.1</mark>	9.5	<mark>-51%</mark>
AVERAGE SPEED in Mp	sh					
AVERAGE SI EED III MP	,					
I-10 Katy EB	SH 6 to I-45 North	17.6	35.9	<mark>60.2</mark>	24.3	<mark>68%</mark>
I-45 North SB	FM 1960 to Allen Parkway	18.9	33.6	<mark>57.5</mark>	23.9	<mark>71%</mark>
SH 225 WB	SH 146 to I-610	12.8	<mark>51.5</mark>	<mark>65.3</mark>	13.8	<b>27</b> %
I-45 Gulf NB	Clear Creek to Allen Parkway	24.2	<mark>41.5</mark>	<mark>62.1</mark>	20.5	<mark>49%</mark>
US 59 Southwest EB	SH 6 to SH 288	18.2	33.7	<mark>61.9</mark>	28.2	<mark>84</mark> %
US 59 Southwest WB	SH 288 to SH 6	18.2	<del>54.7</del>	<mark>55.4</mark>	0.6	1%
				<u></u>		
Westpark Tollway EB	Addicks-Clodine to I-69/US 59	10.5	<mark>33.9</mark>	<mark>69.3</mark>	35.4	104%

#### Speed, Travel Time Data

Houston TranStar uses various technologies to measure the average speed and travel time.



#### Houston Commute Trips, PM Averages: Week of 6/1/2020

		Distance	Wee	k [Mon-Fri]	Beginn	ing:
			6/3/2019	6/1/2020	Diff	% Change
TRAVEL TIMES in Minu	ites					
I-10 Katy WB	I-45 North to SH 6	17.8	38.9	<mark>20.9</mark>	18.0	<del>-46%</del>
I-45 North NB	Allen Parkway to FM 1960	18.9	<mark>24.7</mark>	<mark>22.3</mark>	2.4	<del>-10%</del>
SH 225 EB	I-610 to SH 146	12.8	<mark>14.6</mark>	<mark>13.4</mark>	1.2	<mark>-8%</mark>
I-45 Gulf SB	Allen Parkway to Clear Creek	24.2	34.7	<mark>29.6</mark>	5.1	<mark>-15%</mark>
US 59 Southwest WB	SH 288 to SH 6	18.2	32.2	<mark>21.2</mark>	10.9	<del>-34</del> %
US 59 Southwest EB	SH 6 to SH 288	18.2	35.7	<mark>24.6</mark>	11.0	<del>-31</del> %
Westpark Tollway WB	I-69/US 59 to Addicks-Clodine	10.5	<mark>18.6</mark>	9.1	9.5	<mark>-51%</mark>
AVERAGE SPEED in Mp	oh .					
I-10 Katy WB	I-45 North to SH 6	17.8	27.5	<mark>51.0</mark>	23.6	86%
I-45 North NB	Allen Parkway to FM 1960	18.9	<mark>45.9</mark>	<mark>50.8</mark>	4.9	11%
SH 225 EB	I-610 to SH 146	12.8	<mark>52.6</mark>	<mark>57.5</mark>	4.8	<mark>9%</mark>
I-45 Gulf SB	Allen Parkway to Clear Creek	24.2	41.8	<mark>49.0</mark>	7.2	<b>17</b> %
US 59 Southwest WB	SH 288 to SH 6	18.2	34.0	<mark>51.5</mark>	17.5	<mark>52%</mark>
US 59 Southwest EB	SH 6 to SH 288	18.2	30.6	<mark>44.3</mark>	13.7	<mark>45%</mark>
Westpark Tollway WB	I-69/US 59 to Addicks-Clodine	10.5	<mark>33.9</mark>	<mark>69.0</mark>	35.1	<mark>104%</mark>

#### Speed, Travel Time Data

Houston TranStar uses various technologies to measure the average speed and travel time.









# Ш

# 2

- Water At least seven day supply (one gallon per person
- Food At least seven day supply of nonperishable/canned food (Change out stored water and food supplies every six
- First aid kit
- Flashlight with extra batteries
- Battery powered radio
- Medications and special items (pain relievers, diapers, etc.)
- Tools and supplies
- Sanitation (toilet paper, personal hygiene items, etc.)
- Change of clothes and bedding
- Important family documents (birth certificates, insurance/ bank account information, etc.)
- Food, water and medicine for
- Kennels or crates for pets



Harris County Judge Lina Hidalgo



6922 Katy Road Houston, Texas 77024 713-881-3100

#### www.readyharris.org

Follow HCOHSEM at:

- Ready Harris
- Ready Harris

Ready Harris App available at







#### **HURRICANES**

Hurricanes can cause catastrophic damage to coastlines and several hundred miles inland. Hurricanes and tropical storms also spawn tornadoes, greate storm surges along the coast, and cause power and utility outages.

#### When a hurricane warning is issued by the National Weather Service and the coastal area is threatened, you should:

- · Monitor your local TV and radio stations.
- · Fuel your vehicles and generators.
- · Check your disaster supply kit. · Cover windows with plywood.
- . Bring in all furniture, toys and any other objects that could become missiles.
- · Moor boats to a safe and secure place.
- Take pictures of property and contents for insurance purposes.
- · Evacuate immediately, if advised.

#### If you stay in your home during the hurricane and are not in a flood prone area:

- · Fill bathtubs and all available containers with water.
- · Turn off utilities, if requested.
- · Remain indoors in a closet, bathroom or hallway on the lower level of your house, away from windows.
- · Cover yourself and family members with a mattress or a dining room table to protect yourself from falling debris.



#### **STAY INFORMED**

If you live in a low-lying, flood-prone area, you may be mandated to leave, because heightened seas and tides can affect your

If you live in a mobile home in any evacuation zone, plan to evacuate anytime a hurricane threatens. Powerful winds are capable of destroying mobile homes.

If you are traveling with young children, elderly family members or people with functional access needs, you should leave early. Waiting for a general evacuation can put their health at risk and lengthen your travel time.

#### REGIONAL JOINT INFORMATION CENTER



Tune into your local media for up-to-date information.

Visit readyharris.org and sign up for local emergency alerts.

#### **EVACUATION MAP**



Brazoria, Chambers, Galveston, Harris, and Matagorda Hurricane Evacuation Zip-Zones Coastal, A. B. C

	ZP.Z	ONE CO.	ASTAL	
774144	774224	77485a	775S4s	77541
77650	77651	77554	77563	775771
77623		-		
	. 2	IP ZONE	A:	
770585	77510	775145	77518	77539
77563	77565	77568	77573	77500
77900	77591			
	2	P ZONE	8	
7.7058n	77059	77062	774140	77422
77466n	77507	77511	77514n	77515
77617	77520	77523	77531	775341
775481	775489	77560	37566	77571
77677n	77597	77568	77666	
	7	P ZONE	C	
77011	77012	77013	77015	77017
77023	77029	77034	77049	77061
77075	77067	77069	77430	77444
7.7480	77488	77502	77503	77504
77505	77506	77521	77530	77535
77536	77547	77562	77578	77881
77583	77584	77587		

#### Route Designation

- Evacuation Corridors Evacuation Connections











#### **EVACUATION ZONES**

Zip codes have been provided to help you determine what evacuation zone, if any, you live in.

Evacuation zones will be announced in time to evacuate. You should leave when your evacuation zone is announced.

Zip code evacuations allow the residents in the greatest danger, the opportunity to leave first.

#### **EVACUATION TIPS**

- If you evacuate, take your disaster supply kit.
- During hurricane season (June 1- November 30), keep at least half a tank of gas in your car
- Rethink your needs every year and update your kit as your household changes.
- To learn how you can be a part of an improved evacuation, please visit www.readyharris.org

#### HELPFUL NUMBERS

- Evacuation Assistance Registration
- Harris County
- County Judge Lina Hidalgo
- Harris County Office of Homeland Security & Emergency Management 713-881-3100

#### HELPFUL WEBSITES


- www.readyharris.org
- www.facebook.com/ReadyHarris
- www.twitter.com/ReadyHarris
- www.houstontranstar.org
- www.weather.gov/hgx
- www.ready.gov



- ► Emergency Management Partners, Weather Experts
  - ► HCOHSEM
  - Houston OEM
  - Harris County Flood Control District
  - ► NWS Houston
  - Houston-Galveston Area Council
  - Local Media
  - Space City Weather



- ► The ESSENTIALS: Get A Kit, Make A Plan, Stay Informed
- Know Your Risk
- Gathering Supplies
- What About Pets?
- Functional Access Needs
- Stay Informed



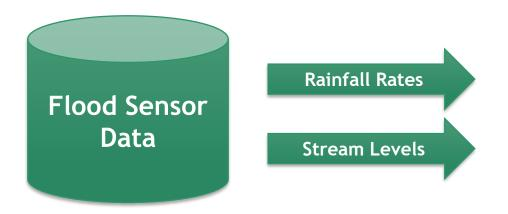


# Roadway Flood Warning System

Data from 283+ sensor locations overlaid on TranStar's real-time traffic map. Warns travelers to exercise caution and avoid travel in areas where conditions are likely to cause roadway flooding.

#### Thresholds:

- Rainfall rate greater than 1 inch in 15 minutes
- Stream level over top of bank



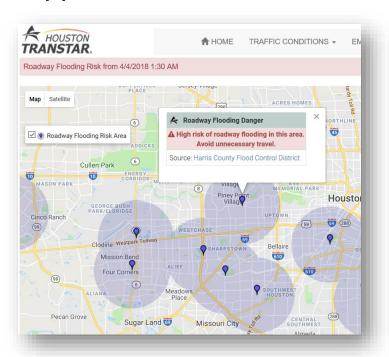
Houston TranStar Website

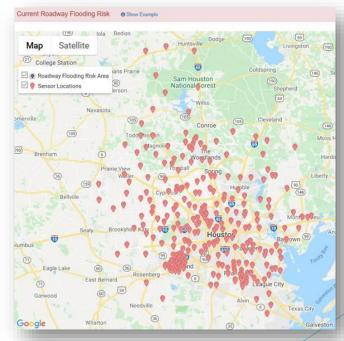
Houston
TranStar
Mobile App



# Roadway Flood Warning System

- Rainfall thresholds displayed for 90 minutes
- Stream level thresholds displayed as long as streams are over top of bank
- Information available on TranStar's website and mobile application, at no-cost to residents and travelers







### Social Media, Website URL







Facebook: @HoustonTranStar

**Twitter:** @HoustonTranStar

**LinkedIn:** @HoustonTranStar

**Instagram**: @Houston.TranStar







www.houstontranstar.org traffic.houstontranstar.org



Joshua Shideler
Public Information Officer

Joshua.Shideler@HoustonTranStar.ORG

713.881.3044



